





-----

di la



## TABLE OF CONTENTS

d'Antoine



3

FURNITURE 69 Tables97 Bar Tables 111 Coffee Tables 125 Side Tables

4

**BEACH & SPA** 

237 Sunbeds 245 Gazebo's

253 Umbrellas &

Holders

139 Consoles 153 Cabinets 167 Chairs 183 Bar Chairs 193 Stools & Poufs 201 Benches

203 Sofas 209 Lounge Sets

5 DÉCOR

263 Candles 273 Candle Holders 283 Lamps 299 Vases 317 Accessories 335 Art 343 Mirrors 351 Dividers 359 Pots & Baskets 369 X-Mas 375 Bathroom 387 Fire Pits 395 Planters

## 6 TEXTILES

409 Plaids & Pillows 415 Table Linen 425 Bathroom Linen

#### 7 **KITCHEN &** DINING

433 Glasses, Cups & Mugs 449 Jugs & Carafes 457 Plates, Bowls & Trays 479 Cutlery 493 Accessories

#### PURE FLAVORS

8

507 Food 546 Drinks





## "THE CIRCLE OF LIFE TURNS FOREVER."

it is real acco mon Wha prec desi of ti

#### THE SEMPRE PERCEPTION

Why look for perfection? We feel perfection does not fuel connection; it is neither warm nor welcoming. Purity and purpose are what bring real value. When wood washed ashore becomes a set of chairs accommodating a company of friends who share dinner and joyous moments, that's when material gets meaning.

What once was wreckage, has become a tool of togetherness, generating precious memories for years to come. Our interior concepts are not designed to chase perpetuity; on the contrary, we embrace the passing of time. You see, life never ends, it just transforms. There is always something next. It is a neverending process of transformation. What gives birth, lives and decays, will eventually die. That is the circle of life. Here at Sempre we find peace in the decay of materials. In that exact moment is where real beauty shines through.

## LET'S CREATE SOMETHING MAGICAL. TOGETHER!

Share your ideas with us, and we'll translate them into 3D and virtual reality visualizations that transform daring thoughts into powerful reality - happy homes, hotels, and restaurants where you leave 'the outside world' at the doorstep.

#### **CREATIVITY HAS NO BOUNDARY**

We manage projects worldwide, with creative teams everywhere from Western Europe to Southeast Asia. In our Sempre family, we encourage inventiveness and a free flow of ideas. Our customers are like family to us. We listen to your desires and live up to our promises simply because it's just the right thing to do.

## TIME TO JOIN FORCES!

#### YOU NAME IT, WE'LL MAKE IT!

We support your project from A to Z to deliver original lifestyle products & solutions for your hotel, restaurant, or private property projects. We listen to your needs and live up to our promises to exceed your customers' expectations.

Skilled, passionate artisans meticulously produce custom items in line with your specifications. Thanks to our creative teams worldwide, we can create, build, and deliver anything you can imagine.

INSPIRING COLLECTIONS TO CELEBRATE THE VALUE OF SIMPLICITY.

Cit Co

We offer a timeless collection of indoor and outdoor furniture and decoration for all, from robust tables in reclaimed teak or oak wood to handmade ceramics, artisanal pottery, and luxurious glass handblown by the masters.

The beauty of our products is found in their humbleness and simplicity. Our designs are never just about designing something new; they are created to give a feeling of serenity.

We offer our collections to unique retail stores around the world. Have you always dreamed of having a one-of-a-kind collection in your store? Or would you like to open an exclusive Official Sempre store? Anything is possible.

Want to join or family of amazing retail stores? Don't hesitate to have a chat with one of our sales reps. We can make your dreams come true!

#### EMBARK ON THIS EPIC STORY WITH US

ECO-FRIENDLY DESIGN IS JUST AN OPTION, WAY TO GO! BU

Per container we ship around the world, we plant 25 trees! Our project in Indonesia focuses on the Kalimantan region in Borneo, home to the Tanjung Puting National Park where we plant local species.

Together with local NGO's we engage communities on the Greek island of Myconos to remove trash and marine litter from beaches and preventing it from ending up in the oceans. The collected plastic waste will be given a "second life" by being converted into innovative new products, putting into practice our vision of the circle of life.

And finally, each spring local volunteers gather around the mountain ranges of the Alps to restore damaged trails due to rock damage and melting snow.

#### **1 PLANET, ALL TOGETHER**

The Sempre team is committed to being ecologically responsible and supports sustainable projects all over the planet. Discover some of our ongoing projects.

We are always looking for like-minded people to join our forces

## **READY, SET, GO!**

craft it!

SEMARA

A STOCK ITEMS

Our stock items have a lead time up to 6 weeks.

#### LEAD TIMES

At Sempre, even the sky isn't the limit. We have no limits. After all, why limit creative people? Do you have a crazy idea or a specific wish? We'll

Our lead times are highly dependent on the product, the complexity, the order date and the production location. Therefor, we decided to show you our workflow in detail. We store our best-selling products with longer lead times in our warehouse, so they can get to you faster. Please, check out our catalogue to discover which items we store. You can also use the Sempre webstore to view current opportunity items, discover unique pieces, and consult our current stock list.

We do keep individual stocks for retailers or hotels with products they are planning to purchase within a 12 month period.



handling.



# Shop the project!

Check out www.sempre.gallery for more!





Our first official Sempre Store is now open. Discover the magical experience created by our Sempre team in the heart of Hasselt. The mix of our products, the atmosphere & the daily fresh flowers, is like a match made in heaven. Discover our wide range of products in real life. Not only are you able to explore our products, but you can also take your favorite items immediately home with you!





More info & pictures from this project on www.sempre.gallery

#### Products used in the project

From concept idea to installation, we put together a magical experience that reflects our Sempre spirit. A first of its kind, but certainly not the last! The new flagship store is located in Hasselt and is open to everyone to come and take a look!



1. Champagne coupe, 795-CL, P. 439 2. Hanging vitrine stretched metal , 1V/T065065110-RR, P. 149 3. Cis punch bowl, 655-CL P. 311 4. Pinok, 674-CL, P. 437 5. Vertical lamp baobab, 230914 S/M/L, P. 287 6. Zion cup crackle, 800-CR, P. 445 7. Bill vase small, 510-GR, P. 305





After a day on the snowy slopes, indulge in warmth and atmosphere at this unique après-ski bar in the Schlossalm ski area in Bad Hofgastein, Austria. Feuerbar is a unique location that was completely designed by Sempre. The après-ski bar is part of the beautiful neighboring hotel Das Goldberg. Fire is the unifying force in this bar: from a giant barbecue where you fry your satays to built-in grills at your table.

The concept was developed together with Sempre from A to Z. From the logo to the custom-made grills. Every detail was thought over in order to provide a total experience. It was a great pleasure to work on this project with the Das Goldberg team.









More info & pictures from this project on www.sempre.gallery

#### 2 Projects | Shop The Look

#### Products used in the project

From concept to design we got carte blanche, which unlimited our creativity. Fire became the focal theme of this bar, and we created everything from the logo to the interior. This family has an inspiring mentality and is very professional. Their hands-on approach is uplifting and made us all paint together at some point to meet the opening deadline.

1. Vertical lamp baobab, 230914 S/M/L, P. 287 **2.** Dasar bar table , *FL470, P.***3.** Canbowla rectangular, *FL524 P.* 463 **4. Fire basket pyro round rustic rust,** *4FBPR040050-RR, P.*5. Dasar bar chair, *FL471*, *P.* 189 6. Sheep's pelt white, *4SHW90*, *P.* 223 7. Kai candle holder medium, *CGL142*, *P.*





1 Hotel South Beach's Club infuses a signature aesthetic of eclecticism and relaxation throughout the alfresco retreat with sustainable architecture and design at the core of the experience.

A truly one-of-a-kind experience in South Beach, offering a gathering place for day dreamers, gypsy setlers, and unconventional thinkers.







More info & pictures from this project on www.sempre.gallery

#### 2 Projects | Shop The Look

#### Products used in the project


We are proud to be a part of this project, providing all the pieces of the puzzle & working with some of the best designers Miami has to offer. Be sure to have a look, get a bite to eat, or just relax while having a drink!





Located within the acclaimed Laguna National Golf & Country Club grounds, you will find the 1300 square meters Greenhouse restaurant, as part of a luxurious hotel. This all-day dining restaurant takes you on a journey with its authentic, multi-ethnic cuisine served from five live cooking kitchens.

Sempre designed every curve, shape and form of the restaurant. Our natural organic layouts without any symmetry make you feel like being a part of something extraordinary.





More info & pictures from this project on www.sempre.gallery

#### 2 Projects | Shop The Look

### Products used in the project

Here you can escape from futuristic Singapore and catch your breath surrounded by natural materials and plants. Sempre took care of the complete project: from design to production and implementation.




Iron basket medium, 9/B-M, P. 405
 Bob plate soft curve, PP030-WH, P. 471
 Lumpur lamp no mud large, 21963NM, P. 289
 Cuneo fabric, P. 171



Bístrot L'Aubergine

Bistrot L'Aubergine is located in charming Eygalières at the foot of the Alps. Add to that a beautiful interior and exterior, and you're off for a nice dinner. Chef Alexandre conjures pure magic on every plate with an abundance of quality ingredients (many from Italy) cooked without fuss and frills. Simplicity and attention to taste are central to his dishes, which are Mediterranean-inspired. Highly recommended for anyone who likes to enjoy culinary delights in a unique setting.







More info & pictures from this project on www.sempre.gallery

#### 2 Projects | Shop The Look

#### Products used in the project

To leave our Sempre stamp on a great location like this was a rewarding opportunity. Because of our distinctive design for this restaurant, L'Aubergine breathes the Sempre vibe. Alexandre's kitchen is only enforcing the vibrancy of the place!

**Funky chair black**, 21943 **1. Lumpur lamp mud**, 21962, P. 289 **2. Venezia arm col. legs**, 21165CL, P. 177 **3. Roma chair**, 21061, P. 179 **4. Bar seater rustic**, *FL*009, P. 187 5. Horizontal lamp boabab medium, 220914M, P. 287 6. Cis large, 656-CL, P. 311






Moscow is a stressful place, and that's exactly why we opened our Sempre Restaurant at this location. It's not just any restaurant, it's an "Embassy of Freedom". When you step inside, the strict laws of Moscow no longer apply, and our free spirit prevails.

Sempre's cuisine has a pseudo-fusion (or should we say confusion) character based on a mono-product concept. Not based on cultures, regions, or religions but experiences, tastes and emotions.

The focus is on excellent techniques, seasonality, sustainability and on boundless creativity. Our food has attitude, personality and honesty and is humble without excess or ego. So come in, and leave the outside world at the door!



The interior has a calming effect, thanks to exclusively real plants and natural materials. Plastic and refined materials are forbidden, because Sempre believes in the beauty of nature. The space is filled with greenery, and large open windows connecting the inside and outside. The interior stimulates curiosity and transports you into an exciting mystical world without end. And yet it all feels cozy and lively at the same time.



7.

1.



More info & pictures from this project on www.sempre.gallery

#### 2 Projects | Shop The Look

#### Products used in the project

 Champange coupe clear, 795-CL, P. 439
 Iron basket medium, 9/B-M, P. 405 3. Canbowla round medium, FL528, P. 463 4. Zion bowl, PP013-WH, P. 4713 5. Champagne large, 332L-CL, P. 439 6. Lumpur lamp mud, 21963, P. 289 **7. Helena cup snow,** 761-CR, P. 443



Hôtel Font Mouvier

This charming four-star hotel, overlooking the Gulf of Saint Tropez, is a ticket to the sunkissed setting of Provence, complete with the wide variety of activities it has to offer. Regardless of your idea of the ideal vacation, you will always be sure to find peacefulness, sunshine, and glamour at this location!







7.



More info & pictures from this project on www.sempre.gallery

#### 2 Projects | Shop The Look

#### Products used in the project

The homely and family feeling prevails in this welcoming hotel with the magnificent panorama. Each room has its own unique decor and personal touch. The owners put a lot of love into their hotel! This warm and social approach results in a fresh home-made breakfast that we recommend to everyone. The presentation of this breakfast at the bar designed by Sempre undoubtedly adds to the experience.

> 1. Cuneo bar chair arm rattan, 21951, P. 187 **2. Baobab circle medium,** *210914M, P. 287* **3. Zion mojito clear,** 298-CL, P. 445 4. Sofa bench large, AJ906, P. 205
> 5. Renato large, 681-CL, P. 437
> 6. Roma chair, 21061, P. 179
> 7. Fruit bowl low, FL679, P. 467





Ronda beach bar is located at Elli beach in the center of Rhodes town. The beach is marvelous as you can enjoy your summer vacations and enjoy your baths under the sun's rays while gazing at the Aegean Sea, yachts and ships. Start your day at the beach with a delightful breakfast or treat yourself to some fresh fish and seafood throughout the day.

As the sun dives into the sea, the music beats stronger and calls you to move to the rhythm. This piece of paradise is a must-go when you visit the picturesque Rhodes in Greece.







7.



More info & pictures from this project on www.sempre.gallery

#### 2 Projects | Shop The Look

#### Products used in the project


Ronda is collaborating with the best chefs for the creation of its menu and features a wide variety of fresh fish and seafood. Boasting a convenient location on Elli Beach, The beach bar is the favourite hangout of locals and visitors for relaxation. On its comfortable loungers, you will enjoy iced coffees as well as unique cocktails with local liqueurs and Greek spirits.

1. Tuk, CGL125, P. 325 2. Romelu riverstone, CGRPR016015, P. 405 Komelu Hverstone, CGRPR016015, P. 405
 Cupboard basket set/3, 40286-3, P. 363
 Baobab cirle medium, 210914M, P. 287
 Wooden fish medium, FL495, P. 325
 Baobab vertical, 230914 S/M/L, P. 287
 Bill vase small grey, 510-GR P. 305



## SANTOKU

With Santoku, contemporary, and sophisticated Japanese dining arrives in West Africa. The 400m2 restaurant offers the delights of world-class Asian fusion cuisine in an environment crafted by international talent. Sit back, relax and enjoy all the restaurant has to offer!





1.





More info & pictures from this project on www.sempre.gallery

#### 2 Projects | Shop The Look

#### Products used in the project

The name 'Santoku' means innovation and experimentation, concepts that the chefs have explored, resulting in a menu that combines traditional Japanese culinary customs with contemporary cuisine. Sempre designed and manufactured the terrace with seats and bar furniture.



1. Square umbrella 180 x 180, 22636, P. 257 2. Tash double, 9TASD180080065-BA, P. 227 3. Romelu rattan, 21959, P. 403 **Stool suzy bare**, *9SZ-BA*, *P.* 197 **4. Dasar Bar table**, *FL470*, *P.* 107 5. Eddy cracked square, *PG004-GRCR*, *P.* 305 6. Foot umbrella riverstone, *CGFU50*, *P.* 259



## la bastide d'Antoine

A genuine Provençal country house, bathed in light... The magnificent, charming Bastide d'Antoine at the entrance to Saint Tropez assures you of a restful, "away from it all" break. The pool, overlooking the bay, gives a sensation of relaxation, possibilities, and escape; the Provençal garden a feeling of calmness.









More info & pictures from this project on www.sempre.gallery

#### 2 Projects | Shop The Look

#### Products used in the project

At this location, you are in the very heart of the world's most prestigious peninsula, a unique environment where the words relaxation and pleasure take on their full meaning. Time to take a break from your stressful daily routine and enjoy the good things in life.







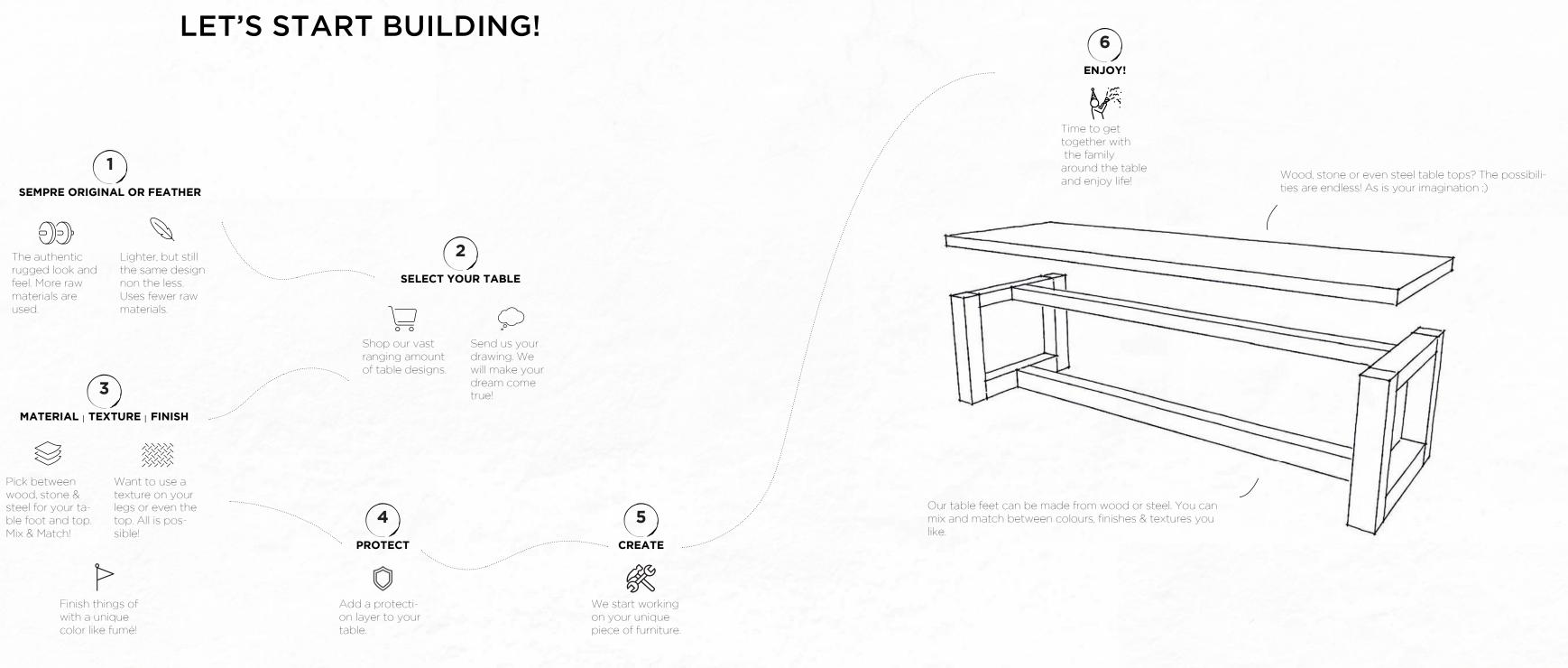



## YOUR CUSTOM TABLE!

And model can be transformed into a bar table, coffee table, side table, or console table. We offer a matrix of possibilities with endless combinations with our new textures to make each handcrafted piece of furniture unique and customizable to your individual needs. Do you have an idea or see something you like? Share it with us, and we'll make it for you! The sky is the limit.

In our latest collection, we introduce a new alternative: the Feather Thickness. Our Sempre Original option is known for its authentic rugged look and feel, while our Feather Thickness collection is a lighter and more refined equivalent. The Feather Thickness option is made with fewer raw materials, making it a lower-cost alternative to our authentic Sempre Original tables.

On the next page you will find the step-by-step guide to creating your custom table. Let's start building!













Nina rectangular

Noah rectangular

Old santos rectangular

Sarah rectangular



Shuki oval



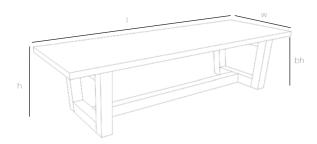
Shuki square



Vincent rectangular



Vincent round



l x w x h x bh (cm) length x width x height x base height



#### Abraham rectangular

Sempre Original / Feather in/out

Recommended dimensions w300 x d100 x h75 x bh67 w350 x d120 x h75 x bh67





**Afonso rectangular** Sempre Original / Feather

in/out

Recommended dimensions w260 x d85 x h75 x bh70 w300 x d90 x h75 x bh70

Available wood types





### 3 Furniture | Tables

#### Abraham square

Sempre Original / Feather in/out

Recommended dimensions w100 x d100 x h75 x bh71





Abraham round

Sempre Original / Feather in/out

Recommended dimensions ø90 x h75 x bh71







#### Afonso round

Sempre Original / Feather in/out

Recommended dimensions ø70 x h75 x bh71 ø90 x h75 x bh71 ø130 x h75 x bh70



#### Andreas rectangular

Sempre Original / Feather in/out

Recommended dimensions w250 x d100 x h75 x bh70 w300 x d110 x h75 x bh70









#### **Barolo oval** Sempre Original / Feather in/out

Recommended dimensions w200 x d100 x h75 x bh71





**Berre rectangular** Sempre Original / Feather

Recommended dimensions w280 x d85 x h78 x bh70 w320 x d90 x h78 x bh70 w400 x d100 x h78 x bh70





### 3 Furniture | Tables

#### Barolo wine

Sempre Original / Feather in/out

Recommended dimensions w120 x d80 x h75 x bh71

Available wood types



**Berre rectangular rustic** Sempre Original / Feather

Sempre Original / Feather in/out

Recommended dimensions w330 x d75 x h76 x bh66

Available wood types







Columbus round

Sempre Original / Feather in/out

Recommended dimensions ø90 x h76 x bh70

Available wood types



**Diana rectangular** Sempre Original / Feather in/out

Recommended dimensions w250 x d80 x h75 x bh70









#### Dinklé rectangular

Sempre Original / Feather in/out

Recommended dimensions w70 x d70 x h75 x bh71 w180 x d70 x h75 x bh71





Elias rectangular Sempre Original / Feather in/out

Recommended dimensions w260 x d85 x h75 x bh70 w280 x d100 x h75 x bh70 w320 x d110 x h75 x bh70





### 3 Furniture | Tables

#### Dinklé round

Sempre Original / Feather in/out

Recommended dimensions ø130 x h75 x bh71

Available wood types



Fred rectangular

in/out

Sempre Original / Feather

Recommended dimensions

w260 x d100 x h75 x bh70

w300 x d100 x h75 x bh69

w340 x d110 x h75 x bh69

Available wood types

-AOK -NT -TO -BA

0 0 0 0

Dodo rectangular

Sempre Original / Feather in/out

Recommended dimensions w400 x d90 x h75 cm x bh70







**Fred oval** Sempre Original / Feather in/out

Recommended dimensions w160 x d60 x h75 x bh70 w300 x d120 x h75 x bh69 -NT OUT w380 x d120 x h75 x bh69

Available wood types -AOK -NT -TO -BA 3 3 3 3 3







#### Fredje rectangular

Sempre Original / Feather in/out

Recommended dimensions w300 x d85 x h75 x bh70





**Gunter round 3-leg** Sempre Original / Feather in/out

Recommended dimensions Ø90 x h75 x bh71 -NT OUT
 Ø130 x h75 x bh70 -NT OUT
 Ø180 x h75 x bh70

Available wood types						
-	-	1 M	and the second s			
-AOK	-NT	-TO	-BA			
8	3	3	3			



### 3 Furniture | Tables

#### Isabelle rectangular

Sempre Original / Feather in/out

Recommended dimensions ▲ w280 x d80 x h75 x bh70 -NT OUT





Sempre Original / Feather in/out

Recommended dimensions w240 x d80 x h75 x bh70 -NT OUT w250 x d100 x h75 x bh70
 w300 x d90 x h75 x bh70 -NT OUT w300 x d110 x h75 x bh70

Available wood types







**Gunter round 4-leg** Sempre Original / Feather

in/out

Recommended dimensions ø130 x h75 x bh70 ▲ ø160 x h75 x bh70 -NT OUT ø180 x h75 x bh70

Available wood types




Jacob rectangular

Sempre Original / Feather in/out

Recommended dimensions w240 x d80 x h75 x bh70 w280 x d80 x h75 x bh70







### 3 Furniture | Tables

#### **Jonas rectangular** Sempre Original / Feather

Sempre Original / Feather in/out

Recommended dimensions w280 x d100 x h75 x bh70 w320 x d100 x h75 x bh70

Available wood types



**Jonas round** Sempre Original / Feather in/out

Recommended dimensions ø130 x h75 x bh70 ø160 x h75 x bh70







**Kyle rectangular** Sempre Original / Feather in/out

Recommended dimensions w120 x d70 x h75 x bh71 w140 x d80 x h75 x bh71

Available wood types



**Kyle round** Sempre Original / Feather in/out

Recommended dimensions ø70 x h75 x bh71 ø76 x h75 x bh71 ø90 x h75 x bh71 ø101 x h75 x bh71 ø130 x h75 x bh71

Available wood types





Available in any size, material and finish, top and foot can be produced in different materials.



**Kyle square** Sempre Original / Feather in/out

Recommended dimensions W70 x d70 x h75 x bh71 -NT OUT w80 x d80 x h75 x bh71 w90 x d90 x h75 x bh71 w120 x d120 x h75 x bh71 w150 x d150 x h75 x bh70





**Liesje round** Sempre Original / Feather in/out

Recommended dimensions Ø 130 x h75 x bh70 -NT OUT Ø 150 x h75 x bh70 -NT OUT



### 3 Furniture | Tables

#### Kyle square extension

Sempre Original / Feather in/out

Recommended dimensions w75 x d40 x h75 x bh74





Liesje rectangular

Sempre Original / Feather in/out

Recommended dimensions w220 x d85 x h75 x bh70 w280 x d85 x h75 x bh70 w360 x d85 x h75 x bh70







Nina rectangular

Sempre Original / Feather in/out

Recommended dimensions w280 x d100 x h78 x bh70 w300 x d120 x h78 x bh70 w380 x d120 x h78 x bh68 w400 x d110 x h78 x bh68

Available wood types

-AOK -NT -TO -BA

**Noah rectangular** Sempre Original / Feather

Recommended dimensions w300 x d85 x h75 x bh70

Available wood types


in/out











#### Old Santos rectangular

Sempre Original / Feather in/out

Recommended dimensions w260 x d85 x h85 x bh82





Santi rectangular Sempre Original / Feather in/out

Recommended dimensions w290 x d90 x h78 x bh70 w340 x d90 x h78 x bh70 w560 x d90 x h78 x bh70





### 3 Furniture | Tables

#### Petrus round

Sempre Original / Feather in/out

Recommended dimensions ø130 x h75 x bh70 ø160 x h75 x bh70





Sanne round Sempre Original / Feather in/out

Recommended dimensions ø130 x h75 x bh70 ø160 x h75 x bh70







Sarah rectangular Sempre Original / Feather

in/out

Recommended dimensions w280 x d100 x h75 x bh70 w320 x d100 x h75 x bh70



0 0 0 0

Sempre Original / Feather in/out

Recommended dimensions w290 x d97 x h75 x bh70

Available wood types









Available in any size, material and finish, top and foot can be produced in different materials.



**Shuki square** Sempre Original / Feather in/out

Recommended dimensions w160 x d160 x h75 x bh70





**Squoval rectangular** Sempre Original / Feather

in/out

Recommended dimensions w300 x d85 x h75 x bh70

Available wood types						
-						
-AOK	-NT	-TO	-BA			
8	3	3	3			



### 3 Furniture | Tables

#### Shuki round

Sempre Original / Feather in/out

Recommended dimensions ø160 x h75 x bh70





Sofie rectangular

Sempre Original / Feather in/out

Recommended dimensions w220 x d90 x h75 x bh70 w280 x d90 x h75 x bh70 w320 x d100 x h75 x bh70







Squoval oval

Sempre Original / Feather in/out

Recommended dimensions w225 x d90 x h75 x bh70

Available wood types



#### Vincent rectangular


Sempre Original / Feather in/out

Recommended dimensions w90 x d90 x h75 x bh71 w140 x d90 x h75 x bh70









Vincent round Sempre Original / Feather in/out

Recommended dimensions ø90 x h75 x bh71 ø110 x h75 x bh70 ø130 x h75 x bh70





Zero rectangular Sempre Original / Feather in/out

Recommended dimensions w500 x d75 x h78 x bh70

Available wood types -AOK -NT -TO -BA 0 0 0 0



### 3 Furniture | Tables

#### Zeno rectangular

Sempre Original / Feather in/out

Recommended dimensions w300 x d110 x h78 x bh70 w450 x d110 x h78 x bh70



Zeno oval

Sempre Original / Feather in/out

Recommended dimensions w330 x d110 x h78 x bh70









### YOUR MODEL

### CHOOSE YOUR SIZE

### CHOOSE YOUR MATERIAL

CHOOSE Y









Andreas rectangular bar Berre rectangular bar





Liesje round bar



Zeno oval bar











Elias round bar

Fred oval bar

Fred rectangular bar



Fred square bar



Fredje rectangular bar Gunter rectangular bar Gunter round bar 3-leg Gunter round bar 4-leg Jonas rectangular bar



Kyle round bar



Nina rectangular bar



Petrus round bar



Sarah rectangular bar Squoval rectangular bar



Vincent square bar



Blokkie bar table



Dasar bar table




Bar table root



Hans bar table



Bar table branch



#### Andreas rectangular bar

in/out

Recommended dimensions w250 x d100 x h110 x bh105





#### Fred oval bar

in/out

Recommended dimensions w200 x d70 x h110 x bh105

Available wood types





### **3** Furniture | Bar tables

#### Berre rectangular bar

in/out

Recommended dimensions w285 x d85 x h110 x bh103

Available wood types





in/out

Recommended dimensions ø120 x h110 x bh105







in/out

Recommended dimensions w180 x d70 x h110 x bh100

Available wood types





#### Fred square bar

in/out

Recommended dimensions w85 x d85 x h110 x bh100









#### Fredje rectangular bar

in/out

Recommended dimensions w300 x d85 x h110 x bh105





#### Gunter round bar 4-leg

in/out

Recommended dimensions ø120 x h110 x bh105

Available wood types





### **3** Furniture | Bar tables

#### Gunter rectangular bar

in/out

Recommended dimensions w240 x d80 x h110 x bh103





#### Gunter round bar 3-leg

in/out

Recommended dimensions ø120 x h110 x bh105







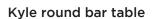
in/out

Recommended dimensions w280 x d100 x h110 x bh105

Available wood types







in/out

Recommended dimensions ø70 x h90 x bh85 ø70 x h110 x bh105







#### Liesje round bar

in/out

Recommended dimensions & ø100 x h110 x bh105 -NT OUT





#### Sarah rectangular bar

in/out

Recommended dimensions w280 x d90 x h110 x bh105

Available wood types -AOK -NT -TO -BA 0 0 0 0




### 3 Furniture | Bar tables

#### Nina rectangular bar

in/out

Recommended dimensions w280 x d90 x h110 x bh105





#### Petrus round bar

in/out

Recommended dimensions ø120 x h110 x bh105







#### Squoval rectangular bar

in/out

Recommended dimensions w300 x d85 x h110 x bh105

Available wood types





#### Vincent square bar

in/out

Recommended dimensions w90 x d90 x h110 x bh105







#### Zeno oval bar

in/out

Recommended dimensions w330 x d110 x h110 x bh102





A Bar table root 9BTR

> out - w120 x d120 x h110 teak root

size/shape will vary



### **3** Furniture | Bar tables

#### Blokkie bar table

out - ø90 x h100 teak root

*FL519* - w50 x d30 x h110 ▲ FL518 - w70 x d50 x h110

size/shape will vary

#### a Dasar bar table FL470

out - ø90 x h100 teak root

size/shape will vary



### Ans bar table

out - ø70 x h105 teak branches

Combine Hans with additional pieces to make it unique!

Additional / 57080002WH-B - top bluestone w hole 21950 - parasol ø120 57020020027-BA - parasol holder 9SU - stick umbrella

#### Bar table branch

semi-outdoor teak branches

🔕 *FL067* - ø70 x h110 FL067L - ø70 x h90












## Furniture Coffee Tables





Abraham coffee table



Shuki oval coffee table

coffee table



Coffee table rustic on wheels







Modular coffee table





Square coffee table











Berre coffee table

Columbus coffee table

Fred coffee table

Noah coffee table

Robusta coffee table







Zeno coffee table

Coffee table rustic



Coffee table rustic



Coffee table rustic on wheels



Coffee table rustic on wheels



Blokkie coffee table



Coffee table small



Mendoza coffee table



Abaca coffee table



Liesje coffee table



Small stool



Ring coffee table round



Ring coffee table rectangular





Tach coffee table



Trump trunk



#### Abraham coffee table

in/out

Recommended dimensions w200 x d100 x h35





#### Fred coffee table

in/out

Recommended dimensions w200 x d70 x h35

Availa	able v	vood	types
-	-		Contra State
-AOK	-NT	-TO	-BA
B	3	3	8



### **3** Furniture | Coffee Tables

#### Berre coffee table

in/out

Recommended dimensions w140 x d70 x h35



#### Columbus coffee table

in/out

Recommended dimensions w76 x d76 x h45







#### Noah coffee table

in/out

Recommended dimensions w200 x d70 x h35

Available wood types



#### Robusta coffee table

in/out

Recommended dimensions w90 x d90 x h35











#### Shuki oval coffee table

in/out

Recommended dimensions w180 x d80 x h35





Coffee table rustic 9CTR090090

in - w90 x d90 x h35 teak rustic

Also available in bare



### 3 Furniture | Coffee Tables

#### Squoval rectangular coffee table

in/out

Recommended dimensions w200 x d70 x h35



#### Zeno coffee table

in/out

Recommended dimensions w140 x d90 x h35







#### Coffee table rustic 9CTR120040

in - w120 x d40 x h35 teak rustic

### Coffee table rustic 9CTR200100

in - w200 x d100 x h35 teak rustic







Coffee table rustic on wheels 9CTRW080080

in - w80 x d80 x h35 teak rustic



#### Blokkie coffee table

out teak root

*FL506* - w50 x d35 x h40
 *FL546* - w70 x d50 x h40



### **3** Furniture | Coffee Tables

#### Coffee table rustic on wheels 9CTRW100040

in - w100 x d40 x h35 teak rustic Coffee table rustic on wheels
 9CTRW220100

in - w220 x d100 x h35 teak rustic





Coffee table small

out - w90 x d71 x h35 teak root

size/shape will vary

#### Mendoza coffee table

out teak railway

9MENCT120120035 - w120 x d120 x h35
 9MENCT120035035 - w120 x d35 x h35
 9MENCT180085035 - w180 x d85 x h35
 9MENCT200090035 - w200 x d90 x h35
 9MENCT260080035 - w260 x d80 x h35







#### Modular coffee table

- in bare
- 9CTMOD050025025-BA w50 x d25 x h25
   9CTMOD075025025-BA w75 x d25 x h25

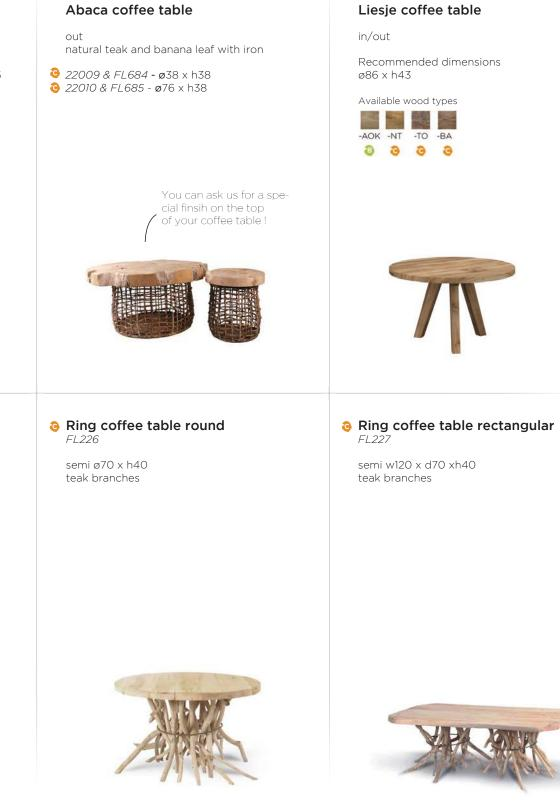


Small stool FL543

> out - ø40 x h20 teak root



### **3** Furniture | Coffee Tables





#### Barack coffee table

- out teak root
- *RA002* w100 x d100 x h50
   *RA003* w75 x d75 x h50
   *RA004* w50 x d50 x h50
- Size & shape may vary



Trump trunk

out - w40 x d50 x h40 teak root

Size & shape may vary



### **3** Furniture | Coffee Tables



NEW

NEW



out - w80 x d80 x h40

Additional 57060060002-B - top bluestone

Available wood types



**Tach coffee table** 9TACT070070021


out - w70 x d70 x h21 bare







# Furniture Side Tables





Afonso round side table

Dinklé rectangular side table





Santi square side table Squoval square side table





Carved round stool

Polpo





Zappy











Dinklé round side table Fred square side table Nina square side table Sanne round side table



Fina side table



Branch table



Blok chair



Blokkie



Flint side table



Hans table



Judas



Liesje side table



New York side table



Plate on 4 feet



Round pouffe



Rustic table small



Rustic table large



Tree table



#### Afonso round side table

in/out

Recommended dimensions ø60 x h60





#### Fred square side table

in/out

Recommended dimensions w50 x d50 x h60

Available wood types





### 3 Furniture | Side Tables

#### Dinklé rectangular side table

in/out

Recommended dimensions w55 x d40 x h60



#### Dinklé round side table

in/out

Recommended dimensions ø50 x h60







#### Nina square side table

in/out

Recommended dimensions w50 x d50 x h60

Available wood types



#### Sanne round side table

in/out

Recommended dimensions ø50 x h60







#### Santi square side table

in/out

Recommended dimensions w60 x d60 x h60





#### Branch table

semi teak branches

A FL004-S - ø40 x h35
 A FL004-M - ø35 x h45
 FL004-L - ø50 x h47

size/shape will vary



### 3 Furniture | Side Tables

#### Squoval square side table

in/out

Recommended dimensions w50 x d50 x h60





#### Fina side table

in/out

Recommended dimensions ø40 x h43

Available wood types





### Blok chair

out - w31 x d31 x h43 teak root

size/shape will vary



#### Blokkie

out teak root

A FL506 - w50 x d35 x h40
 A FL546 - w70 x d50 x h40
 A FL519 - w50 x d30 x h110
 A FL518 - w70 x d50 x h110

size/shape will vary





Carved round stool FL675

> out - ø35 x h45 natural teak



#### Judas side table

in/out

Recommended dimensions ø50 x h60 ø90 x h75





### 3 Furniture | Side Tables

#### Flint side table

semi bare base & riverstone top

- 🧿 9FLF045045038-BA + CGL164 9FLF04304304308-BA + CGL104 w45 x d45 x h43
   9FLF060060038-BA + CGL165 w60 x d60 x h43
   9FLF068068038-BA + CGL168

- w68 x d68 x h43

#### Anstable

FL106

out - ø70 x h78 teak branches

Additional

- <sup>3</sup> 57080002-B ø80 x h2 top bluestone
- GCGL08002 ø80 x h2 top lavastone



#### Liesje side table

in/out

Recommended dimensions ø30 x h46 ø35.5 x h53

Available wood types





#### New York side table

in/out

Recommended dimensions ø38 x h51







#### Polpo

out teak root

*FL513* - w35 x d30 x h45 *FL514* - w35 x d30 x h70

size/shape will vary



A Rustic table small FL072

> semi - ø70 x h75 teak branches

Additional 5T080002-B - ø80 x h2 - top bluestone



### 3 Furniture | Side Tables

#### Plate on 4 feet

out teak root

🧿 *FL438S -* ø50 x h23 🧿 *FL43*8- ø60 x h23

### Round pouffe FL430

semi - ø35 x h45 teak root

size/shape will vary





#### A Rustic table large 9RTL

out - ø80 x h75 teak branches

Additional <sup>3</sup> 57090003-B - ø90 x h3 - top bluestone

#### Tree table

out teak root

🔕 *FL424* - ø30 x h35 A FL434 - ø60 x h72 A FL439 - ø80 x h72

size/shape will vary







#### Zappy

out teak root

A FL504 - ø60 x h75
 A FL687 - ø60 x h40
 FL688 - ø60 x h15

size/shape will vary

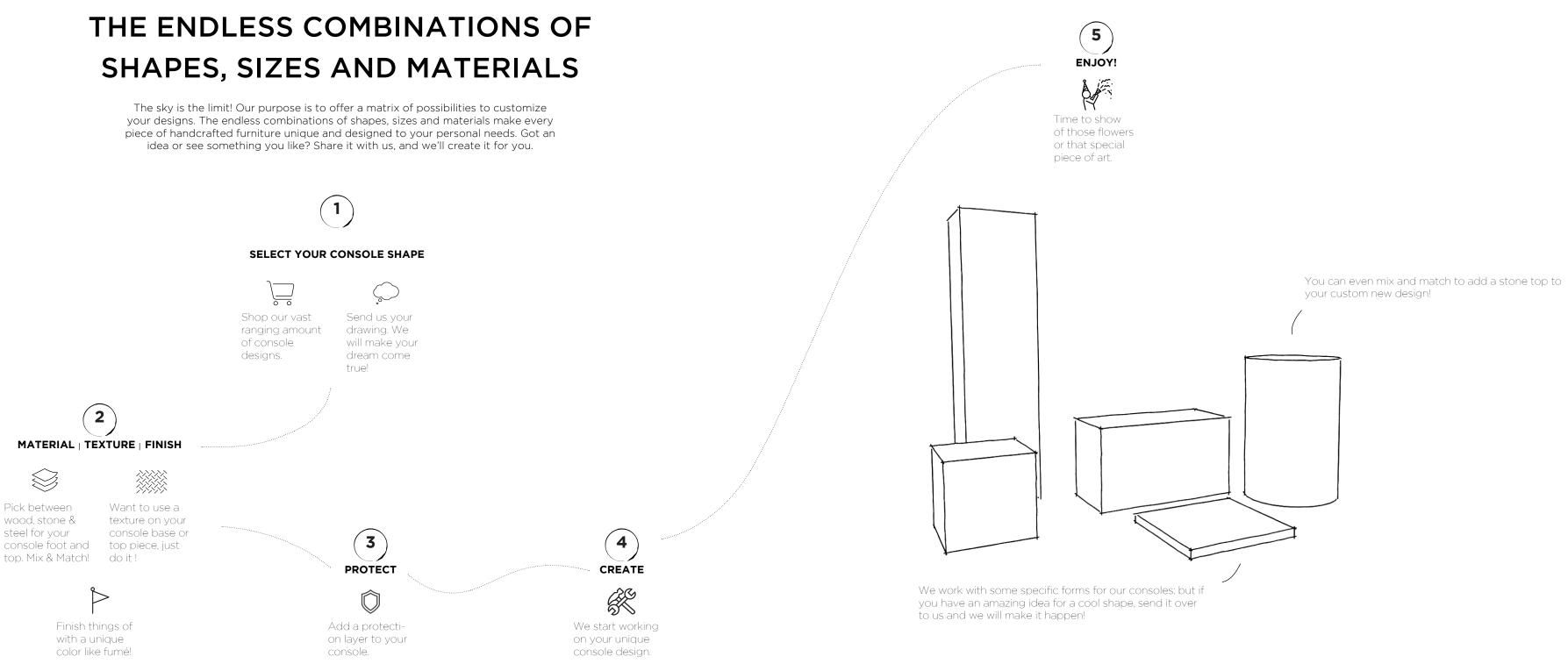



### 3 Furniture | Side Tables



# SHAPES, SIZES AND MATERIALS

your designs. The endless combinations of shapes, sizes and materials make every idea or see something you like? Share it with us, and we'll create it for you.







Berre rectangular console



Liesje rectangular console





Dimi square console





Bluestone rectangular console



Bonsai rectangular console



Noah rectangular console



Branch table



Bluestone croute console



Elias rectangular console



Gunter rectangular console



Kyle rectangular console



Kyle extension console



Robusta rectangular console



Hanging vitrine stretched metal



Shuki half console



Console rectangular aged oak



Zeno rectangular console



Dimi rectangular console



Console square aged oak



Square bluestone console



Santiago tall rectangular console



Santiago square console



Santiago rustic Square console



Jimmy console





### Berre rectangular console

in/out

Recommended dimensions w200 x d50 x h90 x bh85





### Gunter rectangular console

in/out

Recommended dimensions w200 x d70 x h90 x bh85



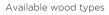


## **3** Furniture | Consoles

### Bonsai rectangular console

in/out

Recommended dimensions w250 x d60 x h75





### Elias rectangular console

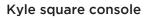
in/out

Recommended dimensions w100 x d60 x h90 x bh85

Available wood types

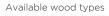






in/out

Recommended dimensions w75 x d75 x h78 x bh74







### Kyle Square extension console

in/out

Extension piece w75 x d40 x h78 x bh74









### Liesje rectangular console

in/out

Recommended dimensions w200 x d50 x h90 x bh85






### Shuki half console

in/out - w136 x d50 x h86

Additional 571550600040H-B ð top bluestone - w155 x d60 x h6

Available wood types





## 3 Furniture | Consoles

### Noah rectangular console

in/out - w300 x d50 x h80

Available wood types



### Robusta rectangular console

in/out

Recommended dimensions w200 x d50 x h90 x bh79







### Zeno rectangular console

in/out

Recommended dimensions w200 x d50 x h90 x bh82






### Dimi rectangular console

in/out - w220 x d40 x h75







### Dimi square console

in/out - w80 x d80 x h60

- Additional
- CGRSA045036015 w45 x d36 x h15 sink riverstone Axel small
   CGRSA071051025 w71 x d51 x h25 sink riverstone Axel large

Available wood types





## Console rectangular aged oak

4C030070090-AO

in - w30 x d70 x h90 aged oak

Additional

3 57030070002-B - w30 x d70 x h2 - top bluestone



## **3** Furniture | Consoles

Hanging vitrine stretched metal 1VIT065065110-RR

in - w65 x d65 x h110 rustic rust with stretched metal





### Console square aged oak

4C040040050-AO

Branch table

teak branches

*FL004-S* - ø40 x h35
 *FL004-M* - ø35 x h45
 *FL004-L* - ø50 x h47

semi

in - w40 x d40 x h50 aged oak

Recommended dimensions *4C040040090-AO* - w40 x d40 x h90




## Console bluestone square 5C030030060-B

in/out - w30 x d30 x h60 bluestone

Recommended dimensions 5C040040060-B - w40 x d40 x h60 5C030030090-B - w30 x d30 x h90 5C030030110-B - w30 x d30 x h110





## Console bluestone rectangular 5C050050030-BA

in/out - w30 x d70 x h90 bluestone



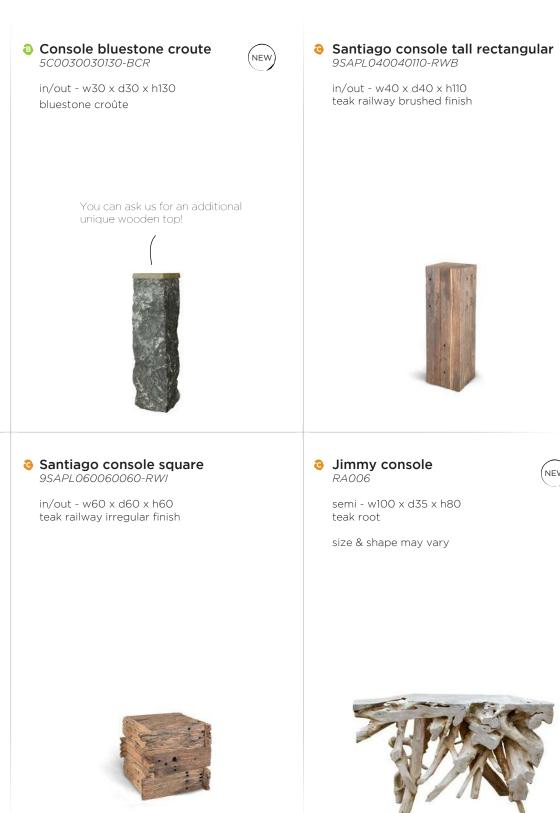
Santiago console square 9SAPL060060060-RWB

in/out - w60 x d60 x h60 teak railway brushed finish



## 3 Furniture | Consoles





NEW



**Furniture Cabinets** 







Jos reclaimed teak



Alexos tiré



Rosa glass



Santoku



Twist



Jos teak original



Jos bare



Jos teak chainsaw cut 🛛 Jos teak chainsaw cut 🚽 Jos teak chainsaw cut





Alexos cadré



Alexos chainsaw cut fumé



Alexos chainsaw patorne fumé



Alexos sculpted



Alexos 8 door



Rosa carving





Rosa 4 door carving



T-bone



T-bone rack



Primitif



Wim



Johannes



Wibo




Lucas



Brasil



∽ For more new Cabinets check store.sempre.life ‼



## Os original 9CJ-TO

in - w80 x d50 x h210 teak original





👌 Jos 9JOC090050210-CSC

> in - w90 x d50 x h210 teak chainsaw cut

Available wood types





## 3 Furniture | Cabinets

### Jos reclaimed teak 9CJ-NT

in - w80 x d50 x h210 reclaimed teak

Available wood types





## **O Jos** 9JOC100040210-CSC

in - w100 x d40 x h210 teak chainsaw cut

Available wood types





## Output State St

in - w80 x d50 x h210 bare





**O Jos** 9JOC210040093-CSC

in - w210 x d40 x h93 teak chainsaw cut







### Alexos 4AXC090060210-AOT

in - w186 x d60 x h100 oak tiré





Alexos 4AXCC100050210-AOPATF

in - w90 x d60 x h210 oak patroné fumé

Available wood types





## **3** Furniture | Cabinets

### Alexos

4AXC090060210-AOC

in - w186 x d60 x h100 oak cadré



0 0 0



### Alexos 4AXC186060100-AOSCU

in - w210 x d40 x h93 oak sculpted

also available with bluestone, lavastone or carrara top -> see our stone selection!

Available wood types





### Alexos

4AXCC100050210-AOCSCF

in - w90 x d60 x h210 oak chainsawcut fumé





Alexos 8 door 4AXC210040210-AOSCU

in - w210 x d40 x h210 oak sculpted







### Rosa glass 9CR1DG

in - w60 x d50 x h220 natural teak

Other available size *9CR4DG* - w240 x d50 x h160





T-bone 1TBC140035190-RR

> in - w140 x d35 x h190 rustic rust

with linen upholstery and oak shelves



## 3 Furniture | Cabinets

# Rosa carving 9CR1DC in - w60 x d50 x h220 natural teak Other available size *9CR4DC* - w240 x d50 x h160 Available wood types -AOK -NT -TO -BA 0 0 0 T-bone rack 1TBCR7025150-RR in - w70 x d25 x h150 rustic rust Other available size <sup>1</sup> *TBR130030240-RR* - w130 x d03 x h240 available with or without back in stretched metal

## Rosa 4 door carving 9CR4DC

in - w240 x d50 x h160 natural teak

Additional 4VITCR4DSM-RR - Iron frame foot rustic rust



You can elevate your cabinets with a custom made iron foot!




😔 Primitif 9CP193-NT

> in - w200 x d50 x h193 natural teak

📀 Other available size *9CP248-NT* - w200 x d50 x h248

📀 Additional 9BP - box primitif





## 3 Furniture | Cabinets



in - w186 x d60 x h100 bare

Available wood types





## **Objection Objective Objec**

in - w110 x d45 x h200 bare

Available wood types





**Brasil cabinet fumé** 9BRC-PATF

in - w186 x d60 x h100 teak carving fumé

also available with bluestone, lavastone or carrara top -> see our stone selection!









# Twist 9CTW150035150-TO in - w150 x d35 x h150 teak original Available wood types AOK -NT -TO -BA O O O O



## 3 Furniture | Cabinets





Cuneo



Cuneo



Cuneo arm



Café low



Café high





Deks low kubu





Roma open weaving



Deks low rope





Detroit

Louisa lounge

PU

Gazoo





Jules dining with armrests

Louis



Louisa

Deks low fabric



Maria dining

with armrests





Memphis





Napoli

Napoli fabric

Patje



Venezia







Octavia 12x12

Paris 12x12



Roma



Roma 12x12

w x d x h x sh x ah (cm)



0

Maria dining

























Miami dining



Octavia

Paris chair







Venezia arm

















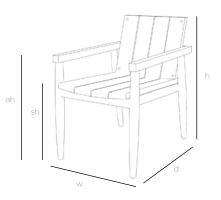


Sabrina

L-chair

Open weave lounge

Boho beach house





### Cuneo fabric

in - w40 x d57 x h83 x sh50





🔕 Café low 21362L

> semi - w46 x d53 x h78 x sh47 kubu grey



## 3 Furniture | Chairs



## Café high 21362H

semi - w48 x d53 x h97 x sh47 kubu grey



semi - w55 x d55 x h80 x sh50 x ah62 pulut



Deks low kubu 21997K

semi - w55 x d61 x h83 x sh45 x ah60 kubu grey







### Deks low rope 21997R

in - w53 x d65 x h81 x sh45 x ah60 rope



Gazoo FL517

out - w42 x d42 x h91 x sh45 teak root



## **3** Furniture | Chairs

## Deks low fabric 21997

in - w55 x d63 x h78 x sh37 x ah59

upholstery sold separately - seat fabrics available -see material catalog



in - w53 x d53 x h76 x sh43 bamboo



### Jules dining

in/out - w47 x d54 x h78 x sh47 domestic grade (contract grade available)

Available wood types







### Jules dining with armrests

in/out - w47 x d54 x h80 x sh47 domestic grade (contract grade available)







### Louis

in/out - w46 x d55 x h97 x sh45 domestic grade (contract grade available)





### Maria dining

in/out - w50 x d50 x h78 x sh45 domestic grade (contract grade available)







## 3 Furniture | Chairs

### Louisa

in/out - w47 x d50 x h75 x sh47 domestic grade (contract grade available)





### Maria dining with armrests

in/out - w56 x d43 x h80 x sh45 domestic grade (contract grade available)

Available wood types





Louisa lounge

Available wood types

-AOK -NT -TO -BA

0 0 0

see material catalog

in/out - w58 x d56 x h60 x sh40


domestic grade (contract grade available)

upholstery sold separately - seat fabrics available -

in/out - w53 x d66 x h79 x sh45 natural teak -







### Memphis 22002

in - w45 x d45 x h81 x sh43 bamboo & kubu grey



Patje FL678

> in/out - w48 x d63 x h84.5 x sh45 teak root







semi - w52 x d62 x h83 x sh48 kubu grey



## Venezia 21164CL

semi - w50 x d51 x h82 x sh49 kubu grey

### Napoli fabric

### in - w50 x d48 x h82 x sh48

upholstery sold separately - seat fabrics available see material catalog

Available wood types







semi - w63 x d61 x h81 x sh49 x ah68 kubu grey

cushion sold separately - seat fabrics available see material catalog







### Octavia 21899

semi - w58 x d62 x h84 x sh46 x ah69 pullut



Paris 12x12 2161612X12

> semi - w63 x d64 x h87 x sh46 x ah71 kubu grey



## **3** Furniture | Chairs

### Octavia 12x12 21899KG12X12



(new)

semi - w58 x d62 x h84 x sh46 x ah69 kubu grey



21616

semi - w63 x d64 x h87 x sh46 x ah71 kubu grey

cushion sold separately **-** seat fabrics available see material catalog





## **A Roma** 21061

semi - w60 x d62 x h81 x sh46 x ah66 kubu grey

cushion sold separately - seat fabrics available - see material catalog





semi - w60 x d62 x h81 x sh46 x ah66 kubu grey







### A Roma open weaving 210610W

semi - w60 x d57 x h83 x sh46 x ah66 rattan

Standard pillow available - 210610W-KSPEAAW

cushion sold separately - seat fabrics available see material catalog



Open weaving lounge 33027

semi - w55 x d75 x h80 x sh40 rattan

Standard pillow available -A 33027-KSPEAAW

cushion sold separately - seat fabrics available see material catalog



## **3** Furniture | Chairs





out - w60 x d60 x h75 x sh44

size/shape will vary

A Boho beach house 33028



semi - w53 x d74 x h90 x sh45 rattan

NEW



Sabrina FL228

semi - w50 x d53 x h80 x sh45 teak branches

cushion sold separately - seat fabrics available see material catalog











Bar seater rustic



Franco bar chair fabric

Dasar bar chair



Maria bar chair with armrests

w x d x h x sh x ah (cm) width x depth x height x seat height





Cuneo bar chair

Cuneo bar chair arm





Jules bar chair



Natal barstool



Patje bar chair



Cali barstool

Jules bar chair with armrests

Sabrina barstool





Fina barstool

Dinklé barstool



Louisa bar chair



Maria bar chair



Wuhan barstool



Gazoo bar chair





Bar seater rustic
 FL009

semi - w45 x d45 x h105 x sh80 teak branches



### Cali bar chair

in/out - w45 x d40 x h65 x sh65

Other available size w45 x d40 x h75 x sh75





## 3 Furniture | Bar Chairs

### Cuneo bar chair 21913

semi - w41 x d55 x h110 x sh76 pulut



### Dinklé bar chair

in/out

Recommended dimensions w49 x d25 x h75 x sh75



### Cuneo bar chair arm 21951

semi - w55 x d55 x h110 x sh76 x ah92 pulut



### Fina bar chair

in/out - ø40 x h65 x sh65

Other available size ø40 x h75 x sh75







### Franco bar chair fabric

in - w46 x d45 x h96 x sh74

upholstery sold separately - seat fabrics available see material catalog





### Jules bar chair with armrests

in/out - w47 x d52 x h93 x sh74

Available wood types -AOK -NT -TO -BA 0 0 0



## 3 Furniture | Bar Chairs

## Dasar bar chair FL471

out - w31 x d31 x h75 x sh75 teak root





in/out - w41 x d45 x h95 x sh74

Available wood types





### Jules bar chair

in/out - w47 x d52 x h93 x sh74





### Maria bar chair

in/out - w44 x d47 x h120 x sh75







### Maria bar chair with armrests

in/out - w44 x d47 x h120 x sh75





Sabrina barstool FL229

> semi - w40 x d47 x h105 x sh65 teak branches

cushion sold separately - seat fabrics available see material catalog



## 3 Furniture | Bar Chairs

### Natal barstool

in/out- w45 x d40 x h65 x sh65

Other available size w45 x d40 x h75 x sh75

Available wood types





### Wuhan barstool

in/out - w40 x d40 x h75 x sh75

Available wood types





in/out - w48 x d63 x h105 x sh76 teak root



Gazoo bar chair FL686



in/out - w48 x d63 x h105 x sh76 teak root







Furniture Stools & Poufs







Blok chair

Dinklé stool



Pouffe square





Fina stool



Houston ground chair



Sanne stool



Pouffe round



Cali stool



5

Carved round stool



Dasar stool

Pouffe woven



## Blok chair AJ902

out - w31 x d31 x h43 x sh43 teak root

size/shape will vary



### Houston ground chair 22005

out - ø40 x h46 x sh46 teak root

cushion not included - seat fabrics available - s material catalog



Add a pillow with the Fabric of your choice unique at the beach !

## **3** Furniture | Stools & Poufs

	<section-header><section-header><text><text><text><text><text></text></text></text></text></text></section-header></section-header>	Fina stool         in/out - ø40 x h43 x sh43         Available wood types         -AOK       -NT         -AOK       -NT <t< th=""></t<>
- see	Dasar stool FL473 out - ø40 x h46 x sh46 teak root	Sanne stool 9SANSO30046-BA in/out - ø30 x h46 x sh46 bare Available wood types AOK -NT -TO -BA 3
he ce to be	FR	



### Pouffe round

FL221

in - ø35 x h46 x sh46 bono

Other available size *FL222 - ø55 x h46* 

Available in other fabrics now, Just ask!

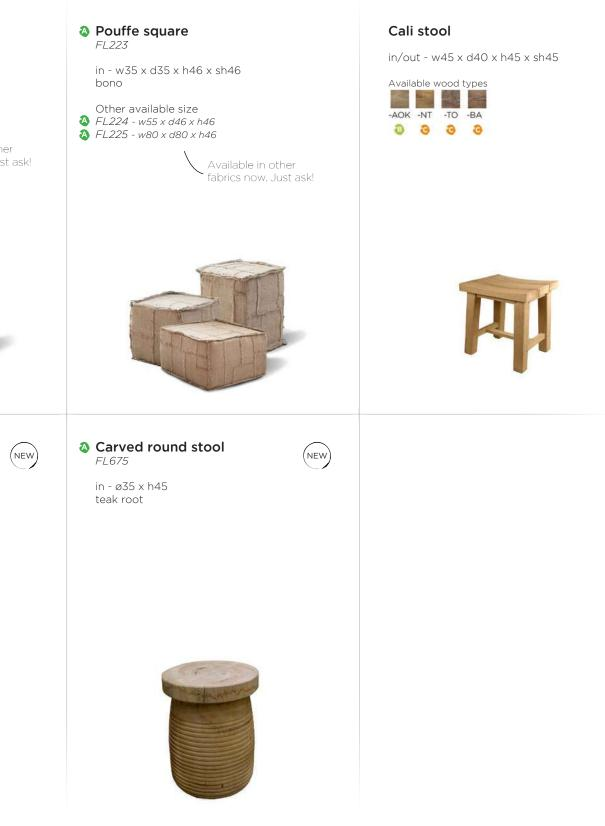


Pouffe woven 33026


> in - ø50 x h43 x sh43 Seagrass



## **3** Furniture | Stools & Poufs











Dinklé bench

Berre bench









Sofa bench

Omaha bench

Seattle bench

Gunter bench

Andreas bench



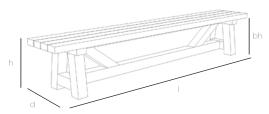




Fred bench

Fred oval bench

Isabelle bench



l x d x h x bh (cm) lenght x depth x height x base height



### Dinklé bench

in/out

Recommended dimensions w110 x d24 x h43 x sh43 w170 x d25 x h43 x sh43





Seattle bench

out - w127 x d38x h47 x sh47 teak root



## **3** Furniture | Benches

### Sofa bench

out teak root

AJ905 - w100 x d66 x h86 x sh44
 AJ906 - w135 x d66 x h86 x sh44

size/shape will vary

### Omaha bench

22015

in - w152 x d41 x h47 x sh47 teak branches & rope



door grade rope!

Also available with out-

### Gunter bench

in/out

Recommended dimensions 2 w240 x d40 x h45 x sh45 -NT OUT w250 x d40 x h45 x sh45 w300 x d40 x h45 x sh45



### Andreas bench

in/out

Recommended dimensions w250 x d40 x h45 x sh45 w300 x d40 x h45 x sh45







### Berre bench

### in/out

Recommended dimensions w280 x d40 x h45 x sh45 w320 x d40 x h45 x sh45 w400 x d40 x h45 x sh45





### Isabelle bench

in/out

Recommended dimensions w280 x d40 x h45 x sh45

Available wood types





## **3** Furniture | Benches

### Fred bench

in/out

Recommended dimensions w260 x d40 x h45 x sh45 w300 x d40 x h45 x sh45 w340 x d40 x h45 x sh45

Available wood types





in/out

Recommended dimensions w160 x d40 x h45 x sh45 w300 x d40 x h45 x sh45 -NT OUT w380 x d40 x h45 x sh45

















Porto 1-seater



Gerard 1-seater



Joe 1-seater

w x d x h x sh x ah (cm) width x depth x height x seat height x arm height











Porto 2-seater

Porto 3-seater

Sedem 1-seater

Sedem 2-seater

Sedem 3-seater



Gerard 2-seater

Gerard 3-seater

Blob 1-seater



Blob 2-seater



Blob 3-seater



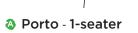
Joe 2-seater

Joe 3-seater





Our Porto seaters are now also available in 12x12 weaving !



21575K

semi - w102 x d110 x h80 x sh37 x ah55 kubu grey

cushion sold separately - seat fabrics available see material catalog



### Sedem 1-seater

in - w102 x d67 x h64 x sh43 x ah64

upholstery sold separately - seat fabrics available see material catalog

Available wood types -AOK -NT -TO -BA 0 0 0



## 3 Furniture | Sofas

Porto - 2-seater 21574K

> semi - w202 x d110 x h80 x sh37 x ah55 kubu grey

cushion sold separately - seat fabrics available see material catalog

### Porto - 3-seater

21569K

semi - w220 x d110 x h80 x sh37 x ah55 kubu grey

cushion sold separately - seat fabrics available see material catalog





### Sedem 2-seater

in - w202 x d67 x h64 x sh43 x ah64

upholstery sold separately - seat fabrics available see material catalog

Available wood types



### Sedem 3-seater

in - w250 x d67 x h64 x sh43 x ah64

upholstery sold separately - seat fabrics available see material catalog









### **Gerard 1-seater**

in - w106 x d86 x h73 x sh43 x ah73

upholstery sold separately - seat fabrics available see material catalog





Blob 1-seater 4BLS130105083-LBR

in - w130 x d105 x h83 x sh40 leather brown



## 3 Furniture | Sofas

### Gerard 2-seater

in - w206 x d86 x h73 x sh43 x ah73

upholstery sold separately - seat fabrics available see material catalog

Available wood types



Gerard 3-seater

in - w250 x d86 x h73 x sh43 x ah73

upholstery sold separately - seat fabrics available see material catalog

Available wood types







Blob 2-seater 4BLS200105083-LBR

in - w200 x d105 x h83 x sh40 leather brown

Blob 3-seater 4BLS270105083-LBR

in - w250 x d105 x h83 x sh40 leather brown









in - w105 x d90 x h67 x sh42 leather brown



### 3 Furniture | Sofas

#### 3 Joe sofa 2-seater

4J0ES205090067-LBR

in - w205 x d90 x h67 x sh42 leather brown

#### Joe sofa 3-seater

4J0ES270090067-LBR

in - w270 x d90 x h67 x sh42 leather brown







# Furniture Lounge Sets



















Maria bear chair

Square chair single

Square chair double

Square chair triple

Egg chair

Heffie





Deep bench

Tach triple





Single bench

Big bench

Rustic bench

Dallas sofa

Mirabel



Tach single

Tach double



Tach ottoman wheels



Charlotte abaca

Charlotte kubu



Mushu single



Mushu double

Mushu triple

Umberto chair



Umberto ottoman







Statistics in succession, in success



Salvador ottoman

w x d x h x sh x ah (cm) width x depth x height x seat height x arm height



Salvador chaise longue

Salvador 2 arms

Salvador 1 arm

Salvador corner

Salvador no arm



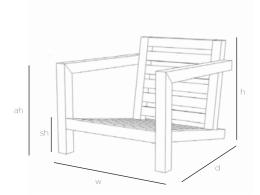




Maria lounge chair

Jules bear chair

Jules lounge chair





#### Square chair single SCS

out - w92 x d87 x h66 x sh34

cushion sold separately - seat fabrics available see material catalog

Available wood types



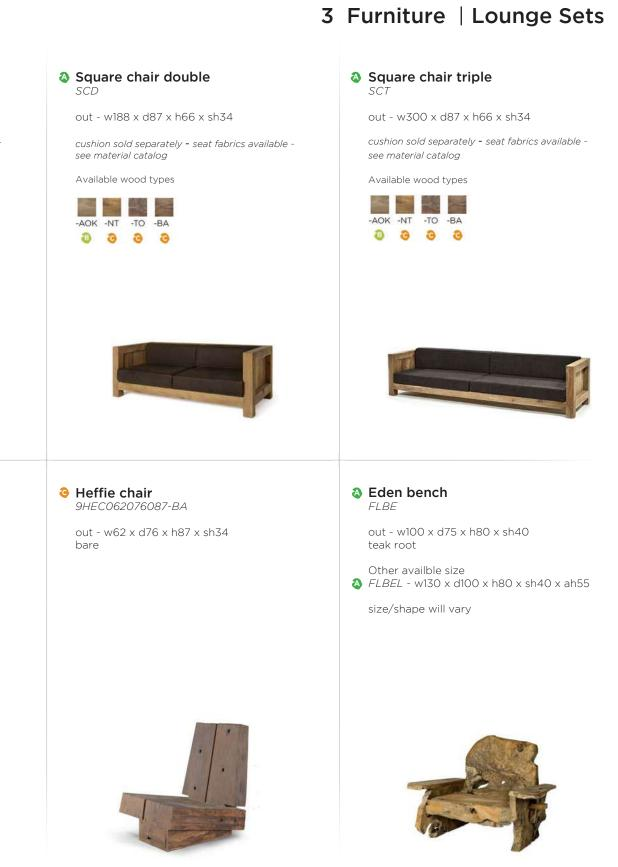


🔕 Egg chair 21408KSB


> semi - w85 x d74 x h76 x sh44 kubu grey

Additional *4SHW90 -* sheep's pelt white





223



### Single bench

FL040

semi - w105 x d90 x h90 x sh42 teak branches

cushion sold separately - seat fabrics available see material catalog



A Rustic bench FL069

> semi - w200 x d60 x h90 x ah90 teak branches

cushion sold separately - seat fabrics available see material catalog



### **3** Furniture | Lounge Sets

### Big bench

semi - w180 x d90 x h90 x sh42 teak branches

cushion sold separately - seat fabrics available see material catalog

#### Oeep bench

FL064

semi - w180 x d160 x h90 x sh42 teak branches

cushion sold separately - seat fabrics available see material catalog





#### 📀 Dallas sofa 9DAL200109084-NT

out - w200 x d109 x h84 x sh43 x ah61 natural teak

cushion sold separately - seat fabrics available see material catalog

### 4 Mirabel

21422

semi - w70 x d66 x h77 x sh42 x ah63 kubu grey

cushion sold separately - seat fabrics available -see material catalog









### **Tach single** 9TASS088078074-BA

out - w88 x d78 x h74 x sh37

upholstery sold separately - seat fabrics available see material catalog

Available wood types





Tach ottoman on wheels 9TACTW068050021-BA

out - w68 x d50 x h21 x sh37

upholstery sold separately - seat fabrics available see material catalog

Available wood types





### **3** Furniture | Lounge Sets

**Tach triple** 9TAST248078074-BA

see material catalog Available wood types

-AOK -NT -TO -BA 0 0 0 0

out - w248 x d110 x h74 x sh37

upholstery sold separately - seat fabrics available -

**Tach double** 9TASD178078074-BA

out - w178 x d78 x h74 x sh37

upholstery sold separately - seat fabrics available see material catalog

Available wood types







### Charlotte abaca 21701-RO

semi - w76 x d80 x h90 x sh31 teak branches & abaca

#### Charlotte kubu 21701

semi - w76 x d80 x h90 x sh31 teak branches & kubu grey









#### Mushu single 9MUS-NT

out - w92 x d89 x h66 x sh41

cushion sold separately - seat fabrics available see material catalog

Available wood types



Mushu is also available a in teak railway finish!



Umberto chair 9UMC

out - w84 x d90 x h73 x sh44

cushion sold separately - seat fabrics available see material catalog

Available wood types







### **3** Furniture | Lounge Sets

out - w300 x d89 x h66 x sh41

cushion sold separately - seat fabrics available -

Mushu triple 9MUT-NT

see material catalog

Available wood types 

-AOK -NT -TO -BA 0 0 0

#### Mushu double

9MUD-NT

out - w188 x d89 x h66 x sh41

cushion sold separately - seat fabrics available see material catalog

Available wood types

	-		
-AOK	-NT	-TO	-BA
8	3	3	3





#### Umberto ottoman 9UMO

out - w84 x d50 x h24 x sh44

cushion sold separately - seat fabrics available see material catalog

Available wood types





#### Salvador chaise longue

out - w77 x d151 x h70 x sh45 right arm

Other available sofa out - w77 x d151 x h70 x sh45 left arm

cushion sold separately - seat fabrics available see material catalog



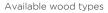


#### Salvador 1 arm

out - w77 x d91 x h70 x sh45 cm right arm

Other available sofa out - w77 x d91 x h70 x sh45 cm left arm

cushion sold separately - seat fabrics available see material catalog







### **3** Furniture | Lounge Sets

#### Salvador ottoman

out - w70 x d60 x h25 x sh45

cushion sold separately - seat fabrics available see material catalog

1

Available wood types



#### Salvador corner

out - w92 x d92 x h70 x sh45

cushion sold separately - seat fabrics available see material catalog

Available wood types







#### Salvador 2 arms

out - w84 x d91 x h70 x sh45

cushion sold separately - seat fabrics available see material catalog

Available wood types







#### Salvador no arm

out - w70 x d84 x h70 x sh45

cushion sold separately - seat fabrics available see material catalog

Available wood types







#### Jules bear chair

in/out - w88 x d74 x h93 x sh43





#### Maria lounge chair

in/out - w70 x d45 x h70 x sh42





### 3 Furniture | Lounge Sets

#### Jules lounge chair

in/out - w65 x d51 x h70 x sh40

Available wood types			
-	-	品致	Sec. 1
-AOK	-NT	-TO	-BA
3	3	8	3

#### Maria bear chair

in/out - w88 x d74 x h90 x sh45









# Beach & Spa



# Beach & Spa Sunbeds







Square sunbed

Fred sunbed

.....



Sunbed rustic on wheels





Anabel sunbed



Sunbed root single



Lima sunbed with wheels single



Lima sunbed with wheels double





Rustic sunbed

Phoenix hammock



#### Square sunbed 22565

semi - w200 x d200 x h41 kubu grey

Additional Advision and the second second

> cushion sold separately - seat fabrics available see material catalog



#### Sunbed root single FL657

out - w200 x d80 x h32 teak root

cushion sold separately - seat fabrics available see material catalog



### 4 Beach & Spa | Sunbeds

#### Fred sunbed

9SB-NT

out - w200 x d80 x h45

cushion sold separately - seat fabrics available see material catalog

Available wood types





#### Anabel sunbed

9SBA200080-NT

out - w200 x d80 x h43 natural teak

cushion sold separately - seat fabrics available see material catalog





### Lima sunbed with wheels single 9SBL200080032-NT

out - w200 x d80 x h32

cushion sold separately - seat fabrics available see material catalog

Available wood types



Lima sunbed with wheels double 9SBL200200032-NT

out - w200 x d200 x h32

with umbrella hole in the middle

Additional

*9SUL* - stick umbrella *22567* - square umbrella

cushion sold separately - seat fabrics available see material catalog

Available wood types -AOK -NT -TO -BA 0 0 0





#### Sunbed rustic on wheels 9SBR

out - w200 x d80 x h45

cushion sold separately - seat fabrics available see material catalog

Available wood types





### 4 Beach & Spa | Sunbeds

### Rustic sunbed FL042

semi - w180 x d90 x h30 teak branches

cushion sold separately - seat fabrics available see material catalog

#### Phoenix hammock

22004

semi - w213 x d152.5 x h5 kubu grey

cushion sold separately - seat fabrics available see material catalog









# Beach & Spa







Nakuru











Nyeri

Luanda



Durban

Nairobi

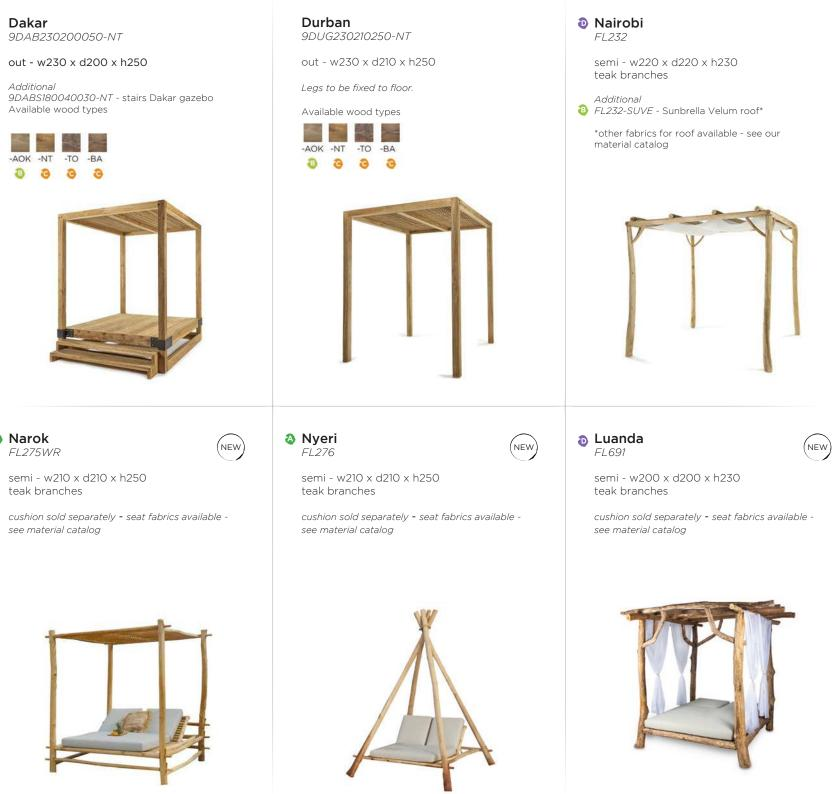
Narok



#### Dakar 9DAB230200050-NT

out - w230 x d200 x h250

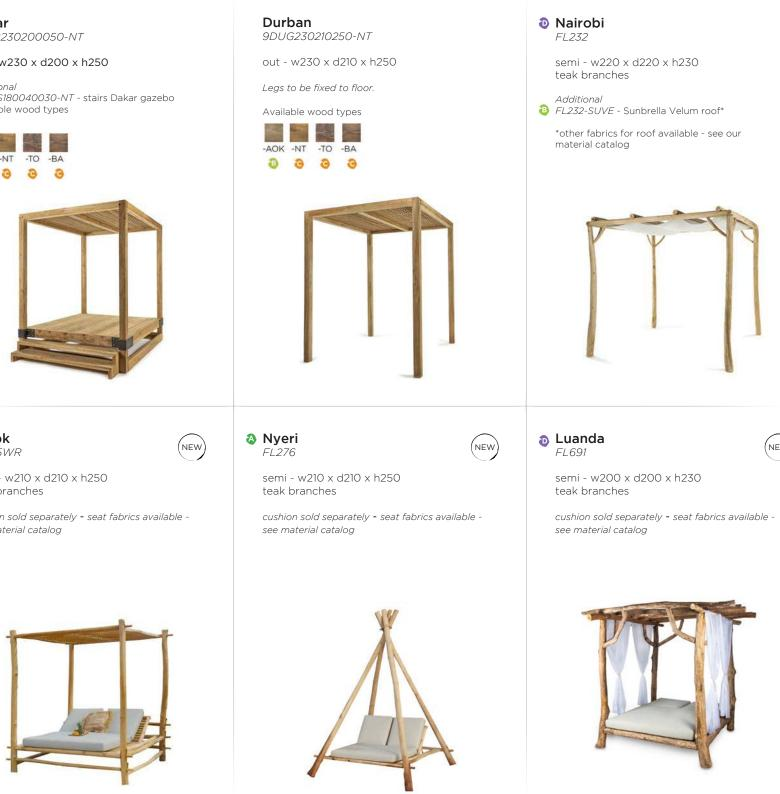




A Narok FL275WR

> semi - w210 x d210 x h250 teak branches

see material catalog



### 4 Beach & Spa | Gazebos



#### Nakuru FL277

semi - w210 x d210 x h250 teak branches


cushion sold separately - seat fabrics available see material catalog



	4	Beach & Spa   Gazebos
NEW		
e -		



# Beach & Spa Umbrellas & Holders







Foot umbrella









Round umbrella

Palm leaf umbrella

Umbrella natural stick

Umbrella stick large





Round umbrella holder

Foot bluestone



#### Square umbrella 22636\*

semi - w180 x d180 x h50 kubu grey

Other available size 22567\*\* - w225 x d225 x h50

\* to be combined with umbrella nat. stick 22016 \*\* to be combined with umbrella stick large 9SUL



#### Ombrella natural stick 22016

out - ø5 x h235 reclaimed teak (natural shape)

shape may vary

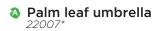
### 4 Beach & Spa | Umbrellas & Holders

### Round umbrella 21950\*

semi - ø120 x h30 kubu grey

Other available size 22354 - ø180 x h40\*

\* to be combined with umbrella nat. stick 22016





semi - ø183 x h50 palm leafs

\* to be combined with umbrella nat. stick 22016






### Umbrella stick large SUL



out - ø8 x h235 reclaimed teak (natural shape)



#### Foot umbrella CGFU30\*

out - w30 x d30 x h40 riverstone

Other available sizes 
 CGFU40S\* - w40 x d40 x h40

 CGFU40L\*\* - w40 x d40 x h40

 CGFU50\*\* - w50 x d50 x h40

\* to be combined with natural stick 22016 \*\* to be combined with umbrella stick large 9SUL



### 4 Beach & Spa | Umbrellas & Holders

### Round parasol holder 5P020020-BBR

out - ø20 x h20 bluestone bouchardé rocky

\* to be combined with natural stick 22016 \*\* to be combined with umbrella stick large 9SUL \*\*\* to be combined with a table

Foot bluestone 5P040040042002-B\*

out - w40 x d40 x h42 bluestone

Other available size *5P040040042004-B\*\** w40 x d40 x h42

\* to be combined with natural stick 22016 \*\* to be combined with umbrella stick large 9SUL















Floating candle ø15 x h4



Candle cylinder ø7 x h14

The dimensions of our candle holders can slightly vary as they are handmade. We use moss to fill in any extra space between the candle holder and the candle. Not only does this prevent wax from getting on the candle holder, but it also adds a lovely green touch.



Candle cylinder ø10 x h11



Candle cylinder conus ø3,2 x h15



Candle cylinder ø3,2 x h15



Candle cylinder ø3,2 x h20



Candle cylinder ø7 x h7



Candle cylinder ø7 x h20



Candle cylinder ø8 x h10



Candle cylinder taupe ø10 x h15



Candle square white w9 x d9 x h6



Floating candle white 330154 # 6

in - ø15 x h4 - BT 18 reference a, see page 270-271

Other available size 330205 - ø20 x h4 - BT 16

∽ BT = burn time!



Candle cyl. white 3403315 # 12

in - ø3,2 x h15 - BT 10 reference d, see page 270-271



### 5 Décor | Candles

### Candle cyl. white 3401010

3401010 # 6

in - ø10 x h11 - BT 70 reference b, see page 270-271

#### Candle cyl. conus white 3403015 # 12

in - ø3,2 x h15 - BT 10 reference c, see page 270-271





Candle cyl. white 3403320 # 12

> in - ø3,2 x h20 - BT 15 reference e, see page 270-271



Candle cyl. white 340707 # 12

> in - ø7 x h7 - BT 26 reference g, see page 270-271





Candle cyl. white 340714 # 12

in - ø7 x h14 - BT 55 reference h, see page 270-271



Candle cyl. taupe 34710150 #6

outdoor - ø10 x h15 - BT 80

Other available size 34715210 - outdoor candle - ø15 x h21 - BT 95



### 5 Décor | Candles

# Candle cyl. white 340721 # 12

in - ø7 x h20 - BT 90 reference i, see page 270-271

## Candle cyl. white 340810 # 12

in - ø8 x h10 - BT 55 reference j, see page 270-271





# Candle square white 3500906 # 12

in - w9 x d9 x h6 - BT 41

Other available sizes
 3501209 - w12 x d12 x h9
 BT 80 - # 12
 3501511 - w15 x d15 x h11
 BT 90 - # 4



Ask us for more information about additional candle plates!

### 2 Decoration candles legend

Reference	Code	Color	Name color	Size	Reference
a	330154 330205 331154 331205		white white dark brown dark brown	ø15 x h4 ø20 x h4 ø15 x h4 ø20 x h4	g
	337154 337205		taupe taupe	ø15 x h4 ø20 x h4 ø20 x h4	
b	3401010 3411010 3461010 3471010 3491010		white dark brown bordeaux taupe dark green	ø10 x h11	h
C	3403015 3413015 3463015 3473015 3493015		white dark brown bordeaux taupe dark green	ø3,2 x h15	i
d	3403315 3413315 3463315 3473315 3493315		white dark brown bordeaux taupe dark green	ø3,2 x h15	j
e	3403320 3413320 3463320 3473320 3493320		white dark brown bordeaux taupe dark green	ø3,2 x h20	

Code	Color	Name color	Size
340707 341707 346707 347707 349707		white dark brown bordeaux taupe dark green	ø7 x h7
340714 341714 346714 347714 349714		white dark brown bordeaux taupe dark green	ø7 x h14
340721 341721 346721 347721 349721		white dark brown bordeaux taupe dark green	ø7 x h20
340810 341810 346810 347810 349810		white dark brown bordeaux taupe dark green	ø8 x h10



# Décor Candle Holders







Candle holder bare





Grating candle holder round Grating candle holder square Vulcan candle holder





Herb pot candle holder





Canbowla square

Canbowla rectangular





Onodrim



Kai candle holder







Canbowla round



Vulcan candle holder



Columns table candle column



Columns candle holder





Jackson candle holder

Rudolf



### Candle holder bare

in - w10 x d20 x h10 bare

for candle ø7 cm, see page see page 270-271 \*also available in teak & with a fumé finish

> These candle holders are made of the end parts of our reclaimed wood. All are unique!



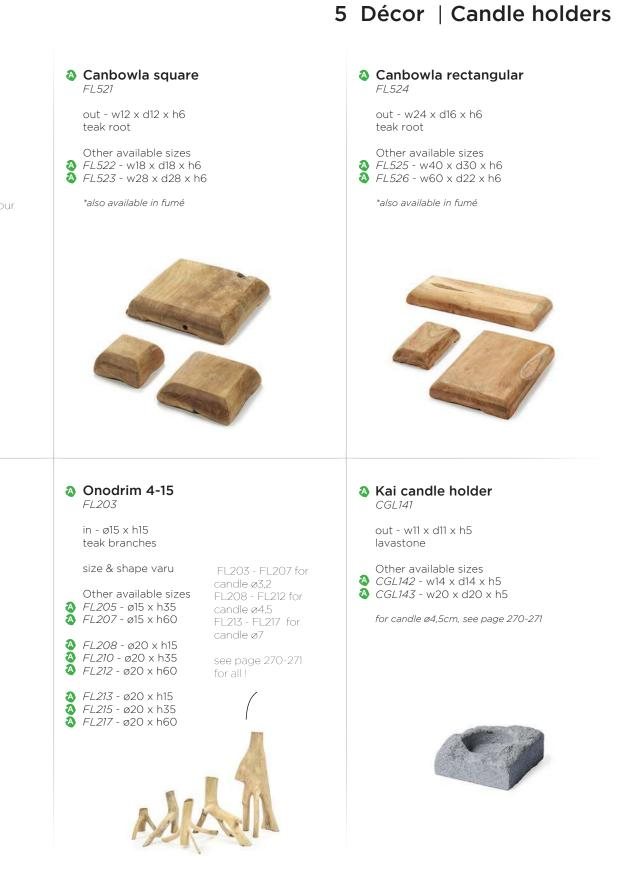
Canbowla round

out - ø18 x h6 teak root


Other available sizes A *FL528* - ø26 x h6 *FL529* - ø32 x h6

\*also available in fumé





277



#### Grating candle holder round 9CHGRR20-RN

in - ø13 x h20 rebar net & reclaimed teak

Other available sizes Other available sizes

for candle ø7 cm, see page 270-271



Vulcan candle holder

out - w8 x d8 x h10 lavastone

 Other available sizes

 CGL158L - w8 x d8 x h15

 CGL159L - w8 x d8 x h20

 CGL160L - w8 x d8 x h25

for candle ø4,5cm, see page 270-271



### 5 Décor | Candle holders

#### Grating candle holder square

9CHGRS35-RN

in - w16 x d16 x h35 rebar net & reclaimed teak

Other available sizes Other available sizes

for candle ø7 cm, see page 270-271



### Columns table candle column CGL154

out - w17 x d17 x h17 lavastone

Other available sizes CGL155 - w17 x d17 x h20 CGL156 - w17 x d17 x h25

for candle ø4,5cm, see page 270-271



#### Vulcan candle holder

CGL157S

out - w6 x d6 x h10 lavastone

Other available sizes CGL158S - w6 x d6 x h15 CGL159S - w6 x d6 x h20

OCCL160S - w6 x d6 x h25

for candle ø3,2cm, see page 270-271



### Candle column lavastone

out - w42 x d42 x h50 lavastone

Other available sizes CGL153 - w42 x d42 x h140

for candle ø4,5cm, see page 270-271



Amazing for use as an outdoor candle !



#### Herb pot candle holder CGL015

out - w20 x d30 x h30 lavastone

for candle ø4,5cm, see page 270-271



### 5 Décor | Candle holders

#### Jackson candle holder 22013\*

in - ø20 x h17 palm leaf & iron

\*only to be used with flameless LED tealight!

### A Rudolf

semi - ø12 x h20 clear glass

Other available sizes *390-CL\*\* - ø*35 x h48 *718-CL\*\*\* - ø*50 x h60

\* for candle ø4,5 cm and also in emerald green \*\* for candle ø7 cm, see page 270-271 \*\*\* for candle ø10 cm, see page 270-271









Baobab circle



Baobab horizontal



Baobab vertical

Lavastone lamp copper



Closed circle rattan lamp

Closed vertical

rattan lamp



Mud lamp





Nemo lamp



Lumpur



Lumpur no mud



Lamp barrel vertical

Timon aged oak

Grating lamp round

Malefica



Grating lamp square



Beirut lamp

Nashi

Timon black



Carina lamp



Bob lamp wood

Hanging plank lamp



Living room plank lamp



Office plank lamp





Branch skin lamp

Jackson lamp

Cove long

Silas lamp



Standing lamp with block













Dory lamp



#### Baobab circle 2109145

in - ø30 x h30 pulut

Other available sizes 210914M - ø40 x h40 🔕 *210914L* - ø50 x h50



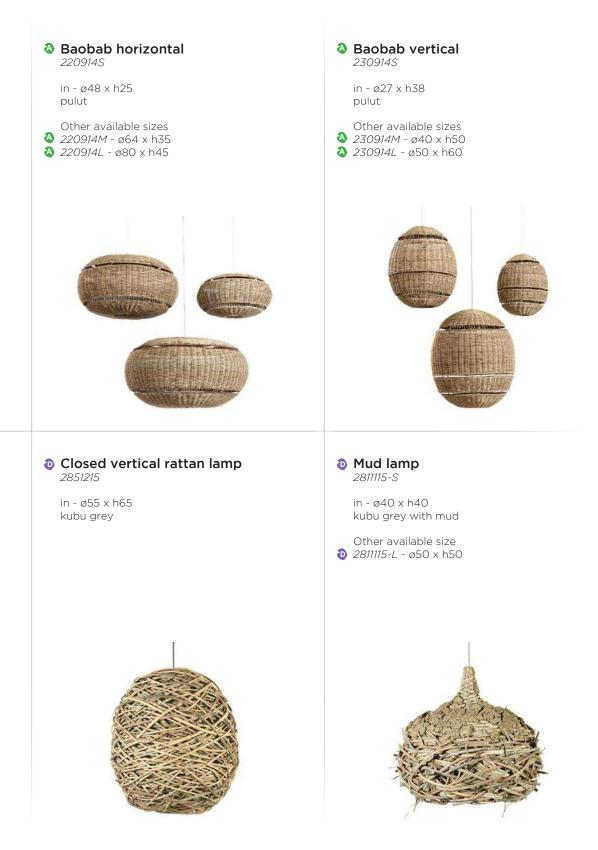
#### Closed circle rattan lamp 2881215-S

in - ø35 x h35 kubu grey

Other available sizes 2881215-M - ø45 x h45 2881215-L - ø55 x h55



### 5 Décor | Lamps





#### **Lumpur** 21960

in - ø35 x h38 kubu grey with mud

Other available sizes 21961 - ø50 x h55 21962 - ø70 x h77 21963 - ø130 x h143 21964 - ø220 x h240

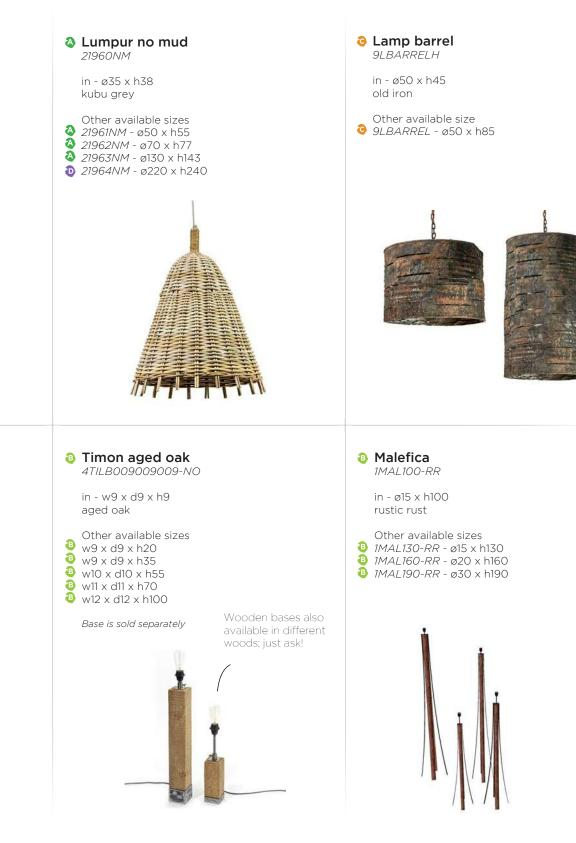


**Constant State St** 

in - w85 x d50 x h25 old iron



#### 5 Décor | Lamps





#### Nashi FL131

in - ø10 x h220 teak branch

Other available sizes **b** *FL132* - ø10 x h200 **b** *FL133* - ø10 x h160 **b** *FL134* - ø10 x h120 **b** *FL135* - ø10 x h100 **b** *FL143* - ø10 x h86 **b** *FL141* - ø10 x h42

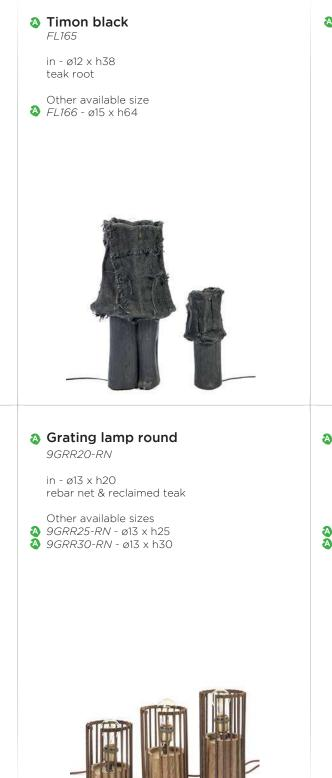
#### Bob lamp wood FL620

in - ø8 x h40 teak root

Other available sizes A FL621 - ø8 x h60 FL622 - ø8 x h80 FL623 - ø8 x h170



#### 5 Décor | Lamps



Lavastone lamp copper CGL127

in - w26 x d26 x h54 lavastone & copper



#### Grating lamp square 9GRS35-RN

in - w16 x d16 x h35 rebar net & reclaimed teak

Other available sizes **3** 9GRS110-RN - w16 x d16 x h110 **3** 9GRS170-RN - w16 x d16 x h170





#### Beirut lamp

1BEIRUT90-CWB

in - w90 x d90 x h30 stretched metal

Other available size *1BEIRUT125-CWB* - w125 x d125 x h4

Other metals also available on demand!

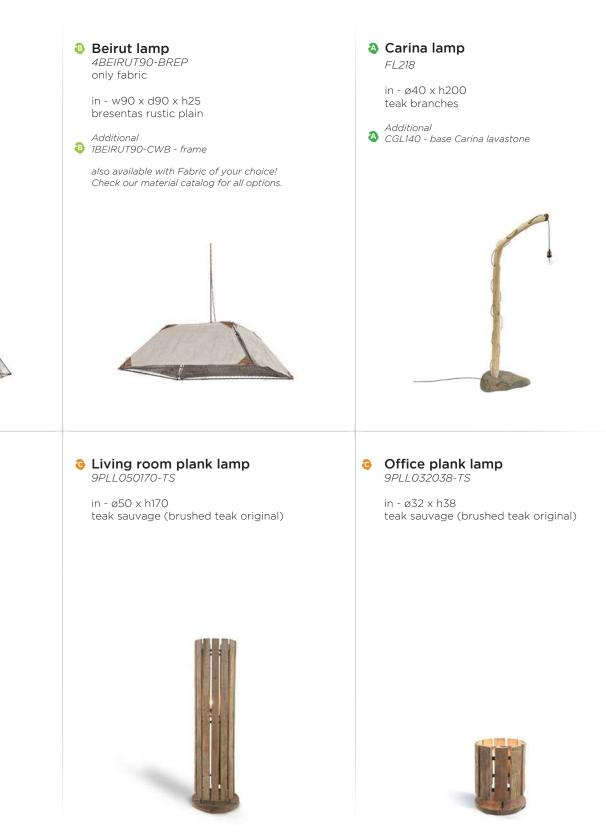


• Hanging plank lamp 9PLL046041-TS

in - ø46 x h41 teak sauvage (brushed teak original)



## 5 Décor | Lamps





#### A Branch skin lamp FL253

in - ø50 x h120 teak branches & jute

Other available size *FL254 - ø*50 x h130 *FL254 - ø*50 x h140



Silas lamp 33003

in - ø35 x h100 rattan skin



## 5 Décor | Lamps

## Jackson lamp 22017

in - ø20 x h17 palm leaf & iron



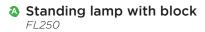




in - ø25 x h140 rattan skin







in - w40 x d30 x h200 teak branches with jute

NEW





Nemo lamp

in - ø53 x h50 fishing net & iron



## 5 Décor | Lamps







Bob dia 15 cm



Bob dia 25 cm





Bob dia 30 cm

999

Sanne carafe/vase

Elli

Bob high



1 Sanne pipe





Helena vase





3 3



the ste Maddy

Sanne vase



Sanne vase



Elli









Ella

Kai





Elephant



Uva



The s

Angelina

- Call

Louise



Cis

Mesh bowl



Persa clear

0 -



Persa grey



Helena vase

0



Angelina

W



Wit m

Romeo

300





Joke

Joke

126363



SE

Sidonia pipe



11111111 Ida



































Eddy cracked square



D





Helena vase stone

Flez



Marcel

9



Emmanuel

Emmanuel



Sidonia pipe

Bob vases are the perfect match for your smaller greens.



Other available sizes Other available sizes PG002 - ø15 x h20 PG003 - ø12 x h13



Bob high 360-CL

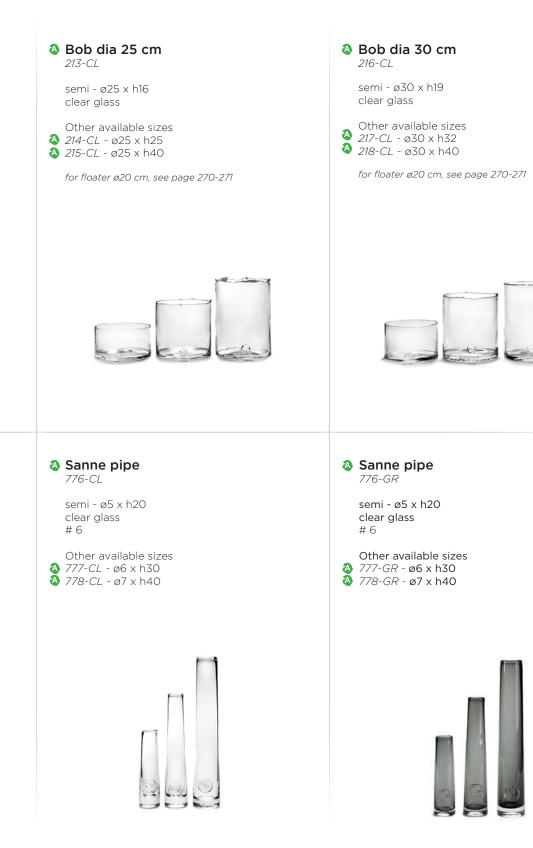
semi - ø20 x h60 clear glass

Other available finish grey glass - *360-GR* 

for floater ø15 cm, see page 270-271



#### 5 Décor | Vases





#### Sanne vase 732-CL

semi - ø11 x h14 clear glass

Other available sizes Other available sizes
 733-CL - ø11 x h30
 734-CL - ø11 x h45
 735-CL - ø19 x h60
 736-CL - ø21 x h74



🔕 Kai 726-CL

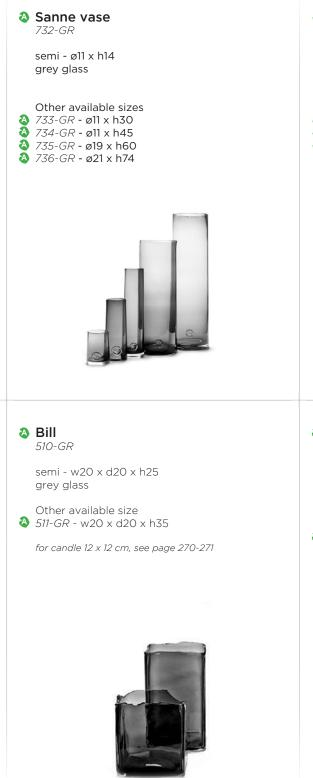
> semi - ø8 x h50 clear glass

Other available size 727-CL - ø8 x h72

- Additional 5KAI-BP - w35 x d20 x h20 stone kai bluestone puré
- CGL132 w35 x d20 x h20 stone kai lavastone



#### 5 Décor | Vases



#### Sanne vase 805-cl

semi - ø5,5 x h13 - vol. 100 ml clear glass

Other available sizes **a** 806-CL - ø7 x h15 - vol. 300 ml **b** 807-CL - ø8,5 x h18 - vol. 500 ml **b** 808-CL - ø11 x h23,5 - vol. 1.100 ml

also available in crackle and snow



Eddy cracked square PG004-GRCR

semi - w12 x d12 x h12 grey glass cracked #6

Other available finish 🔕 clear glass - PG004 #6

for candle 9 x 9 cm, see page 270-271



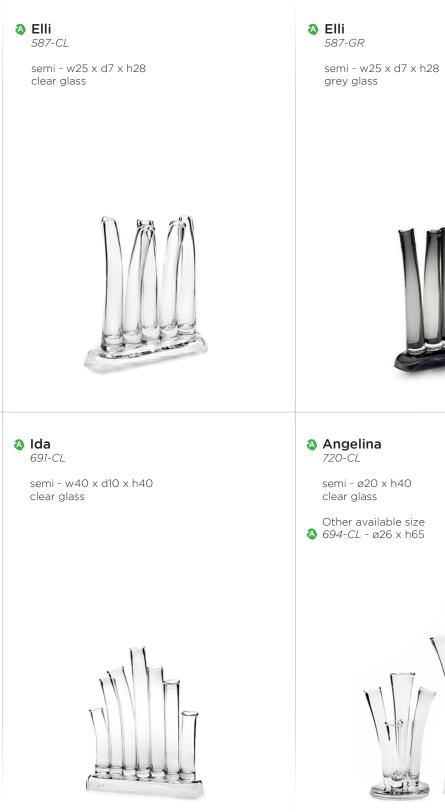


# A Maddy 326-CL semi - ø16 x h26 clear glass Other available sizes *327-CL* - ø18 x h46 *328-CL* - ø24 x h76

- 🔕 Ella 652-CL (half circle bottom)
- semi w40 x d20 x h50 clear glass



#### 5 Décor | Vases




Angelina 720-CL

semi - ø20 x h40 clear glass

Other available size 694-CL - ø26 x h65





#### Angelina 720-GR

semi - ø20 x h40 grey glass

Other available size *694-GR* - ø26 x h65



**& Uva** 646-GR

> semi - ø30 x h30 grey glass



#### 5 Décor | Vases



Joke 371-GR

> semi - ø28 x h30 grey glass

Other available sizes *372-GR* - ø28 x h80 *373-GR* - ø34 x h80



**Louise** 537-CL

semi - ø20 x h16 clear glass







#### Romeo 686-CL

semi - ø12 x h50 clear glass

- Other available size 685-CL - ø12 x h45
- Additional 4BSW - bottle stop wood



Persa clear 737-CL

> semi - ø18 x h52 clear glass

Other available sizes **3** 738-CL - ø24 x h50 **7**39-CL - ø24 x h35



#### 5 Décor | Vases





#### 4 Helena vase 844-GRMT

semi - ø21 x h20 grey matte glass

Other available sizes 3 759-GRMT - ø21 x h35 760-GRMT - ø27 x h45



A Marcel 584-CL

semi - w10 x d10 x h25 clear glass

Other available finish 584-GR - grey glass



#### 5 Décor | Vases

## **Helena vase stone**

semi - ø30 x h30 lavastone

Other available size *CGLVH60 -* ø35 x h60

## Flez 663-CL

semi - ø9 x h22 - vol. 800 ml clear glass

Other available sizes 664-CL - ø9 x h25 - vol. 1.000 ml 665-CL - ø9 x h30 - vol. 1.400 ml



## S40-CL

semi - ø32 x h20 clear glass

Other available sizes 3 559-CL - ø37 x h40 560-CL - ø40 x h60

## Section 260-GR

semi - ø40 x h60 grey glass








## Sidonia pipe 586-CL

semi - ø4 x h20 clear glass # 1

Other available sizes 561-CL - ø6 x h60 - # 1 562-CL - ø6 x h70 - # 1 563-CL - ø6 x h80 - # 1



## 5 Décor | Vases





Décor Ornaments & More



Iron frame with glass



Vitrine with glass



Elli holder

Kai stone





Tea tree on stand



Tea tree





Hanging hat holder

21-1-1-



Statue lavastone

Bowl lavastone



Tree monument











Wokkie

Round plate lavastone

Tuk







Pen holder



Butterfly



Wooden fish



Coat holder





Rustic coat hanger

Root coat hanger



Big fish





Harry

Heddy

Standing ladder



Hanging ladder



Hat holder





Francis





Tree plate

318



Square plate lavastone

Head multi cultural











Natural pot

Outdoor swing

Stone bath

Vessel bowl

Natural bowl





Eau de parfum, Sempre 01


No/now sign



Deco basket



Mirror on foot



## Iron frame with glass 1VIT030030060-RR

in - w30 x d30 x h60 rustic rust

Available in any size Available in wood or iron



**O Tree monument** 

out - w30 x d30 x h180 reclaimed teak

size/shape will vary



#### 5 Décor | Ornaments & More

## Vitrine with glass 4VIT030030030C-AO

in - w30 x d30 x h30 aged oak

Other available size *4VIT030030060C-A0* w30 x d30 x h60



out - w45 x d10 x h10 bare

Additional 358-CL - elli pipe clear 9HELLIC-BA - w45 x d10 x h10



## Tea tri on stand 9TTS

out - w60 x d60 x h100 tea tree

size/shape will vary



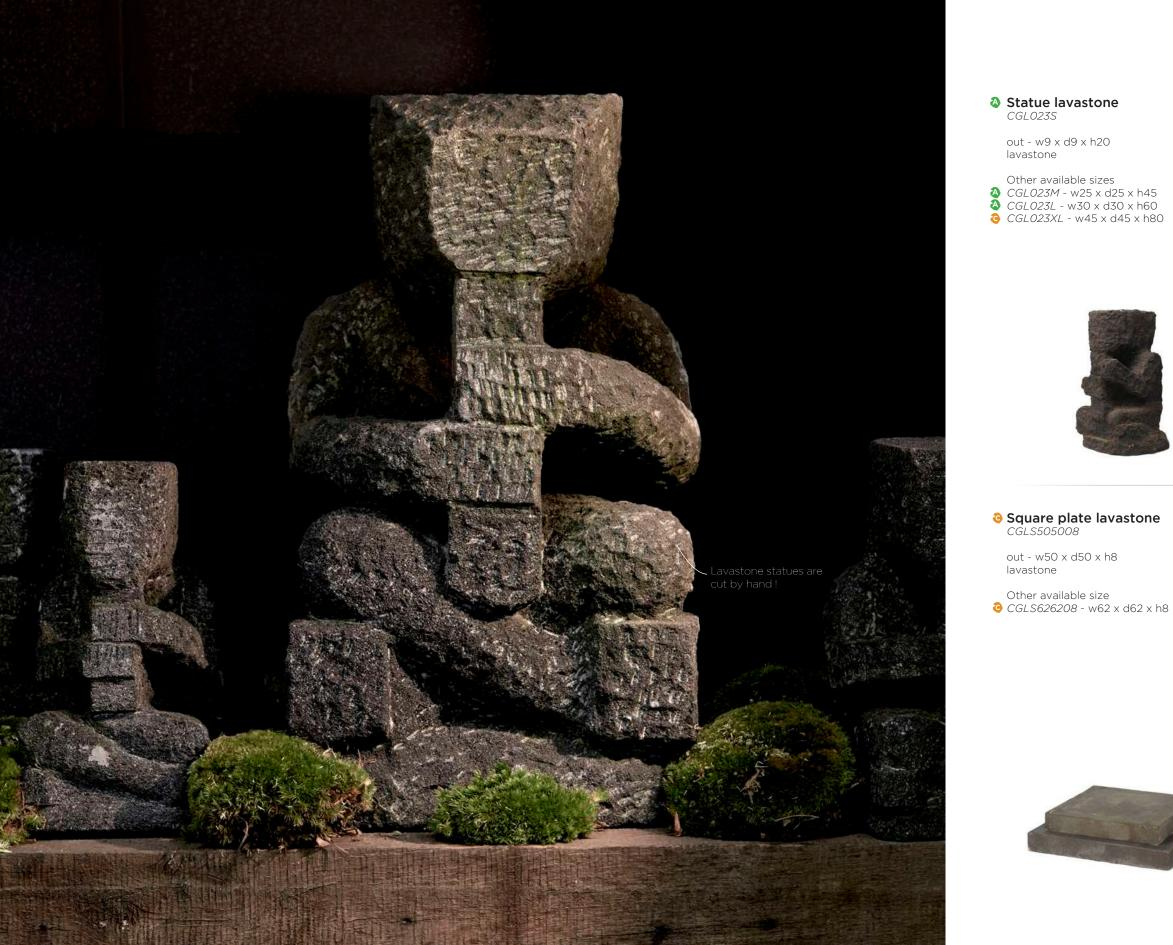


out - w60 x d60 x h100 tea tree

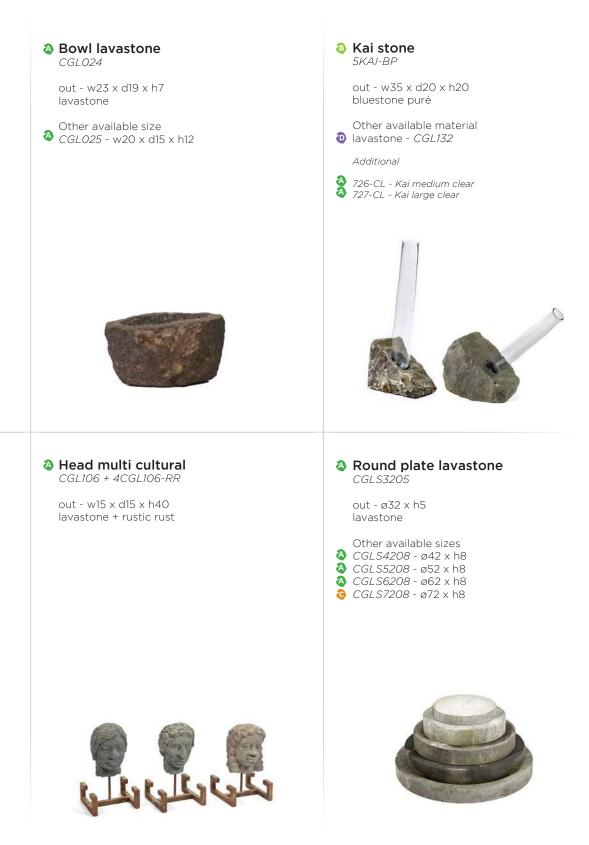
size/shape will vary








#### 5 Décor | Ornaments & More





#### Tuk CGL125

out - w15 x d15 x h20 lavastone

 Other available sizes

 Other available sizes

 CGL126 - w20 x d20 x h30

 CGL130 - w45 x d45 x h60

 CGL131 - w60 x d60 x h70

 CGL129 - w80 x d80 x h100



Pen holder FL475

> out - w15 x d15 x h30 teak root

size/shape will vary



#### 5 Décor | Ornaments & More

#### Plate on 4 feet FL438S

out - ø50 x h23 teak root

Other available size *FL438* - ø60 x h23

🔕 Bowl FL427

> out - ø40 x h20 teak root

size/shape will vary





## Butterfly FL606

out - w20 x d20 x h15 teak root

size/shape will vary

#### Wooden fish FL494

out - w20 x d10 x h20 teak root

Other available sizes *FL495* - w20 x d10 x h30 FL496 - w30 x d10 x h40

also available in blue, turquoise and fumé size/shape will vary









9BF-NT

semi - w85 x d50 x h60 teak root

size/shape will vary

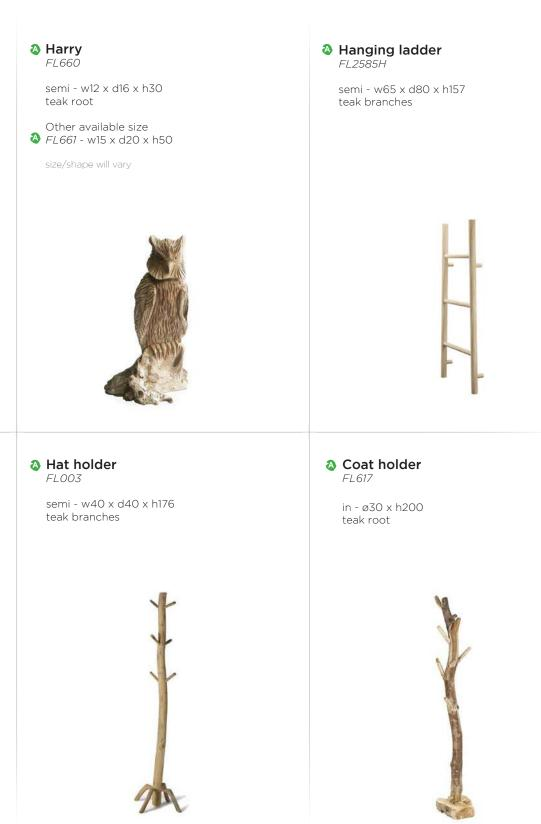


Standing ladder FL2585S

> semi - w65 x d80 x h157 teak branches



### 5 Décor | Ornaments & More





## Tree plate

out - w70 x d70 x h6 teak root

Other available size 🔕 *FL420L* - w50 x d50 x h6

size/shape will vary



Tree stump FL413

> out - ø7 x h10 teak root

Other available sizes **A** *FL400* - ø12 x h8 **G** *FL401* - ø20 x h18 **FL401** - ø20 x h18 🧿 *FL402* - ø30 x h18

size/shape will vary



### 5 Décor | Ornaments & More



in - w6 x d3 x h7 - 1 piece lavastone

Additional Additional FL256-TF - w52 x d7 x h7

to be used as towel hook; size/shape will vary

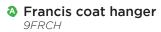


All Heddy stone heads are unique, put them together to make a unique towel holder!



semi - w40 x d2,4 teak branches

size/shape will vary



semi - w40 x d30 x h195 teak original







semi - w47 x d2,4 x h23 teak branches

size/shape will vary







Hanging hat holder FL237

semi - w150 x d7 x h7 teak branches



semi - w184 x d126 x h85 riverstone

size and shape may vary



## 5 Décor | Ornaments & More

## Output State Natural pot CGRNP

semi - w80 x d60 x h35 riverstone

size and shape may vary

Outdoor swing

semi - w53 x d23 x h5 teak & rope



## Vessel bowl CGRVB

semi - w85 x d75 x h40 riverstone

size and shape may vary



Natural bowl
 CGLBWL

semi - ø80 x h30 riverstone

size and shape may vary







Wokkie CGL128

> in - ø30 x h10 steel



Deco basket 33004S

> in - ø20 x h12 abaca

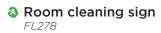
Other available size *33004M -* ø30 x h15



### 5 Décor | Ornaments & More

#### Eau de parfum SEMPREO1

vol. 50 ml unisex





in - ø8 x h1.5 teak root + rope



NEW

Make-up mirror CGL171

> in - w27 x d8 x h35 lavastone & mirror






NEW











Cape point







Onibe





Sovrov

Sofia




Maracaibo panel



Standing Maracaibo



Calla



#### Output State St 4SEAJP-S

in - w80 x d8 x h80 (square)

Other variations

• *4SEAJP-M* - w120 x d8 x h80 (horizontal) **Q** 4SEAJP-L - w120 x d8 x h120 (square) • 4SEAJP-XXL - w160 x d8 x h160 (square)



Onibe 4SEAON-S

in - w80 x d8 x h80 (square)

Other variations

*♦ 4SEAON-M* - w120 x d8 x h80 (horizontal) • 4SEAON-L - w120 x d8 x h120 (square) 4SEAON-XL - w160 x d8 x h120 (horizontal)
 4SEAON-XXL - w160 x d8 x h160 (square)



## 5 Décor | Art

NEW



eli

4SEABE-S

Other variations

in - w80 x d8 x h80 (square)

• *4SEABE-M* - w120 x d8 x h80 (horizontal)


• 4SEABE-XL - w160 x d8 x h120 (horizontal)

**3** 4SEABE-XXL - w160 x d8 x h160 (square)

**Q** 4SEABE-L - w120 x d8 x h120 (square)







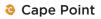
ۏ Sofia 4SEASOF-S

in - w80 x d8 x h80 (square)

Other variations

- • 4SEASOF-L - w120 x d8 x h120 (square)
  - 4SEASOF-XL w160 x d8 x h120 (horizontal)
    4SEASOF-XXL w160 x d8 x h160 (square)





NEW

(NEW)





in - w80 x d8 x h80 (square)

Other variations

- *4SEACP-M* w120 x d8 x h80 (horizontal)
- **Q** 4SEACP-L w120 x d8 x h120 (square)
- **∂** *4SEACP-XL* w160 x d8 x h120 (horizontal)
- **6** *4SEACP-XXL* w160 x d8 x h160 (square)



Sorov 4SEASOVR-S

in - w80 x d8 x h80 (square)

Other variations

- *♦ 4SEASOVR-M* w120 x d8 x h80 (horizontal)
- 4SEASOVR-L w120 x d8 x h120 (square)
- 4SEASOVR-XL w160 x d8 x h120 (horizontal)
  4SEASOVR-XXL w160 x d8 x h160 (square)



NEW

(NEW)



#### ۏ Volta 4SEAVOLT-S

in - w80 x d8 x h80 (square)

Other variations

*4SEAVOLT-M* - w120 x d8 x h80 (horizontal) *4SEAVOLT-L* - w120 x d8 x h120 (square) *4SEAVOLT-XL* - w160 x d8 x h120 (horizontal) *4SEAVOLT-XXL* - w160 x d8 x h160 (square)



Standing Maracaibo 9MAVF018008180-CSCF

in - w18 x d8 x h180 (vertical) teak chainsaw cut fumé

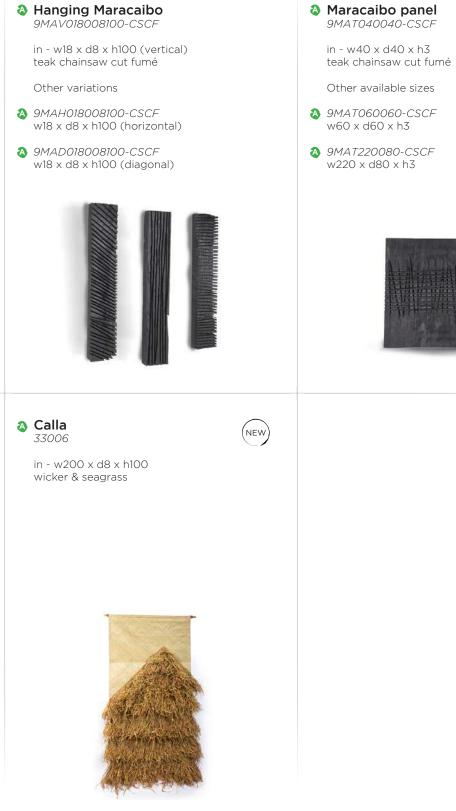
Other variations *9MAHF018008180-CSCF* w18 x d8 x h170 (horizontal)

**&** 9MADF018008180-CSCF w18 x d8 x h170 (diagonal)



#### 5 Décor | Art





















Mirror aged oak





Gotcha mirror

You can choose your own mirror finish to make it even more unique !



Clear

Bronze





Mirror rustic skuduras plain





Mirror irregular

Mirror rustic



Mirror shazam



Gotcha mirror

Gotcha mirror



Mirror bluestone tiré tiré



Mirror Gaudi

All of our mirrors can be made to any size you like ! The sky is the limit ...





Fumé



Antique



Plane (no mirror)



#### Mirror aged oak 4FM080080005-AO

in - w80 x d5 x h80 aged oak

Other available sizes *4FM160080005-A0* w160 x d5 x h80 *4FM180080005-A0* w180 x d5 x h80



**G Mirror irregular** 9FMI082085010-BA

in - w82 x d10 x h85 bare

Other available size 9*FMI100100010-BA* w100 x d10 x h100



#### 5 Décor | Mirrors

## Observe the second s

in - w80 x d5 x h80 skuduras plain

#### O Mirror rustic rust 1FM080080005-RR

in - w80 x d5 x h80 rustic rust



#### O Mirror rustic 9FM080080005

in - w80 x d5 x h80 teak rustic

Other available sizes 9*FM080080010*  9FM080080010
 w80 x d10 x h80
 9FM180080005
 w180 x d5 x h80
 9FM180080010 w180 x d10 x h80



O Mirror Gaudi 4FMG085078005-PAV

> in - w85 x d5 x h78 paprika vintage

shape mirror can vary







#### ۏ Gotcha mirror 9FM200150008-CSC

in - w150 x d200 x h8 teak chainsaw cut



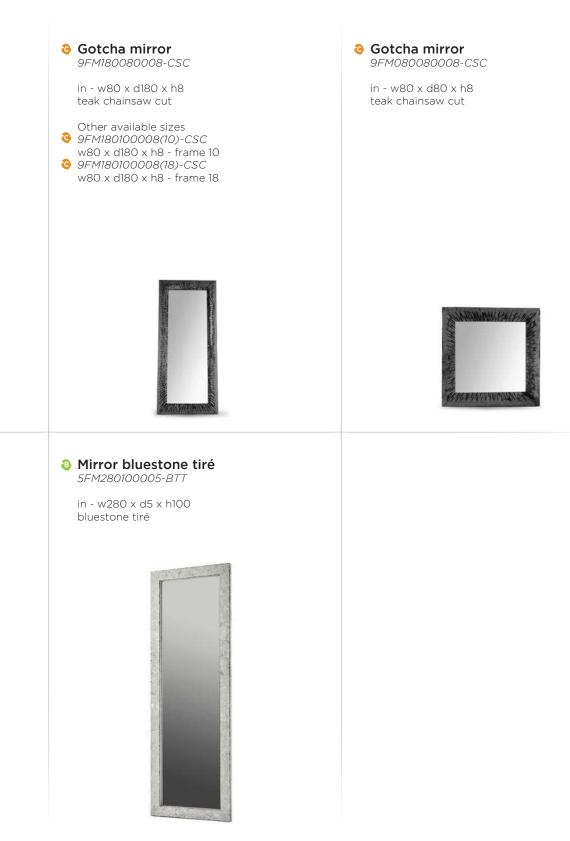
**Omega Series Series Series 3 Omega Series Series** 

in - ø50 x h4 bare

Other available sizes 9*FMSH70-EBE* - ø70 x h4 9*FMSH90-EBE* - ø90 x h4 🧿 *9FMSH105-EBE* - ø105 x h4



#### 5 Décor | Mirrors











Rustic divider single



Bambusa divider horizontal large













Rustic divider double

Branch divider

Santoku divider

Bambusa screen

Bambusa divider horizontal small



Bambusa divider vertical small



Bambusa divider vertical large



Cabang fence horizontal



Cabang fence vertical



## Rustic divider single 9RD

out - w60 x d20 x h180 reclaimed teak



Santoku divider 9SDS

> out - w60 x d20 x h180 bare

Other available size *9SDD* - w100 x d23 x h230



#### 5 Décor | Dividers

#### Rustic divider double 9RDD

out - w100 x d20 x h220 reclaimed teak

#### Branch divider

FL113

semi - w78 x d38 x h200 teak branches



## Bambusa screen 9BAMS100

out - w200 x d1 x h100 bamboo

Other available sizes *BAMS150* - w200 x d1 x h150 *BAMS200* - w200 x d1 x h200




## **Bambusa divider horizontal s.** (NEW)



semi - w60 x d30 x h220 bamboo







#### **Bambusa divider horizontal I.** 9BAMHD100030220

semi - w100 x d30 x h220 bamboo



## **Cabang horizontal fence**

out - w120 x d4 x h100 teak branches

Other available sizes *FL280* - w220 x d1 x h150



#### 5 Décor | Dividers

## NEW

NEW





semi - w60 x d30 x h220 bamboo **Bambusa divider vertical I.** 9BAMVD100030220



semi - w100 x d30 x h220 bamboo



#### **Cabang vertical fence** *FL283*



out - w120 x d4 x h100 teak branches

Other available sizes *FL282* - w220 x d1 x h150







# Décor Pots & Baskets







Square basket high

Cupboard rectangular



Rectangular basket wood



Levi round basket





Cupboard basket

ter Hint

Box with cover



Box with cover high



Umbrella basket









Abaca round basket Millard laundry basket Lyndon wood basket Hubert umbrella basket

Round basket wood



#### Square basket high 30249

semi - w28 x d28 x h33 kubu grey



Box with cover 999051

semi - kubu grey - *set / 4* 

w31 x d21 x h17 w31 x d21 x 117 w52 x d43 x h35 w45 x d36 x h30 w38 x d28 x h23



#### 5 Décor | Pots & Baskets

Cupboard basket 40286-3

w30 x d30 x h20

w45 x d45 x h45

w40 x d40 x h40

semi - kubu grey - *set / 3* 

## Cupboard rectangular 50930-3

semi - kubu grey - *set / 3* 

w40 x d30 x h29 w60 x d45 x h36 w50 x d39 x h30



## Box with cover high

semi - *set / 3* - kubu grey

w32 x d32 x h51 w39 x d39 x h62 w25 x d25 x h40



semi - w55 x d15 x h57 kubu grey

Additional 8301 - low metal pot









#### Rectangular basket wood 61606-2

semi - kubu grey - *set / 2* 

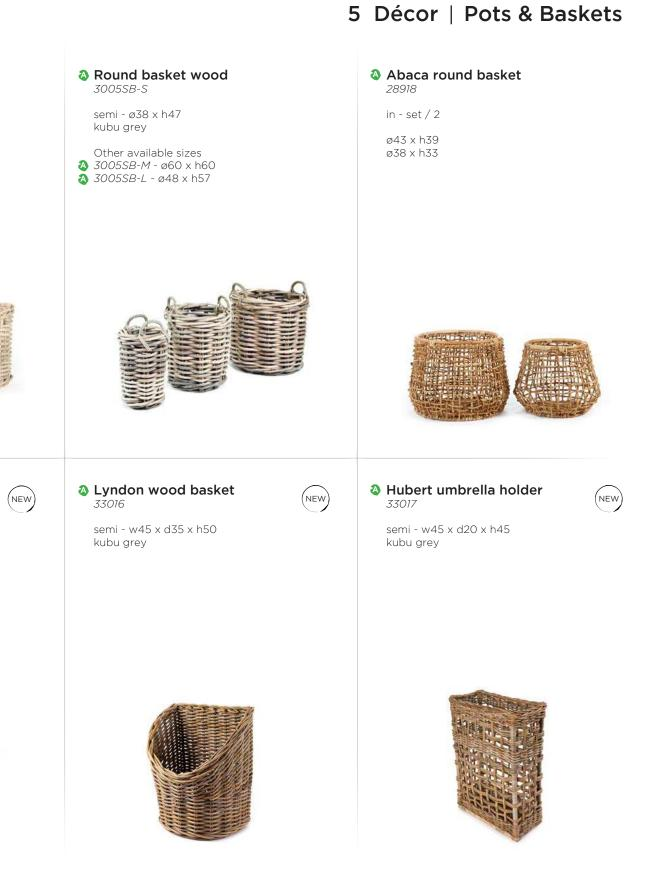
w70 x d40 x h48 w80 x d50 x h54

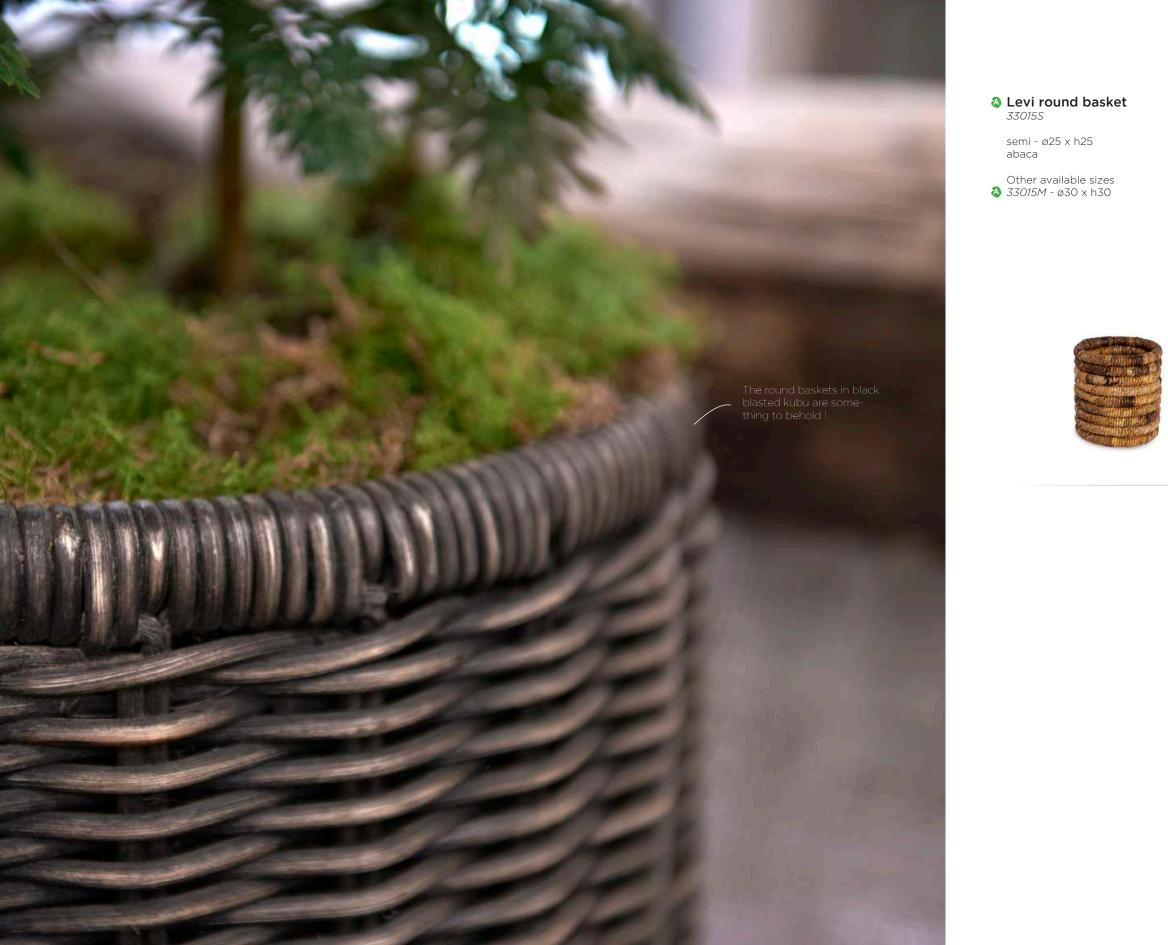



#### Millard laundry basket 33007

semi - w60 x d40 x h30 kubu grey











# Décor X-Mas





X-mas tree glass









X-mas tree

Rudolf

X-mas tree

X-mas tree rustic



#### X-mas tree glass 363-CL

semi - ø13 x h14 clear glass

Other available sizes 365-CL - ø14 x h18 369-CL - ø15 x h22

also available in emerald green



**3** X-mas tree rustic 9XMTS

out - w70 x d20 x h120 teak root

Other available size *9XMTS3D* - w60 x d60 x h100




#### 5 Décor | Xmas

\* for x-mas tree FL233 \*\* for x-mas tree FL234; FL235; FL236

Rudolf 717-CL*	X-mas tree FL233*
semi - ø12 x h20 clear glass	semi - ø10 x h18 teak bark
<ul> <li>Other available sizes</li> <li>390-CL** - ø35 x h48</li> <li>718-CL*** - ø50 x h60</li> <li>* for candle ø4,5 cm and also in emerald green, see page 270-271</li> <li>** for candle ø7 cm , see page 270-271</li> <li>*** for candle ø10 cm, see page 270-271</li> </ul>	Other available sizes FL234 - ø16 x h26 FL235 - ø24 x h48 FL236 - ø32 x h60 Additional CGLXMSS* - lavastone foot CGLXMSL** - lavastone foot * for x-mas tree FL233 ** for x-mas tree FL234; FL235; F
X-mas tree	
out - ø10 x h18 teak root	
Other available sizes FL531 - ø16 x h26 FL532 - ø21 x h40 FL533 - ø24 x h48 FL534 - ø32 x h60	



# Bathroom







Standing towel rack







21 475

Hanging hat holder



Toiletpaper holder



Standing toilet paper holder



Hat holder



Standing ladder



Hanging ladder

Rustic coat hanger



Root coat hanger



Coat holder



Francis



Sink Axel



Sink Jefke



Tissue box abaca



Tissue box riverstone



Mirror with hanger



Adlai paper bin ratan



Filmore paper bin abaca





## Towel rack

semi - w45 x d40 x h100 teak branches

Other available sizes *FL096* - w70 x d40 x h100 *FL006* - w100 x d40 x h100



## A Hanging towel rack

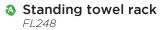
semi - w104 x d6 x h120 teak branches



#### 5 Décor | Bathroom

## Towel rack straight FL122

semi - w100 x d40 x h100 teak branches



semi - w104 x d20 x h120 teak branches



## A Hanging hat holder

semi - w150 x d7 x h7 teak branches






semi - ø22 x h50 kubu grey







Hanging toilet paper holder FL245

semi - w30 x d8 x h20 teak branches

a trade that a state



**O Standing ladder** *FL258S* 

> semi - w65 x d80 x h157 teak branches



#### 5 Décor | Bathroom

## Standing toilet paper holder *FL246*

semi - w45 x d20 x h60 teak branches



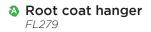
semi - w65 x d80 x h157 teak branches



#### Rustic coat hanger FL249

semi - w40 x d2-4 teak branches

size/shape will vary





semi - w47 x d2,4 x h23 teak branches

size/shape will vary









semi - w44 x d2 x h23 cl & rope

size/shape will vary



Section 2017 Secti

semi - w40 x d30 x h195 teak original



#### 5 Décor | Bathroom



## A Hat holder

semi - w40 x d40 x h176 teak branches



Sink Axel CGRSA045036015

> out - w45 x d36 x h15 riverstone

Other available size Other available size CGRSA071051025 - w71 x d51 x h25



in - ø30 x h200 teak root



Sink Jefke CGRSJ070055020

> out - w70 x d55 x h20 riverstone







#### Sink Sclype 55INK070040015-BSL

out - w70 x d40 x h15 bluestone



#### Mirror with hanger 33018

semi - w100 x d5 x h180 rattan & mirror

size/shape will vary



#### 5 Décor | Bathroom



NEW



NEW

in - square - w15 x d15 x h15 abaca

Other available size *33010* - w15 x d25 x h8

#### Tissue box riverstone CGLTBS



in - square - w15 x d15 x h15 riverstone

Other available size *CGLTBR* - w15 x d25 x h8





Adlai paper bin ratan 330085



semi - ø24 x h28 rattan peel

Other available sizes 33008M - ø30 x h34

Fits Brabantia bins **(**311888 & 181467)

## Silmore paper bin abaca 33009S



semi - ø24 x h28 abaca

Other available sizes *33009M* - ø30 x h34

Fits Brabantia bins **(**311888 & 181467)













Fire basket pyro

Fir



Fire basket Loris small

ket Iall









Fire basket

Fire pit with grill

Wira round

Wira conic



Fire basket Loris wide



Fire basket Loris torch



## Fire basket pyro 1FBPR040050-RR

- out ø40 x h50 rustic rust
- Other available size *IFBPR065065-RR* ø65 x h65



Wira round 1WIRAR036060-RR

> out - ø36 x h60 rustic rust

Other available sizes *WIRAR080020-RR - ø*80 x h20 *WIRAR057090-RR - ø*57 x h90



### 5 Décor | Fire Pits



out - ø65 x h55 rustic rust

Other available size *IFBT070095-RR - ø*70 x h95

Additional

IFBFOW070070010-RR - w70 x d70 x h10 foot fire basket on wheels



Fire pit with grill 1FIP100150-RR

out - ø100 x h150 rustic rust

Also available

- ire pit bottom *1FIPB100150-RR* ø100 x h20
   fire pit grill *1FIPG100150-RR* ø50 x h30
   fire pit mesh *1FIPM100150-RR* ø100 x h40
   fire pit top *1FIPT100150-RR* ø60 x h80



Wira conic

1WIRAC050060-RR

out - ø50 x h60 rustic rust

Other available sizes *1WIRAC090020-RR - ø*90 x h20 *1WIRAC077090-RR - ø*77 x h90





#### Fire basket Loris small 1FBLS055066-RR

out - ø55 x h66 rustic rust



5 Décor | Fire Pits



#### Fire basket Loris wide 1FBLW120055-RR

NEW

out - ø120 x h55 rustic rust Fire basket Loris torch 1FBLT0950130-RR



out - ø95 x h130 rustic rust













Palm pot wax 60 & 100

Palm pot wax 120



Tongue planter



Romelu copper





Basket rectangular wood











Palm pot wax 180

Palm pot 60 & 100

Palm pot 120

Palm pot 180



Yoshi planter

Planter



Square planter teak



Rustic planter



Round planter copper



Chip



Round basket multi color



Romelu rattan



Round planter



Basket round wood



Square planter



Iron basket with chain



Hanging trog planter



Bob planter



Romelu stone



#### Palm pot 60 9BP60

semi - ø68 x h60 palm

Other available size *9BP100* - ø60 x h100



Palm pot wax 9BP60-WAX

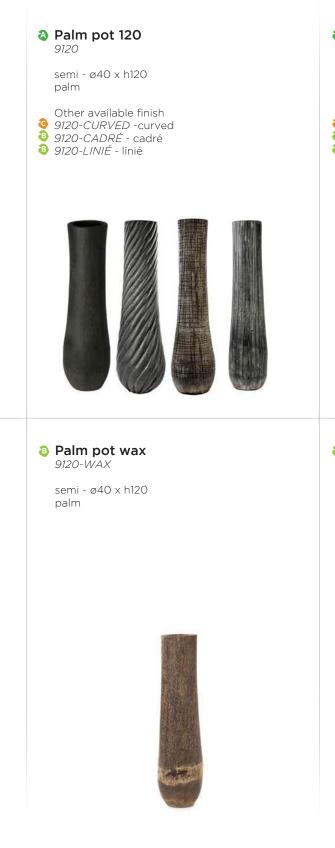
semi - ø68 x h60 palm

Other available size *9BP100-WAX* - ø60 x h100





## 5 Décor | Planters



## Palm pot 180 9180

semi - ø50 x h180 palm

Other available finish 9180-CURVED - curved 9180-CADRÉ - cadré 9180-LINIÉ - linié



Palm pot wax 9180-WAX

semi - ø50 x h180 palm





## Tongue planter CGTPL28 riverstone semi - w28 x d17 x h3 Other available sizes CGTPL34 - w34 x d21 x h3 CGTPL38 - w38 x d23 x h3 CGTPL45 - w45 x d30 x h3 CGTPL58 - w58 x d35 x h3

Square planter teak 9PL080100-NT

out - w80 x d80 x h100 natural teak

Other available size <sup>©</sup> 9PL090066-NT - w90 x d90 x h66



### 5 Décor | Planters

## Souther Floog-F

kievits fumé semi - w40 x d40 x h20

Available in natural wax

## Planter 9PL030030-NT

out - w30 x d30 x h30 natural teak

Other available sizes 9 *PL040040-NT* - w40 x d40 x h40 9 *PL050050-NT* - w50 x d50 x h50 9 *PL060060-NT* - w60 x d60 x h60





## Rustic planter 9RPL030030

out - w30 x d30 x h30 teak rustic

Other available sizes *9RPL040040* - w40 x d40 x h40 *9RPL050050* - w50 x d50 x h50 *9RPL060060* - w60 x d60 x h60

## Round planter copper *9RP080130-BAC*

out - ø80 x h130 bare with copper







#### 8 Romelu copper 9R0040034-BAC

out - ø40 x h34 bare with copper

Other available sizes *9RO080069-BAC* - ø80 x h69 *9RO120104-BAC* - ø120 x h104



#### A Romelu rattan 21959

semi - ø20 x h18 pulut grey

Other available sizes 21958 - ø32 x h28 21957 - ø45 x h39 21953 - ø50 x h43 21956 - ø60 x h52 21956 - ø60 x h69 21954 - ø100 x h86 21954 - ø100 x h86 21955 - ø120 x h103



#### 5 Décor | Planters



semi - w15 x d15 x h6 teak root

Other available sizes  $A FL627 - w15 \times d15 \times h11$   $A FL628 - w40 \times d15 \times h11$   $A FL632 - w50 \times d15 \times h6$   $A FL630 - w50 \times d20 \times h11$   $A FL633 - w50 \times d22 \times h6$   $A FL629 - w50 \times d22 \times h11$   $A FL631 - w50 \times d47 \times h11$ 



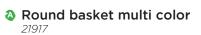
## Round planter 61603-S

semi - ø31 x h17 kubu grey

Other available sizes 61603-M - ø41 x h18 61603-L - ø85 x h18







semi - ø60 x h60 CL multi color



## Round basket wood 3005SB-S

semi - ø38 x h47 kubu grey

Other available sizes **3** 3005SB-M - ø47 x h54 **3** 3005SB-L - ø60 x h60



#### Basket rectangular wood 61606-2

semi - kubu grey - set / 2

w70 x d40 x h48 w80 x d50 x h54



#### 8 Hanging trog planter 11B500060042-RR

semi - w500 x d60 x h42 rustic rust

Other available size *1/18635060042-RR -* w635 x d60 x h42

100% customizable, with irrigation system



#### 5 Décor | Planters



## Square planter 61608-S

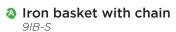
semi - w48 x d48 x h45 kubu grey



## Bob planter CGL144

out - ø30 x h22 lavastone

Other available sizes CGL145 - ø40 x h30 CGL146 - ø60 x h45 CGL147 - ø120 x h90



semi - ø25 x h32 rustic rust

Other available sizes *Other available sizes Other available sizes* 



Romelu stone
 CGRPR016015

out - ø16 x h15 riverstone

	Other available sizes	
A	<i>CGRPR030026</i> - ø30 x h26	
A	<i>CGRPR040035</i> - ø40 x h35	
A	<i>CGRPR060055</i> - ø60 x h55	











## Textiles Plaids & Pillows







Plaid Moonga fringe











Plaid Indicolite striped fringe

Plaid Obsidian fringe

Woven pillow

Deco pillow soufflé

Deco pillow



Plaid Moonga fringe PLAID140100-MOFR

> in - w140 x d3 x h100 linen



Woven pillow 33013

> in - w50 x d10 x h50 seagrass



#### 6 Fabrics | Plaids & Pillows

#### Plaid Indicolite striped fringe PLAID140100-INSTFR



in - w140 x d3 x h100 linen

NEW

NEW

#### Plaid Obsidian fringe PLAID140100-OBFR



NEW

in - w140 x d3 x h100 linen





Beco pillow soufflé DPS4040

in - w40 x d10 x h40

Other available size

DPS4545 - w45 x d10 x h45
 DPS5050 - w50 x d10 x h50
 DPS6060 - w60 x d10 x h60

Fabric of your choice, see our

material catalog for options.



#### Deco pillow DPZ4040

in - w40 x d10 x h40

Other available size DPZ5050 - w50 x d10 x h50 DPZ6060 - w60 x d10 x h60 DPZ7035 - w70 x d10 x h35

Fabric of your choice, see our material catalog for options.







## Textiles Table Linen



Hama black placemat





Eretz fringe natural napkin



Hama natural tea towel









Hama grey placemat



Hama off white placemat



Eretz fringe natural tablecloth



Noga black tablecloth



Hama off white tablecloth



Eretz black napkin

Hama off white napkin



Hama natural napkin



Noga black napkin



Hama natural tea towel



#### Hama black placemat LIPL035050-HANB

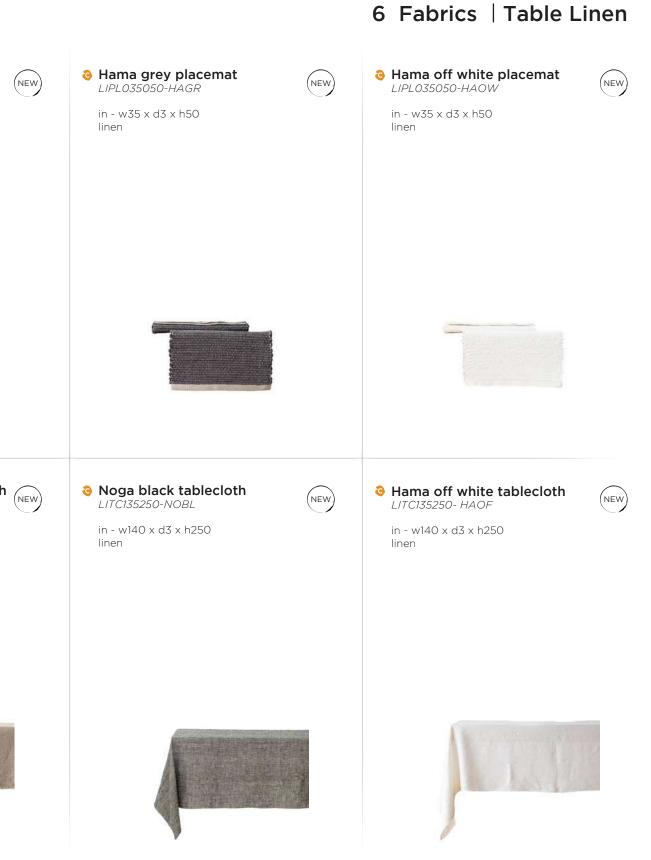
in - w35 x d3 x h50 linen



## **6 Eretz fringe natural tablecloth**

in - w140 x d3 x h250 linen





#### 419



## **Eretz fringe natural napkin** *LINA042042-ERFRNA*

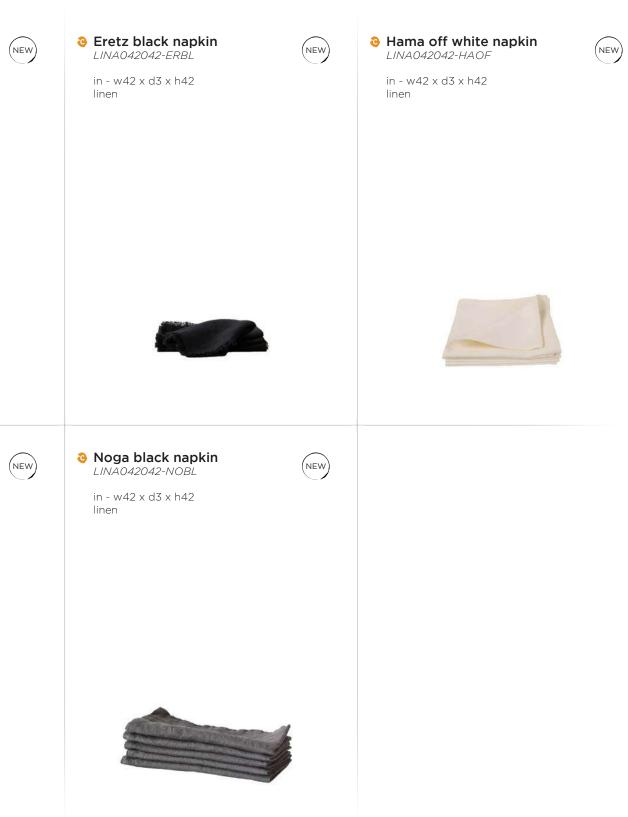
in - w42 x d3 x h42 linen



Hama natural napkin LINA042042-HANA

in - w42 x d3 x h42 linen





6 Fabrics | Table Linen

421



**Hama natural tea towel** 

in - w47 x d3 x h70 linen - set of 2





## NEW





in - w47 x d3 x h70 linen - set of 2







# **Bathroom Linen**





Hama noga black hand towel



Tzedek silver hand towel



Madim birch hand towel



Hama noga black bath towel





Tzedek silver bath towel

Madim birch bath towel



#### **6 Hama Noga black hand towel** LIHT042070- NOBL

in - w42 x d3 x h70 linen - set of 2

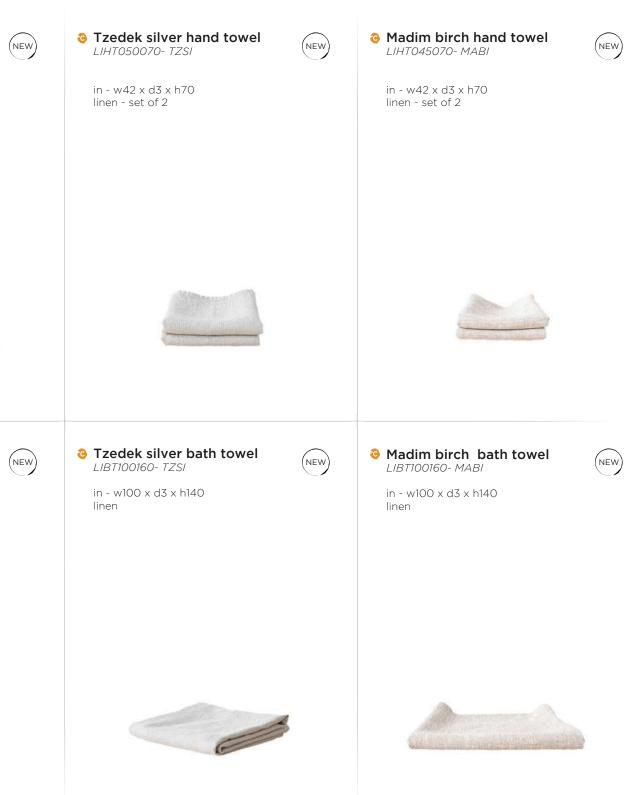


#### Hama Noga black bath towel LIBT100140- NOBL

in - w100 x d3 x h140 linen



## 6 Fabrics | Bathroom Linen





## Kitchen & Dining





Pinok



Martini



Margarita

Wine Glass High



0

1

Limoncello

it it





12 . 13 Renato





Zion cup Grey Matte



Champagne Coupe

S 17 and the second

Wine Glass Low

Champagne

Milva

Brandy

210



Helena shot Clear





00 Helena shot Clear Snow



Helena shot Crackle





Helena cup Clear Snow



Helena cup Crackle



Whiskey cracked





Benedictus



Tess

Clear



Ben



Zion cup

Clear



Zion cup





Zion cup Crackle

Zion cup Grey

Zion cup Grey Snow





434

Zion cup on foot

M 













white



Zion cup with handle black



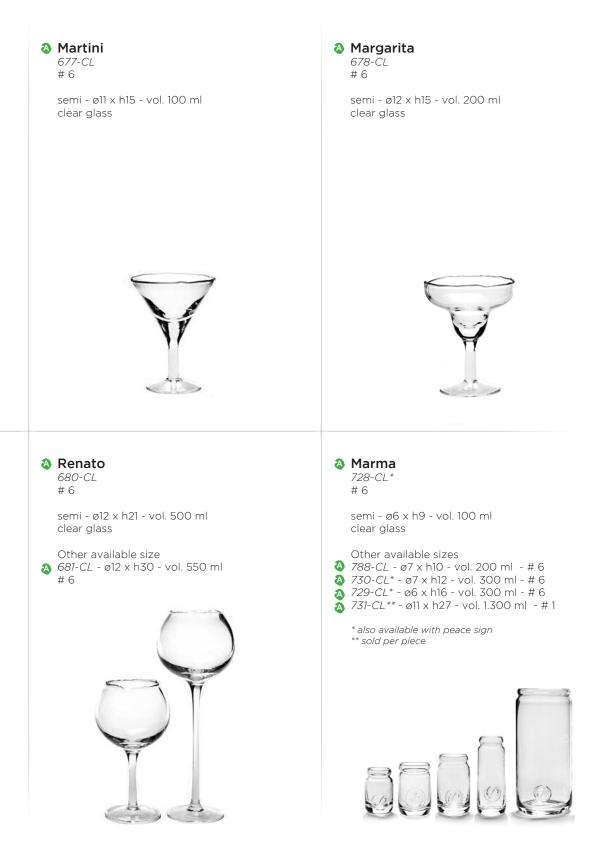
semi - ø12 x h12 - vol. 200 ml clear glass



Limoncello 679-CL # 6

semi - ø6 x h18 - vol. 50 ml clear glass









semi - ø9 x h15 - vol. 150 ml clear glass

Other available finishes 2795-CR - clear glass cracked 2795-SN - clear glass snow



Champagne 332M-CL # 6

> semi - ø7 x h25- vol. 100 ml clear glass

Other available size *332L-CL* - ø8 x h30 - vol. 200 ml # 6



Wine glass low 796-CL # 6	Wine glass high 797-CL # 6
semi - ø9,5 x h20 - vol. 350 ml clear glass	semi - ø10 x h25 - vol. 500 ml clear glass
Other available finishes3796-CR - clear glass cracked3796-SN - clear glass snow	Other available finishesImage: Total stateImage: T
Milva 672-CL # 6	Brandy 675-CL # 6
semi - ø12 x h10 - vol. 600 ml clear glass	semi - ø12 x h15 - vol. 700 ml clear glass
Other available size <i>673-CL</i> - ø12 x h14 - vol. 550 ml on foot # 6	Other available size 676-CL - ø14 x h17 - vol. 1.000 ml # 6



#### Helena shot clear 902-CL # 6

semi - ø5 x h5 - vol. 20 ml clear glass

Other available size 843-CL - ø6 x h7 - vol. 70 ml - # 6



Helena shot crackle 902-CR # 6

> semi - ø5 x h5 - vol. 20 ml clear crackle glass

Other available size 843-CR - ø6 x h7 - vol. 70 ml - # 6





#### 4 Helena cup crackle

761-CR # 6

semi - ø8 x h8 - vol. 200 ml clear crackle glass




Benedictus 816-CL # 6

> semi - ø10 x h15 - vol. 330 ml clear glass



Our Whiskey cracked glasses make each sip a bit better.





#### Zion cup clear 910-CL #6

semi - ø5 x h55 - vol. 45 ml clear glass

Other available sizes 2798-CL - ø6 x h6 - vol. 50 ml - # 6 798-CL - ø6 x h6 - vol. 50 ml - # 6
799-CL - ø8 x h6 - vol. 100 ml - # 6
818-CL - ø6,5 x h7 - vol. 120 ml - # 6
801-CL - ø8 x h8 - vol. 150 ml - # 6
800-CL - ø6,5 x h10 - vol. 100 ml - # 6
802-CL - ø8 x h12 - vol. 250 ml - # 6
803-CL - ø7 x h13 - vol. 400 ml - # 6 ♦ 817-CL - ø8 x h16 - vol. 370 ml - # 6



Zion cup crackle

910-CR #6

semi - ø5 x h55 - vol. 45 ml clear crackled glass

Other available sizes 798-CR - ø6 x h6 - vol. 50 ml - # 6 798-CR - Ø8 x h6 - vol. 50 ml - # 6
799-CR - Ø8 x h6 - vol. 100 ml - # 6
818-CR - Ø6,5 x h7 - vol. 120 ml - # 6
801-CR - Ø8 x h8 - vol. 150 ml - # 6 807-CR - Ø8 x 118 - Vol. 150 fml - # 6
800-CR - Ø6,5 x h10 - vol. 100 ml - # 6
802-CR - Ø8 x h12 - vol. 250 ml - # 6
803-CR - Ø7 x h13 - vol. 400 ml - # 6 ♦ 817-CR - ø8 x h16 - vol. 370 ml - # 6



## 7 Kitchen & Tableware | Glasses Cups & Mugs

#### Zion cup clear matte

910-CLMT #6

semi - ø5 x h55 - vol. 45 ml clear matte glass

- Other available sizes 798-CLMT ø6 x h6 vol. 50 ml # 6 799-CLMT ø8 x h6 vol. 100 ml # 6 818-CLMT ø6,5 x h7 vol. 120 ml # 6 801-CLMT ø8 x h8 vol. 150 ml # 6 800-CLMT ø6,5 x h10 vol. 100 ml # 6 802-CLMT ø8 x h12 vol. 250 ml # 6 803-CLMT ø7 x h13 vol. 400 ml # 6
- & 817-CLMT ø8 x h16 vol. 370 ml # 6

### Zion cup clear snow

910-SNCL #6

semi - ø5 x h55 - vol. 45 ml clear snow glass

Other available sizes 798-SNCL - Ø6 x h6 - vol. 50 ml - # 6 799-SNCL - Ø8 x h6 - vol. 100 ml - # 6 818-SNCL - Ø6,5 x h7 - vol. 120 ml - # 6 801-SNCL - Ø8 x h8 - vol. 150 ml - # 6 800-SNCL - ø6,5 x h10 - vol. 100 ml - # 6 & 802-SNCL - ø8 x h12 - vol. 250 ml - # 6 3 803-SNCL - Ø7 x h13 - vol. 400 ml - # 6 ♦ 817-SNCL - ø8 x h16 - vol. 370 ml - # 6

# 

# Sion cup grey

#6

semi - ø5 x h55 - vol. 45 ml grey clear glass

Other available sizes Other available sizes 798-GR - ø6 x h6 - vol. 50 ml - # 6 799-GR - ø8 x h6 - vol. 100 ml - # 6 818-GR - ø6,5 x h7 - vol. 120 ml - # 6 801-GR - ø8 x h8 - vol. 150 ml - # 6 800-GR - ø6,5 x h10 - vol. 100 ml - # 6 802-GR - ø8 x h12 - vol. 250 ml - # 6 803-GR - ø7 x h13 - vol. 400 ml - # 6 817-GR - ø8 x h16 - vol. 370 ml - # 6



#### 2 Zion cup grey snow 910-SNGR

#6

semi - ø5 x h55 - vol. 45 ml grey snow glass

Other available sizes 798-SNGR - ø6 x h6 - vol. 50 ml - # 6 798-SNGR - ø6 x h6 - vol. 50 ml - # 6
799-SNGR - ø8 x h6 - vol. 100 ml - # 6
818-SNGR - ø6,5 x h7 - vol. 120 ml - # 6
801-SNGR - ø6,5 x h10 - vol. 100 ml - # 6
802-SNGR - ø6,5 x h10 - vol. 250 ml - # 6
803-SNGR - ø8 x h12 - vol. 250 ml - # 6
803-SNGR - ø7 x h13 - vol. 400 ml - # 6
817-SNGR - ø8 x h16 - vol. 370 ml - # 6







## Zion cup grey matte 910-GRMT #6

semi - ø5 x h55 - vol. 45 ml grey matte glass



**Zion cup with handle white** *PP039-WH* #4

in - ø8 x h6 stoneware

Other available sizes PP040-WH - ø9 x h8 PP041-WH - ø8,5 x h12 PP042-WH - ø13 x h8



<ul> <li>Zion cup white <i>PP021-WH</i> # 4 in - ø6 x h6 stoneware white Other available sizes <i>PP022-WH</i> - ø8 x h6 <i>PP011-WH</i> - ø9 x h8 <i>PP012-WH</i> - ø8 x h12         </li> </ul>	<ul> <li>Zion cup black <i>PPO21-BL</i> # 4 in - ø6 x h6 stoneware black Other available sizes <i>PPO22-BL</i> - ø8 x h6 <i>PPO11-BL</i> - ø9 x h8 <i>PPO12-BL</i> - ø8 x h12         </li> </ul>
<ul> <li>Zion cup with handle white <i>PP039-BL</i> # 4 in - ø8 x h6 stoneware Other available sizes <i>PP040-BL</i> - ø9 x h8 <i>PP041-BL</i> - ø8,5 x h12 <i>PP042-BL</i> - ø13 x h8         </li> </ul>	



# Kitchen & Tableware Jugs & Carafes







Nick



Carafe

Flez





Persa

Persa





Persa carafe





Edward carafe

Bistro carafe



Edmond



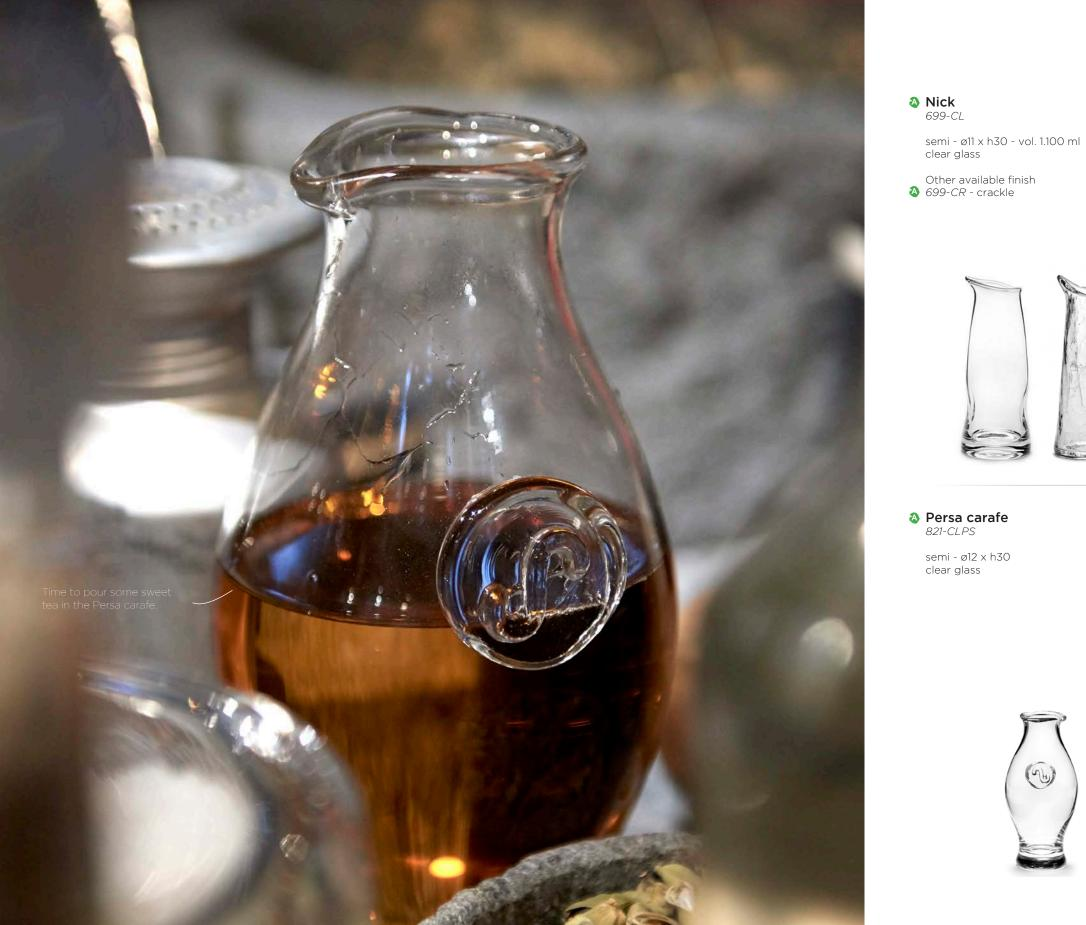
Romeo





Helena carafe

Zion carafe



clear glass

Other available finish 699-CR - crackle



Persa carafe 821-CLPS

semi - ø12 x h30



# 7 Kitchen & Tableware | Jugs & Carafes





#### Carafe . 153-CL

semi - ø17 x h12 - vol. 600 ml clear glass



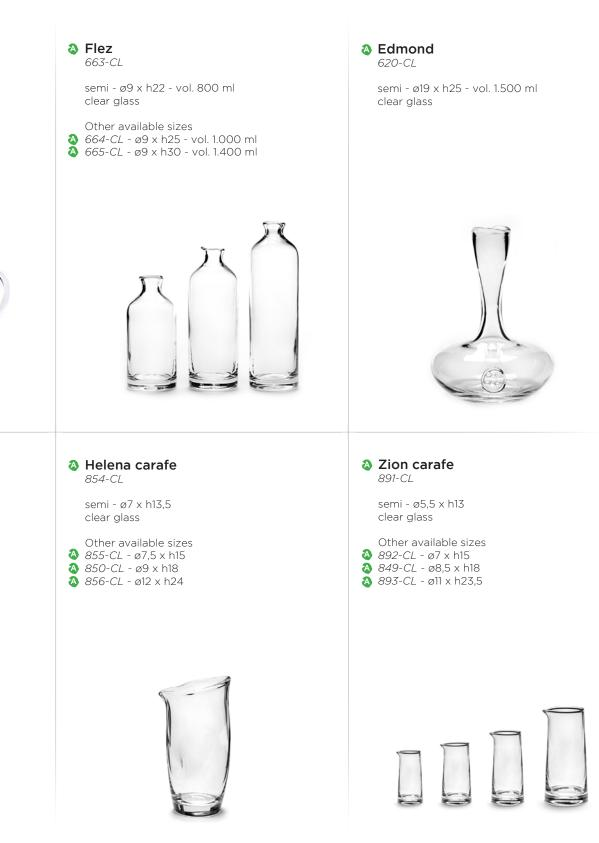
🔕 Romeo 686-CL

> semi - ø12 x h50 clear glass

Additional A 4BSW - bottle stop wood



## 7 Kitchen & Tableware | Jugs & Carafes























Round tray lombok

Top bluestone antique

Helena plate riverstone Bob plate riverstone

Shot plate

Round plate lavastone

Bob plate flat white



Canbowla square





Roddy bowl



Tucson plate



Tampa bowl





----

Zion bowl white



Toledo plate

Canbowla rectangular



Tulsa bowl



Gabby serving board

Canbowla round

Plate with rope



Plate round root





Helena bowl

clear



Saucer



Tray

Oval server

Egg plate with rope set/2



Plate teak

Romelu bowl



Reagan bowl



Jorgen





Franklin oval bowl

Fruit bowl



Tray basket













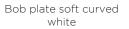


Theodore big bowl

458







white





Bob plate soft curved black



Bob plate high curved black



Zen bowl white



Helena plate white



Zion bowl black



Zen bowl

black



Helena plate black



Helena bowl clear matte



Helena bowl grey matte



Helena bowl grey



Cis punch bowl



Zion punch bowl



Max



Breakfast



Bob with lid



Bob with lid low



Bob with lid high



## Round tray lombok 61411-2

semi - kubu - set / 2

ø43 x h9 ø49 x h10

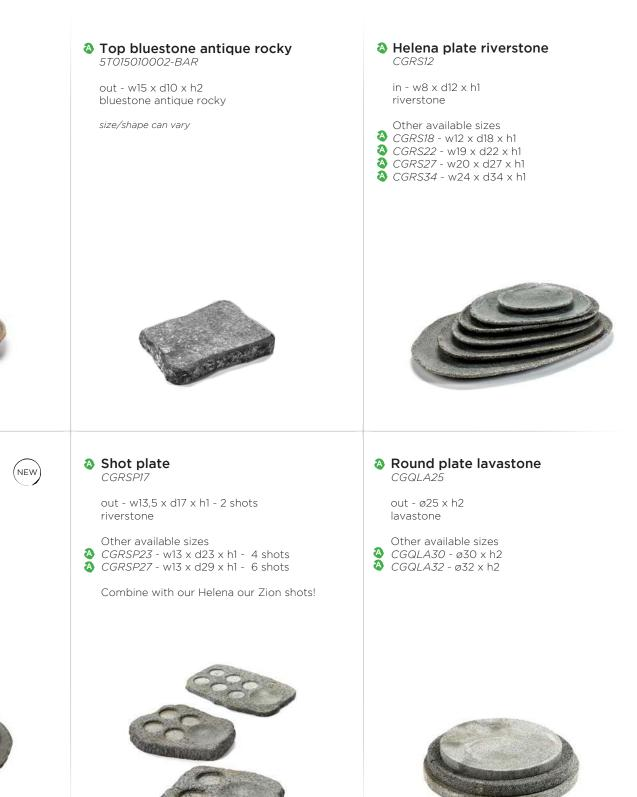


#### Bob plate riverstone CGRSB13

in - ø13 x h2 riverstone

Other available sizes		
2	<i>CGRSB18</i> - ø18 x h2	
a	<i>CGRSB22</i> - ø22 x h2	
8	<i>CGRSB27</i> - ø27 x h2	
8	<i>CGRSB32</i> - ø32 x h2	







## Canbowla square

out - w12 x d12 x h6 teak root

Other available sizes *FL522* - w18 x d18 x h6 *FL523* - w28 x d28 x h6

size/shape will vary



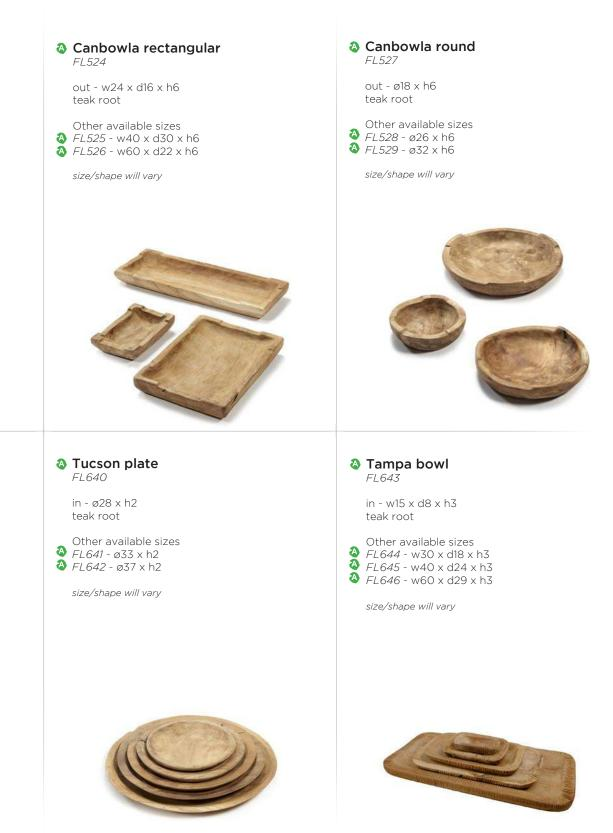
Roddy bowl FL647

> in - ø20 x h5 teak root

Other available sizes *FL648* - ø24 x h5 *FL649* - ø28 x h5 *FL650* - ø32 x h5 *FL651* - ø37 x h5

size/shape will vary







# Toledo plate FL662

in - ø18 x h3 teak root

Other available sizes *FL663 -* ø25 x h3 *FL664 -* ø32 x h3

size/shape will vary



Plate with rope FL184

> out - w12 x d12 x h10 teak branches

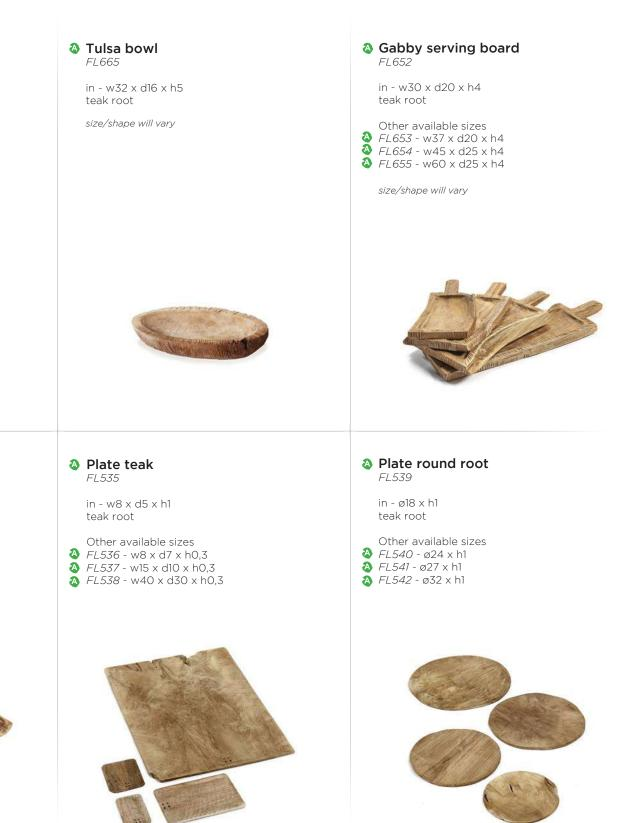
 Other available sizes

 Image: Arrow Strain Strain

set / 2

size/shape will vary







Saucer FL505

> out - ø14 x h2 teak root

size/shape will vary



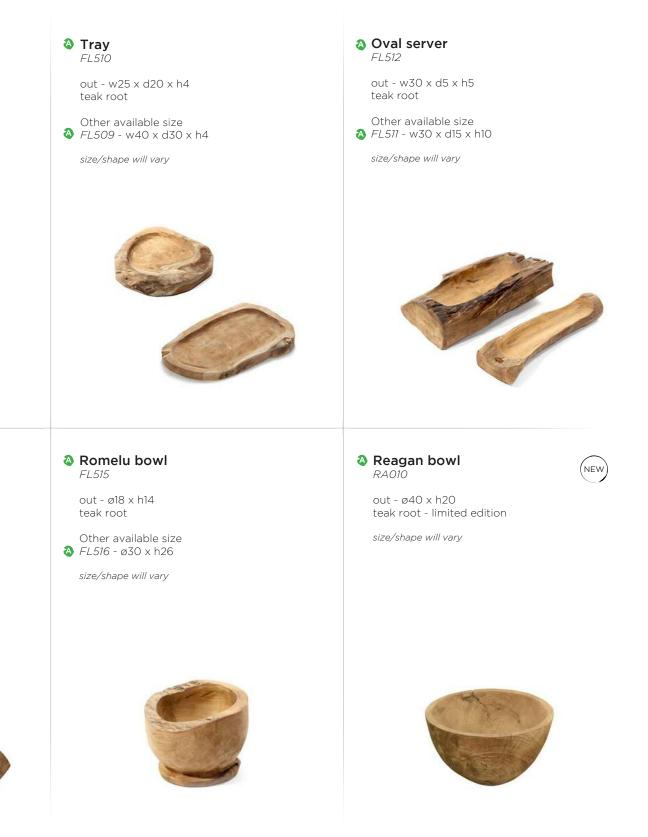
#### Egg plate with rope set/2 FL189

out - w12 x d20 x h50 teak root

Other available size *FL190* - w12 x d25 x h50 *FL191* - w12 x d35 x h50 *FL192* - w12 x d50 x h50 *FL193* - w12 x d70 x h50

size/shape will vary







### Franklin oval bowl RA008

out - w25 x d60 x h25 teak root - limited edition

size/shape will vary



Tray basket

in - w45 x d27 x h8 rattan



# 7 Kitchen & Tableware | Plates, Bowls & Trays



NEW

#### Theodore big bowl RA009

out - ø60 x h15 teak root - limited edition

size/shape will vary



# Servit bowl AJ908



469

out - w40 x d40 x h30 teak root

size/shape will vary







Bob plate flat white PP029-WH # 4

in - ø13 x h1,5 stoneware

 Other available sizes

 PP001-WH - ø18 x h1,5

 PP002-WH - ø24 x h1,5

 PP003-WH - ø27 x h1,5

 PP004-WH - ø32 x h1,5

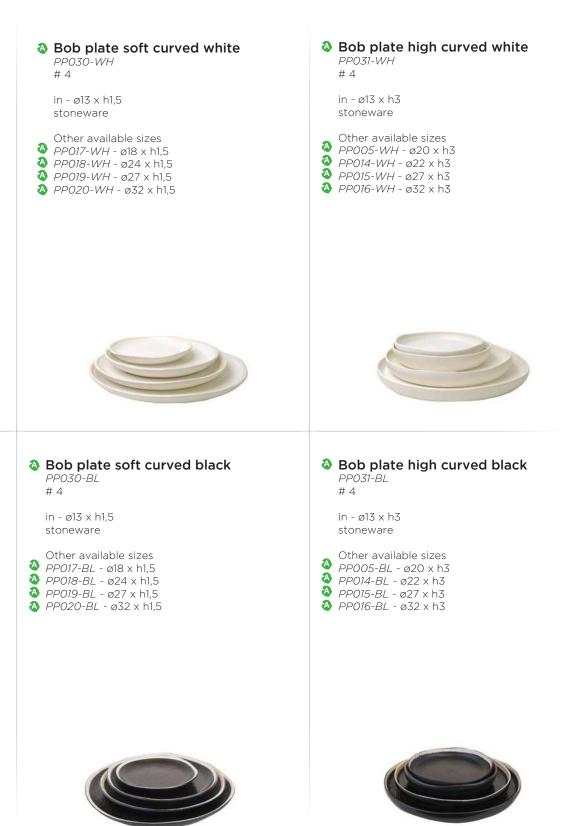


Bob plate flat black PP029-BL # 4

> in - ø13 x h1,5 stoneware

Other available sizes PP001-BL - ø18 x h1,5 PP002-BL - ø24 x h1,5 PP003-BL - ø27 x h1,5 PP004-BL - ø32 x h1,5







#### Zion bowl white PP006-WH # 4

in - ø8 x h4 stoneware

Other available sizes PP025-WH - ø12 x h6 PP007-WH - ø12 x h4 PP013-WH - ø13,5 x h5 PP016-WH - ø26 x h8 PP008-WH - ø16 x h10 PP023-WH - ø17 x h5 PP024-WH - ø20 x h5 PP027-WH - ø20 x h8 PP028-WH - ø25 x h8 PP009-WH - ø25 x h14 PP010-WH - ø34 x h8

Zion bowl black PP006-BL # 4

in - ø8 x h4 stoneware

Other available sizes *PP025-BL* - ø12 x h6 *PP007-BL* - ø12 x h4 *PP013-BL* - ø13,5 x h5 *PP026-BL* - ø16 x h8 *PP008-BL* - ø16 x h10 *PP023-BL* - ø17 x h5 *PP024-BL* - ø20 x h5 *PP027-BL* - ø20 x h8 *PP028-BL* - ø25 x h8 *PP009-BL* - ø25 x h14 *PP010-BL* - ø34 x h8



Zen bowl white PP035-WH # 4	NEW	Helena plate white PP043-WH # 6	NEW
in - ø13 x h6,5 stoneware		in - w8 x d12 x h1.5 stoneware	
Other available sizes <i>PP038-WH</i> - ø16 x h8 <i>PP036-WH</i> - ø19,5 x h9,5 <i>PP037-WH</i> - ø26 x h13		Other available sizes PP044-WH - w18 x d12 x h1,5 PP045-WH - w27 x d20 x h1,5 PP046-WH- w34 x d24 x h1,5 PP047-WH- w42 x d27 x h1,5	
Zen bowl	NEW	Helena plate black PP043-BL # 6	NEW
in - ø13 x h6,5 stoneware		in - w8 x d12 x h1.5 stoneware	
Other available sizes <i>PP038-BL</i> - ø16 x h8 <i>PP036-BL</i> - ø19,5 x h9,5 <i>PP037-BL</i> - ø26 x h13		Other available sizes PP044-BL -w18 x d12 x h1,5 PP045-BL - w27 x d20 x h1,5 PP046-BL- w34 x d24 x h1,5 PP047-BL- w42 x d27 x h1,5	



Helena bowl clear 764-CL # 6

> semi - ø9 x h4 clear glass

Other available sizes 2 765-CL - ø15 x h5 2 896-CL - ø16 x h6 2 766-CL - ø17 x h5 3 897-CL - ø20 x h6 3 898-CL - ø20 x h9 3 845-CL - ø28 x h6 3 899-CL - ø28 x h9

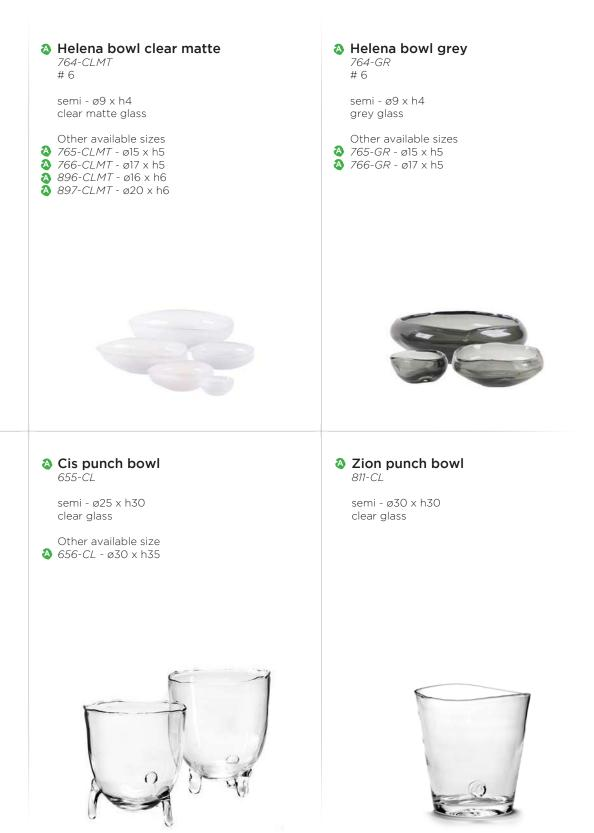


Helena bowl grey matte 764-GRMT # 6

semi - ø9 x h4 grey matte glass

Other available sizes **2** 765-GRMT - ø15 x h5 **3** 896-GRMT - ø16 x h6 **3** 766-GRMT - ø17 x h5 **3** 897-GRMT - ø20 x h6 **3** 899-GRMT - ø28 x h9







# e standford

any of the co

Our Jorgen bowls are a site to behold. Jorgen 615-CL # 6

> semi - ø12 x h7 clear glass

Other available sizes **3** 616-CL - Ø15 x h8 **3** 617-CL - Ø20 x h11 **3** 618-CL - Ø27 x h15

also available in grey

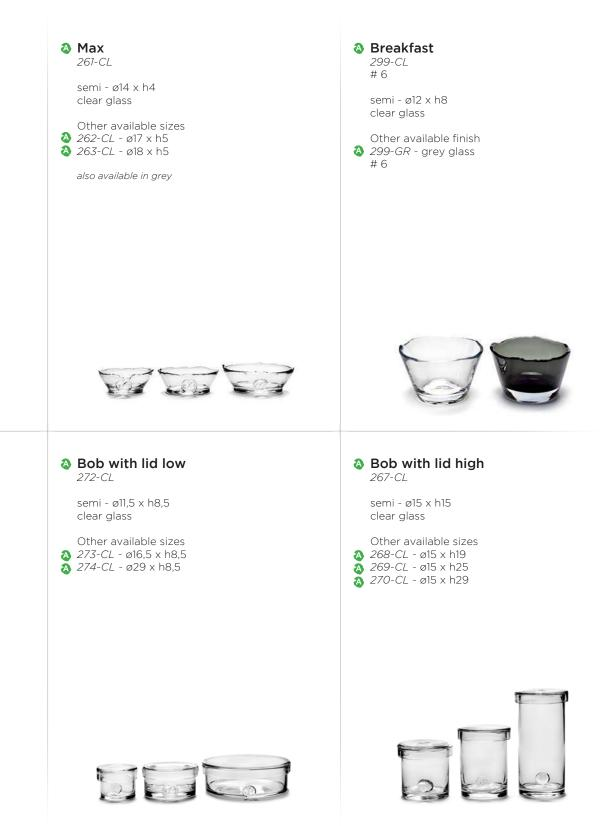


Bob with lid 223-CL # 6

> semi - ø8 x h9,5 clear glass


Other available finish 223-GR - grey glass - # 6







# Kitchen & Tableware Cutlery







Romelu wooden palet knife

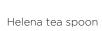
Romelu set knife sickle



Romelu sharpener

two tined fork





square









Knife iron hand











Romelu table knife

Romelu table fork

Romelu table spoon

Romelu bread knife



Romelu wooden

Romelu cheese knife XL Romelu cheese knife



Romelu cheese fork



Helena tea spoon oval



Helena tea spoon round



Helena spoon oval



Helena spoon square



Helena spoon round



Helena fork





Helena two tined fork Helena iron palet knife Helena twisted knife

Helena straight knife



Helena curved knife



Helena chopper



Helena ladle



Romelu wooden palet knife 9WPKNIFE

in - w24 x d4x h1 chromé - handmade



Romelu table fork 9TW048

> in - w20,5 x d2,5 x h0,5 chromé - handmade

Other available sizes *9TW049* - w20,5 x d2 x h0,5



# 7 Kitchen & Tableware | Cutlery

## A Romelu set knife sickle

9TW022

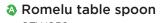
in - w13 x d9 x h3 chromé - handmade

## A Romelu table knife

9TW047

in - w23 x d3 x h2 chromé - handmade





9TW050

in - w13 x d9 x h3 chromé - handmade

### Romelu bread knife 9TW021

in - w43 x d4 x h2 chromé - handmade







# Romelu sharpener 9SHARPENER

in - w43 x d4 x h2 chromé - handmade



### Romelu cheese knife 9TW003

in - w10 x d8 x h1 chromé - handmade

Other available sizes

9TW004 - w13 x d9 x h1



# 7 Kitchen & Tableware | Cutlery

## A Romelu wooden two tined fork

9TW023

in - w30 x d3 x h3 chromé - handmade

### Romelu cheese knife XL 9TW001

in - w48 x d37 x h3 chromé - handmade



## A Romelu cheese fork

9TW002

in - w44 x d4 x h1 chromé - handmade

### Helena tea spoon oval 9TW010

in - w14.5 x d3 x h1,5 chromé - handmade





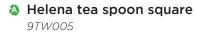






Helena tea spoon square 9TW054

in - w14.5 x d3 x h1,5 chromé - handmade



in - w19 x d5 x h1 chromé - handmade



## 7 Kitchen & Tableware | Cutlery

## 4 Helena tea spoon round

9TW055

in - w14.5 x d3 x h1,5 chromé - handmade

### Helena tea spoon oval 9TW009

in - w19 x d5 x h1 chromé - handmade





## A Helena tea spoon round

9TW006

in - w19 x d5 x h1 chromé - handmade

## A Helena fork

9TW007

in - w18.5 x d4 x h1,5 chromé - handmade







## Helena two tined fork 9TW026

in - w15 x d2.5 x h0,5 chromé - handmade

Other available sizes *9TW025* - w20,5 x d2,5 x h0,5 *9TW024* - w32 x d3,5 x h1



Helena straight knife 9SKNIFE

> in - w23 x d3 x h0,5 chromé - handmade



# 7 Kitchen & Tableware | Cutlery

## 4 Helena iron palet knife

9IPKNIFE

in - w24 x d4 x h1 chromé - handmade

## 4 Helena twisted knife

9TWKNIFE

in - w22 x d3 x h1 chromé - handmade





## A Helena curved knife

9CKNIFE

in - w23 x d3 x h0,5 chromé - handmade

### Helena chopper 9TW020

in - w35,5 x d7 x h0,5 chromé - handmade







Helena knife iron hand 9/KNIFE

in - w23 x d3 x h0,5 chromé - handmade

an an a state

# 7 Kitchen & Tableware | Cutlery

## 🔕 Helena ladle

9TW016

in - w29,5 x d11 x h11 chromé - handmade





# Kitchen & Tableware Accessories







Bob stick wood

Romelu stick wood



Bob stick stone

Romelu stick stone



Sake server





Wind stone

Basket with handles









Bob mortar wood

Romelu mortar wood

Zion mortar wood





Romelu mortar stone



Zion mortar stone



Salt & pepper pebble



Kai server



Chopstick holder



Jute cupholders



Riverstone coasters





Drink coaster wood



Plate coaster



Drink coaster



Zion stick wood FL625-ST

> in - ø3 x h12 teak root



Romelu mortar wood FL626

> in - ø12 x h10 teak root

\*without mortar stick



## 7 Kitchen & Tableware | Accessories

## A Romelu stick wood

FL626-ST

in - ø3,5 x h15,5 teak root

## Bob mortar wood

FL625

in - ø17 x h10 teak root

\*without mortar stick






## Zion mortar wood

FL624

in - ø17 x h10 teak root

\*without mortar stick





#### Bob stick stone CGLMB017010-ST

in - ø4,5 x h16 lavastone



### Romelu mortar stone CGLMR012007

in - ø12 x h7 lavastone

\*without mortar stick



## 7 Kitchen & Tableware | Accessories

#### A Romelu stick stone

CGLMR012007-ST

in - ø3,5 x h16 lavastone

## Bob mortar stone

CGLMB017010

in - ø17 x h10 lavastone

\*without mortar stick






#### Zion mortar stone CGLMZ017010

in - ø17 x h10 lavastone

\*without mortar stick





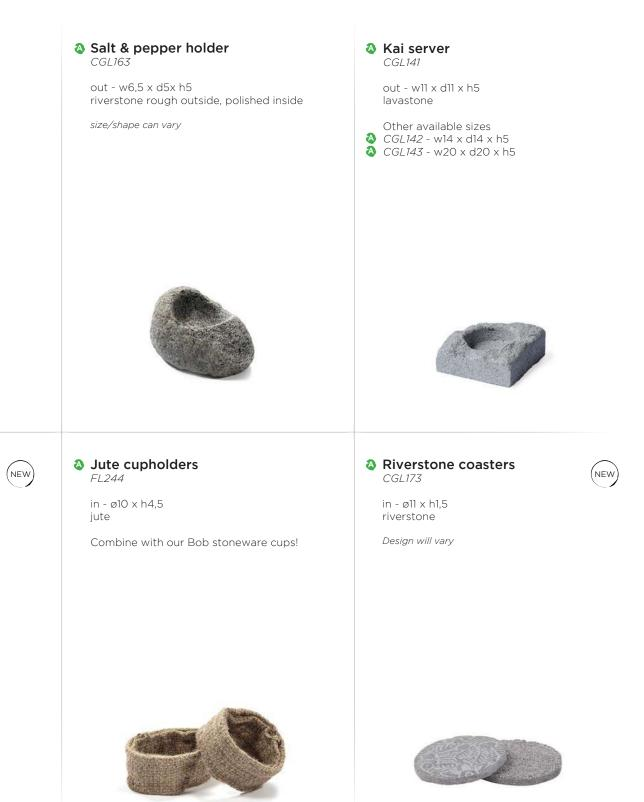
Chopstick holder

in - ø2.5 x h2 riverstone

\*chopsticks not included



## 7 Kitchen & Tableware | Accessories





Wind stone FL252

in - ø6-8 x h6-8 stone with rope

size/shape will vary



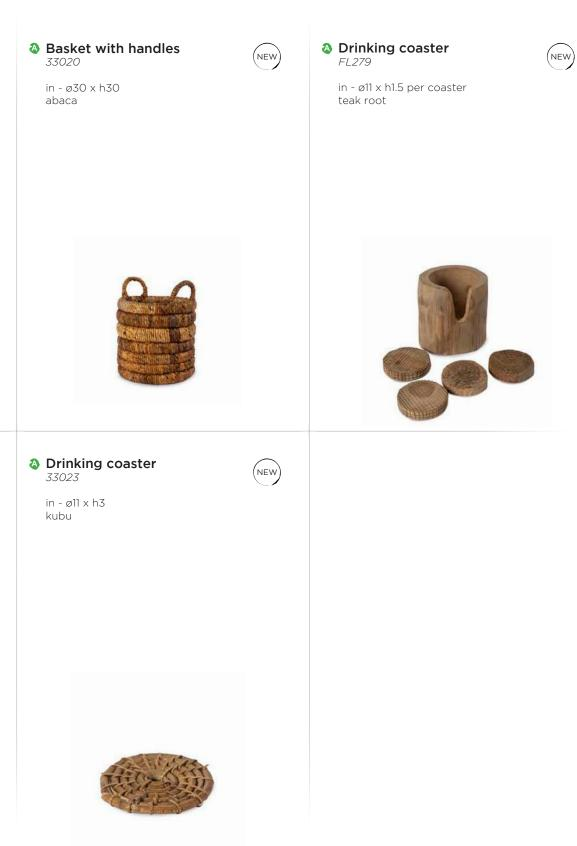
NEW

Plate coaster 33022

> in - ø37 x h3 kubu



# 7 Kitchen & Tableware | Accessories





# **Pure Flavors**





The Lebanese-Antwerp chef Fares Saliba pays an impressive tribute to the food culture of his country with his latest restaurant Little Beirut. You can enjoy some famous mezze, but you can also venture into lesser-known dishes. The Lebanese cuisine offers many options for vegetarians, such as hummus, moutabbal and fattouch. You may be familiar with the baba ganoush recipe, but you might not have come across another famous Lebanese eggplant dish known as 'Rahib' salad. This recipe relies on lots of finely chopped salad ingredients such as parsley, tomatoes and cucumbers, hence why it is called a salad, even though it can be eaten as a dip.

#### INGREDIENTS

pickle parsley eggplant lemon juice mint leaves cucumber [1/2] spring onion [1/3] salad tomato [1/3] crumbled walnuts extra virgin olive oil [2 tbsp]

Little Beirut

+32 3 233 99 17 info@littlebeirut.be www.littlebeirut.be Kribbestraat 18, 2000 Antwerpen

## EGGPLANT SALAD - RAHIB 🔰

#### RECIPE

Roast the eggplant on a gas stove for about fifteen minutes, turning every few minutes, until well cooked. Cut off the top and bottom of the eggplant and peel off the charred skin with a fork. Put the eggplant in a colander and leave it to drain.

Finely chop the tomatoes, spring onion, cucumber, pickle, mint and parsley. Put these ingredients in a mixing bowl. Crush the eggplant with a pestle to a paste. Add the crushed eggplant to the mixing bowl along with the lemon juice, and olive oil and add a pinch of salt.

Taste the salad and adjust the seasoning if necessary. Add the crumbled walnuts and give a final mix. Place the eggplant salad in a serving bowl and drizzle generously with extra virgin olive oil and add optional garnish. Serve with fresh flatbreads.

#### FARES' TIP

The vegetables should be chopped up very finely to merge together with the eggplants. Use a pestle and mortar to mash the aubergine to achieve the best texture. Charring the eggplants on the hob brings out the most wonderful smokey flavour and though it can be a little messier to clean up afterwards, you add so much flavour that it really is worth it.



Amsterdammer Ed Balke brought his passion for pure flavors and healthy cuisine to Antwerp South in 1978. It started with an interest in macrobiotics and the discovery of the subtle taste of simple ingredients. He recognized this search for purity in the Japanese way of dealing with food. After a few years in Japan he decided to introduce this then largely unknown cuisine to the Belgian public in his very own restaurant IZUMI. Discover the delights of the homemade tofu dish Age Dashi Tofu. Crispy on the outside, deep-fried soft tofu on the inside served with a sophisticatedly flavored sauce. The Age Dashi Tofu has a robust umami flavor and is a to die for Japanese dish!

#### **INGREDIENTS**

ginger soy sauce mirin [2 tsp] sugar [1 tsp] corn starch spring onions dashi [1/2 cup] firm tofu [300 gr] dried bonito flakes

IZUMI

+32 3 216 13 79 info@izumi.be www.izumi.be Beeldhouwersstraat 44, 2000 Antwerpen

# AGE DASHI TOFU 🔰

#### RECIPE

Remove excess water from the tofu by wrapping it in a paper towel and let it rest for about 20 minutes with a weight over the tofu. Cut the tofu into smaller pieces and dip each tofu in corn starch. Deep fry the tofu in a deep fryer or skillet. Remove the fried tofu pieces from the oil and leave them on a paper towel to drain the excess oil.

Make the Dashi soy sauce with mirin, and ginger. In the summer, you can opt for a creamy miso sauce, or you can add soy sauce with spring onions and ginger for a fresher flavor.

Place the crispy fried tofu cubes in a bowl and pour the hot Dashi soy sauce over them. For the garnish, take dried bonito flakes and finely chopped spring onions. Grate fresh ginger over the dish for a perfect balance with the fried tofu

#### **ED'S TIP**

IZUMI's Age Dashi Tofu is served with homemade tofu, because quality flavored tofu is not easy to find in Belgium. Often chemicals are added or the process is done by machine, and you can taste the difference. IZUMI's homemade tofu is made from organic soybeans that are mixed and cooked. It is an ideal protein substitute for fish or meat. Vegetarians have plenty of choices at IZUMI. After all, Japanese cuisine is full of vegan products. Would you like to learn how to make tofu? This is possible during one of the many workshops at IZUMI!



MZE is the place to be for traditional Greek cuisine. Imagine a table full of mezze to share with friends and family in a modern and trendy establishment. Tsipoura sto fourno is a classic, delicate and straightforward Greek recipe for a big Dorade fish. You can find this fish in different countries with different names. For example, "Daurade Royale" In France, Germany, USA & Canada, also known as "Sea Bream" in UK, "Goldbrasse" in Germany, "Dourada" in Portugal, and "Tsipoura" in Greece. No matter how you call it, you will get in love with cooking it.

## **INGREDIENTS**

lemon [1/4] flat parsley cream [75 ml] pressed garlic red onion [150 gr] balsamic vinegar raspberry vinegar coocked beet [1 kg] Greek organic olive oil toasted almond flakes Greek yogurt [400 gr] pearl couscous [500 gr] horseradish puree [20 gr] mix of seasonal lettuce & arugula

#### MZE FOOD

+32 14 70 37 81 info@mze.be www.mze.be Kerkstraat 3, 2200 Herentals, Belgium

## PANTZARI SALAD 📢

#### RECIPE

Remove the leaves of the red beet, leaving about an inch of stem. Wash gently, be careful not to break the skin, and place them in a pot of cold water. Boil the water and cook them for about 40 to 50 minutes until they are firmly cooked. Drain the beets and cool them down under running cold water. Remove the skin.

If you have the time, leave the beets in their boiling water to cool before draining; the flavors and nutrients that may have escaped during cooking will have a chance to be absorbed by the beets.

Cut the cooked beet into small chunks. Add balsamic vinegar and a pinch of salt. Squeeze the garlic on top of the beet and mix everything thoroughly. Let the mixture marinate for a while.

Chop the red onion and cook it in oil. Add sugar, raspberry vinegar, pepper, and salt. Let it stew for about 10 minutes on low heat.

For the finishing touch, mix the Greek yogurt with the cream and the horseradish puree. Add the juice of the lemon and finish with salt and pepper until the taste is right.

#### CHRISTINA'S TIP

Although roasting beets imparts a rich taste, it is best that you boil the beets instead of roasting them. The boiled beets remain firm and don't break down in the marinade as a softer roasted beet would.



According to Greek mythology, Alpheus is the god of the Peloponnesian river of the same name. On the banks of this river, the Olympic games were organized. So it didn't take long to find a suitable name for this restaurant in the immediate surroundings of the Berchem Stadium. Alpheus is a high-level restaurant with unique, delicious dishes and drinks that make your mouth water. This Grain Risotto recipe is a vegetarian dish that will give you all the nutrients you need for a huge energy boost.

#### **INGREDIENTS**

lemon zest shallots [2] ebly [150 gr] bulger [150 gr] green asparagus white wine [1 dl] Barilotto cheese vegetable stock [2 dl] celeriac cream [200 gr] diced and roasted celeriac [100 gr] roasted chanterelle mushrooms [200 gr]

Alpheus

+32 3 23 076 20 info@alpheusbistro.be www.alpheusbistro.be Jan Moorkensstraat 80, 2600 Berchem

# **GRAIN RISOTTO**

#### RECIPE

Roast the grains in some olive oil for about 2 minutes. Finely chop the shallots and add them to the grains. Next, add the white wine and allow everything to reduce gently until all the white wine has evaporated.

Add the vegetable stock and cook the grains until they are "al dente." Finally, add the celeriac cream and season everything with salt and pepper.

Serve the dish with diced roasted celeriac, green asparagus, and chanterelle mushrooms. Garnish with lemon juice and grate the Barilotto cheese over the dish. Bon appétit!

#### STIJN'S TIP

Barilotto has a sharp taste and a firm texture with delicate, mild, creamy aroma. The smooth yet granular paste melts in the mouth instantly. If you are not a fan of the Barilotto cheese, you can to garnish the dish with Parmesan.



# CRUNCHY COUSCOUS 📢

't Contrast is a music & food restaurant in the heart of Westerlo. The cheerful Claar welcomes her customers here with a smile to her ears and spoils them with unique dishes on the sunny terrace or in the cozy restaurant. The origins of the dish's name is still a mystery, but many attribute it to the hissing sound as its steam moves through the holes of the couscoussière (steamer). While traveling to Morocco, Claar and Bruno ate with the local families to discover the best ingredients that make up this delicious dish.

#### **INGREDIENTS**

lemon raisins nut mix couscous chickpeas fresh cilantro chicken broth fresh coriander flat leaf parsley

#### 't Contrast

+32 14 53 80 44 info@cafe-contrast.be cafe-contrast.be De Merodedreef 61, 2260 Westerlo

#### RECIPE

Place the couscous in a bowl and pour the boiling chicken broth over it. Let stand for a moment so the couscous can absorb the chicken broth.

Roughly chop the fresh cilantro and flat parsley. Go through the couscous with a fork. Add the chickpeas, raisins, nut mixture, cilantro and flat parsley and set aside.

After letting the couscous drop to room temperature it is time to serve! Finish with the juice of half a lemon and some extra fresh cut coriander on top!

#### **CLAAR'S TIP**

The dish can be made incredibly unique by adding your own choice of nut mix. What could also be another twist to recipe is adding dates instead of raisins.



Amsterdammer Ed Balke brought his passion for pure flavors and healthy cuisine to Antwerp South in 1978. It started with an interest in macrobiotics and the discovery of the subtle taste of simple ingredients. He recognized this search for purity in the Japanese way of dealing with food. After a few years in Japan - during which he immersed himself in Japanese culture in all kinds of ways - he decided to introduce this then largely unknown cuisine to the Belgian public in his very own restaurant IZUMI. The eternal guest for the freshest fish and the exceptional quality of sushi made IZUMI famous far beyond Antwerp.

#### **INGREDIENTS**

wasabi sticky rice rice vinegar marinated ginger Ika - Squid Langoustine Shake - Salmon Suzuki - Sea Bass Hamachi - Yellowtail fish Aji - Striped Horse Mackerel Akami - center of the Bluefin tuna Toro - belly part of the Bluefin tuna Tamagoyaki - Japanese omelette

IZUMI

+32 3 216 13 79 info@izumi.be www.izumi.be Beeldhouwersstraat 44, 2000 Antwerpen

## **NIGIRI SUSHI**

#### RECIPE

Use a rice cooker or pan to cook the sushi rice. As a guideline for the amount of water, assume about 1.5 cups of water per cup of rice. Let it boil gently for about 15 minutes. Remove the pan from the heat and let the rice steam in the pan for another 10 minutes. If all goes well, the rice is very sticky. Let the rice cool down completely.

Put the rice in a bowl (hangiri) and carefully add the rice vinegar. Be careful not to stir the rice! After all these steps, all you have to do is let the rice cool down.

Cut the ingredients into small slices. Take a handful of rice and make an oblong ball with it and put the raw fish on top. Finally, it should be compressed into a whole. This has to be done very carefully! Serve the sushi with some ginger, wasabi and a bowl of soy sauce.

#### **ED'S TIP**

Directly, Nigiri translates to "two fingers". As the name implies, this is a small, delicious treat that features a thinly-sliced drapery of raw fish, laid over a cluster of sweet and salty vinegared rice. The roll is chilled, and the smooth taste of the fish combines with the sticky and tangy flavor of the rice to create an absolutely superb mouthfeel.

The best nigiri sushi is typically made with bluefin tuna, salmon, or halibut. These types of fish are very firm, and have a relatively high fat content that makes them melt in your mouth, and which perfectly matches the sweetness and saltiness of the rice.



According to Greek mythology, Alpheus is the god of the Peloponnesian river of the same name. On the banks of this river, the Olympic games were organized. So it didn't take long to find a suitable name for this restaurant in the immediate surroundings of the Berchem Stadium. Alpheus is a high-level restaurant with unique, delicious dishes and drinks that make your mouth water. Bouillabaisse is a Provençal dish from Marseille. Instead of fish and seafood from the Mediterranean, we try to use as many local products as possible. So this version of Bouillabaisse features seafood from our North Sea.

#### **INGREDIENTS**

olive oil fennel herb sea lavender leek [500 gr] fish stock [41] garlic [5 cloves] shallots [250 gr] thyme [5 sprigs] cockles [500 gr] mussels [500 gr] ling fillet [500 gr] white wine [25 cl] saffron threads [25] tomato paste [100 gr] peeled tomatoes [300 gr]

#### Alpheus

+32 3 23 076 20 info@alpheusbistro.be www.alpheusbistro.be Jan Moorkensstraat 80, 2600 Berchem

# NORTH SEA BOUILLABAISSE

#### RECIPE

Cut the leeks and tomatoes into chunks. Heat the olive oil in a frying pan and add the finely chopped shallots, the chopped garlic and the sliced leeks. After 2 minutes, also add the sliced tomatoes, the tomato paste, the saffron threads and the sprigs of thyme.

Deglaze with the white wine and let the alcohol evaporate. Add the fish stock and bring up to boil for 15 minutes.

Cut the ling fillet into small portions and fry them. Bring the bouillabaisse back to a boil and add the mussels. Cook slowly until the mussels open. Place all the garnishes nicely on a plate and finish with the fennel herb and sea lavender.

#### STIJN'S TIP

Serve the dish in a deep plate and pour the bouillabaisse over the fish at the table. This gesture adds to the experience! Would you like a little crunch as well? Then make your own croutons in the oven! Simply oil a piece of bread and bake it in the oven until it is crunchy. Then go over one side of the bread with a piece of garlic. Yummy!



MZE is the place to be for traditional Greek cuisine. Imagine a table full of mezze to share with friends and family in a modern and trendy establishment. Tsipoura sto fourno is a classic, delicate and straightforward Greek recipe for a big Dorade fish. You can find this fish in different countries with different names. For example, "Daurade Royale" In France, Germany, USA & Canada, also known as "Sea Bream" in UK, "Goldbrasse" in Germany, "Dourada" in Portugal, and "Tsipoura" in Greece. No matter how you call it, you will get in love with cooking it.

## **INGREDIENTS**

lemon sea salt Dorade fish [1] cup Ouzo [1/3] slices of tomato fennel seeds [1 tsp] purified sea water [150 ml] Greek dried oregano [1 tsp] extra virgin olive oil [1/2 cup] freshly ground Greek black pepper

#### MZE FOOD

+32 14 70 37 81 info@mze.be www.mze.be Kerkstraat 3, 2200 Herentals, Belgium

## **TSIPOURA STO FOURNO**

#### RECIPE

Using a sharp knife, score the fish lengthwise, from the belly side, starting at the head and ending at the tail, but without the tip of the knife reaching the backbone. In this way, the belly opening is simply enlarged without cutting the fish in two.

Season the fish with freshly ground black pepper and oregano. Don't forget to season the belly of the fish. Place the Dorade in a sealer bag, pour the olive oil and the sea water over the fish and seal the bag. Place the sealed bag in the fridge and let the fish marinate for a few hours.

Preheat the oven to 200° C. Brush a baking dish with a bit of olive oil. Cut open the sealed bag and arrange the fish in the baking dish. Place a few tomato slices on top of the fish. Salt the fish and bake it in the oven for 25 minutes.

#### CHRISTINA'S TIP

Serve the fish with the remaining oil from the baking dish and squeeze a little lemon juice over it. Garnish with a fresh salad and lemon slices. The finishing touch? Have a piece of oven-fresh Greek bread with it to enjoy the delicious sauce.



The wild cod and other seasonal fresh fish are sourced every week directly from the local fish market and the menu will change according to the seasons. The potatoes come from local farmers and everything is cooked in vegetable oil making a very light, crispy batter covering the succulent fish. Unlike fish fried in animal fat, Kanejin fish and chips are better for you whilst retaining the authentic taste. The shop is open every day of the week, allowing hungry diners the chance to enjoy delicious fish and chips almost any time they want.

#### **INGREDIENTS**

turmeric bonito dashi bouillon plain flour [50 gr] cornflour [50 gr] lager beer [75 ml] sparkling water [75 ml] baking powder [1 tsp] sunflower oil, for frying [1 l] fillet sustainable cod, hake or haddock, halved [400 gr]

thick chips plain flour [2 tbsp] sunflower oil [2 tbsp] potatoes, Maris Piper or Desiree, peeled or sliced [750 gr]

#### Kanejin fish&chips

+81 3 5811 1742 kanejin.fishandchips@gmail.com facebook.com/kanejinfishandchips 3 Chome-7-9 Kotobuki, Taito City, Tokyo

## **FISH & CHIPS**

#### RECIPE

Combine the flour, cornflour, baking powder and turmeric in a large bowl, season, then spoon 1 tbsp onto a plate and set aside. Gradually pour the beer, water & bonito dashi bouillon into the bowl, stirring with a wooden spoon until you have a smooth, lump-free batter. Leave to rest for 30 mins while you prepare the chips.

Heat oven to 200 degrees. Boil a large pan of water, then add the chipped potatoes and boil for 2-3 mins until the outsides are just tender but not soft. drain well, then tip onto a large baking tray with the flour, oil and some salt. Gently toss together until all the potatoes are evenly coated and the flour is no longer dusty. Roast for 30 mins, turning occasionally, until the chips are golden and crisp.

To cook the fish, heat the 1 litre oil in a deep saucepan until a drop of batter sizzles and crisps up straight away. Pat the fish dry with kitchen paper, then toss it in the reserved turmeric flour mix. Shake off any excess, then dip into the batter. Carefully lower each fillet into the hot oil and fry for 6-8 mins - depending on the thickness of the fish - until golden and crisp. Using a large slotted spoon, lift out the fish, drain on kitchen paper, then sprinkle with salt. Serve with the hot chips and homemade sauces of your choice!

#### **AKIRA'S TIP**

You can spice up the taste of your fish & chips by changing out beers! Be aware to only use blonde beers to change up the style of your batter.



Kara-age is Japanese soul food. Everyone loves it and each family has it's own recipe that is kept secret and past on from generation to generation. That is why each recipe is unique and has it's own taste. The following recipe is a mix from our chef and his own mother. Hope to see you soon!

## INGREDIENTS

flour [20 gr] sake [1 tsp] soy sauce [1 tsp] chicken thigh [200 gr] ground garlic [1 tsp] mayonnaise [2 tsp] ground ginger [1 tsp] Potato starch or corn starch [30 gr]

#### Kanejin fish&chips

+81 3 5811 1742 kanejin.fishandchips@gmail.com facebook.com/kanejinfishandchips 3 Chome-7-9 Kotobuki, Taito City, Tokyo

## **KARA-AGE**

#### RECIPE

It is actually a simple recipe to make, the hard part is finding the specific spices that you like for your kara-age, First cut chicken thighs into bite-sized pieces.

Next up we take the garlic, ginger, sake, soy sauce, salt and pepper and mix them in a bowl. This will be our wet mix to flavour up the batter for the chicken crisps. After the mixing we marinate the pieces of chicken in sauce for about 30 mins.

While the chicken is resting and taking up the taste of our marinade we will start making the flour mix for our crispy outside. Take a bowl and mix the flour potato starch and season it with salt & pepper to add some punch.

Time to heath up your oil and start frying! Take the chicken out of the fridge and roll it in the dry mix. After the oil is up to 160° fry the pieces for 4 minutes and take them out.

Just before serving fry again at 190° for 30 seconds, this will make sure we have extra crisp and that the chicken is hot on the inside!

#### **AKIRA'S TIP**

Add a squeeze of lemon or lime to the chicken to add a little bit of zing to the dish. Dips of choise can range from ketchup to even mustard!



't Contrast is a music & food restaurant in the heart of RECIPE Westerlo. The cheerful Claar welcomes her customers here with a smile to her ears and spoils them with unique dishes on the sunny terrace or in the cozy restaurant. The word tagine Wash and cut the vegetables and potato into large pieces, cut refers to both the conical-shaped dish and the food that's the onion into rings. It's nice to have big veggies to colour up cooked inside it, which is usually a blend of delicious sweet and your dish! savoury flavours. Traditionally the ingredients were packed into the pot, the lid was popped on tight, then it was cooked slowly Sprinkle the chicken legs with ras el hanout and let them over a smouldering charcoal fire. At home it's cooked slowly in marinate for a while. Don't be afraid to rub in the flavours. Fry the oven or on the stovetop. The flavours that are packed in 't the chicken legs until golden brown in a tagine with olive oil and Contrast take on the traditional recipe will take you straight to set them aside once done. the Middle East.

## **INGREDIENTS**

onion carrot zucchini potato [2] chicken broth chicken legs [2] lemon zest [2 slices] sweet bell pepper chickpeas [1tsp] green olives [1 tsp] Ras el Hanout [1 tsp] black pepper and salt cumin seeds (ground) Coriander seeds (ground)

#### 't Contrast

+32 14 53 80 44 info@cafe-contrast.be cafe-contrast.be De Merodedreef 61, 2260 Westerlo

# **MOROCCAN CHICKEN TAGINE**

Fry the onion in the same tagine and add the vegetables and potato. You can start adding salt and pepper to your liking! Let it cook for five more minutes.

Place the chicken legs in the tagine and finish with the olives, lemon and chickpeas. Sprinkle with the Ras el Hanout, salt and pepper, ground coriander seeds and cumin and add a small ladle of chicken stock

Place the lid on the tagine and place in the oven at 175°C for 35 minutes. Once done, place it on the center of the table and remove the lid, et voilà!

## **CLAAR'S TIP**

You can mix and match the vegetables you like, this means it is not necessary to use any meats if you don't want. The flavours are the biggest asset to the final dish!



Suskewiet is a small, family owned and child-friendly pancake house with a spacious and cozy heated garden terrace. In addition to an extensive range of sweet and savory pancakes, the menu also offers a wide range of croques, pastas, egg dishes and ice cream sundaes. Did you know that the terrace was designed by Sempre! It still is one of those places where you feel like coming home after a hard day of work.

#### **INGREDIENTS**

egg milk flour onion butter chicory parsley nutmeg coocked ham grated cheese lasagna sheets A pinch of salt and pepper

Suskewiet

+32 14 54 00 49 info@suskewiet.be www.suskewiet.be Sint-Lambertusstraat 27, 2260 Westerlo

## LASAGNA SUSKEWIET

#### RECIPE

Preheat the oven to 200 °C. Remove the outer leaves from the chicory. Cut the stalks into strips. Heat 1/3 of the butter and sauté the chicory, onion, and ham for 5 minutes until the chicory is soft and starting to color. Season with salt, pepper, and nutmeg.

Melt the rest of the butter in a saucepan and add the flour while stirring. Gradually pour in the milk and let it bind while stirring. Add half of the grated cheese and season with nutmeg, pepper, and salt.

Take a baking dish and cover the bottom with a layer of your freshly made cheese sauce. Place half of the lasagna sheets on top. Be careful not to overlap the layers. Arrange half of the braised chicory, onion, and cooked ham. Cover this layer again with the other half of the remaining sauce. Make a final layer with the rest of the lasagna sheets, chicory, onion, and ham, and top off with the rest of the sauce. Sprinkle the dish with the rest of the grated cheese.

Place in the preheated oven for 30 minutes. Fry an egg sunny side up and chop the parsley and sprinkle over the dish. Add the egg as a finishing touch!

#### SUSKEWIET'S TIP

An alternative to the ham is to use eggplant slices to make it a full fletched vegetable dish! Be sure to roast the slices before using them; as they will otherwise create moisture in between the layers of our lasagne.



Suskewiet is a small, family owned and child-friendly pancake house with a spacious and cozy heated garden terrace. In addition to an extensive range of sweet and savory pancakes, the menu also offers a wide range of croques, pastas, egg dishes and ice cream sundaes. Did you know that the terrace was designed by Sempre! It still is one of those places where you feel like coming home after a hard day of work. A royal breakfast or a luxurious lunch? Then this cheese / ham and egg bouncer is the ultimate recipe.

#### **INGREDIENTS**

ham eggs bread butter pickle cheese chicory butter green beans iceberg lettuce pineapple slices white pearl onions white cabbage lettuce

#### Suskewiet

+32 14 54 00 49 info@suskewiet.be www.suskewiet.be Sint-Lambertusstraat 27, 2260 Westerlo

## **TRIPPLE BOUNCER**


#### RECIPE

Spread the slices of bread with butter. Cover generously with ham and cheese. Melt some butter in a frying pan. Fry the eggs in it sunny side up. When breaking the eggs, try to keep the yolk whole. A good bouncer has whole yolks that are still soft inside. As soon as you put the eggs in the pan, turn the heat down low so that the egg white can slowly coagulate. Now slide the egg onto the ham and cheese sandwiches.

Cut the pickle into a fan and place it on the plate. Garnish with tomato slices, iceberg lettuce, pineapple slices, green beans, white cabbage lettuce, white pearl onions and chicory. Season the bouncer with salt and pepper.

#### SUSKEWIET'S TIP

A little more spice? Then opt for a bacon bouncer. Fry the bacon and replace the ham with the bacon. Spread the bread with herb butter or herb cheese.



Cochinita Pibil is a traditional method of cooking pork in the Yucatan of Mexico. Its marinated in citrusy achiote or annatto marinade and then cooked in banana leaves. Using our homemade flour tortillas, pickled red onions and salsa verde, we are assembling the best authentic Mexican tacos that you can make in your home kitchen. At Sempre we made a little twist on the recipe by using special selected meats!

## **INGREDIENTS**

salt lime Juice garlic cloves achiote paste white vinegar Mexican oregano whole cumin, toasted whole coriander, toasted fresh squeezed orange juice bone-in pork butt cut into a thick slab

Sempre Life

+32 14 28 36 36 hello@sempre.life www.sempre.life Grensstraat 18, 2270 Herenthout

## **COCHINITA PIBIL**

#### RECIPE

Start by marinating and salting the pork. If your pork came with the skin still on, remove it as it will only get in the way from the marinade penetrating the meat. Then salt the pork liberally on all sides. Set that aside while you prepare the achiote marinade.

In a blender, add the orange juice, lime juice, achiote paste, toasted cumin and coriander (or ground versions of both), the garlic, Mexican oregano (which I forgot in my video) and white vinegar. Blend that into a thick sauce. It should smell vibrant. Then pour that marinade over the pork, cover it, and refrigerate for 4-24 hours.

The following day, preheat the oven to 162 degrees. In a big roasting pan with high sides, start to layer the banana leaves. They are a bit brittle. A method for making them more playable is by letting them sit on an open flame. When you have a base layer down, add the pork top with all the marinade. Then begin to wrap the pork in the banana leaves. Add a few more on top to seal everything in well. Then add 1 cup of water on top of the banana leaves and wrap tightly in foil. Toss that in the oven for 4-5 hours, or until that bone will slide out without any resistance. While that cooks, you have enough time to make the salsa verde and the tortillas.

When the pork is cooked and the bone pulls out, take it out of the oven and let it cool before handling. Once cooled, discard the banana leaves. Then shred the meat, picking through any gross fat or connective tissue. Once shredded, mix it all together, getting all the different muscles of the pork to mix together and to coat and start to absorb that cooking liquid. .

You just made an authentic taco start to finish, from scratch. Your work will be rewarded with some of the best tacos of your life.



Sempre's cuisine has a pseudo fusion (or should we say and sustainability - on boundless creativity. The food has attitude, personality, and honesty and is humble without excess or ego.

## **INGREDIENTS**

honey sumac pepper olive oil hot chilis wild leek rosemary fresh coriander barrel tomatoes sweet red onion crushed garlic [2 cloves] smoked paprika powder grass fed lamb [shoulder] home made tkemali sauce

#### Sempre Restaurant

+7 495 127 34 69 hi@sempre.moscow www.sempre.moscow Ulitsa Bol'shaya Dmitrovka, 22, Moscow

## **GRILLED LAMB SHOULDER**

confusion) character based on a mono-product concept. Not based on cultures, regions, or religions but experiences, tastes, and emotions. The focus is on good technique, seasonability,

#### RECIPE

The shoulder of lamb is marinated in spices (sumac, pepper, olive oil, rosemary) with the addition of honey for a minimum of 24 hours, then the lamb shoulder is cooked for 8 hours using the sous-vide method at 165°F / 74°C.

The meat is evenly baked in its own juice, has a delicate texture and filled with expressive taste. The dish is served with rings of sweet red onion, fresh coriander, barrel tomatoes, wild leek and homemade tkemali sauce.

#### SEMPRE MOSCOW'S TIP

The best meats can be found by buying from sustainable farms. If you want to make a vegan version of the dish we suggest to use bell peppers and fill them with home made tofu!



# CHUNKY GUACAMOLE 📢

The Aztecs first made guacamole prior to the 16th century. Early guacamole was made purely of avocado. The modern name derives from the Nahuatl word, guacamole. Guacamole literally translates to "avocado sauce". Guacamole became incredibly popular in Mesoamerican society because of the abnormal nutritional value of avocados. Avocados have a very high fat and protein content for a fruit. Diets in the society had a relatively low fat content and as such it became a vital element of the diet of the people native to its habitat. In addition, the Aztecs believed guacamole to be an aphrodisiac, further increasing its popularity.

#### INGREDIENTS

lime cumin cilantro corn oil hot chili's red onion dried herbs ripe avocados roasted pine seeds crushed garlic [1 clove] smoked paprika powder ground coriander seeds

#### RECIPE

Scoop the flesh of the avocados into a bowl and add some fresh lime juice to prevent discoloration. Chop and add the rest of the ingredients and mash away. Just don't go overboard with the mixing: we want our guacamole to stay chunky and retain some bite!

Add oven-roasted pine nuts for added crisp if you want. Use only very ripe avocados and don't be afraid to add a lot of chilis. Habaneros or rawits are our personal favorites!

#### SEMPRE'S TIP

Tastes great with focaccia, toasted bread or nachos. It pairs amazingly well with a piece of poached fish or ceviche!





Although multiple different theories and claims of origins exist in various parts of the Middle East, evidence is insufficient to determine the precise location or time of the invention of hummus. Its basic ingredients—chickpeas, sesame, lemon, and garlic—have been combined and eaten in Egypt and the Levant over centuries. Though regional populations widely ate chickpeas, and often cooked them in stews and other hot dishes, puréed chickpeas eaten cold with tahini do not appear before the Abbasid period in Egypt and the Levant. The earliest known written recipes for a dish resembling hummus bi tahina are recorded in cookbooks written in Cairo in the 13th century.

#### INGREDIENTS

nuts oil [210 gr] tahini [25 gr] lemon [1 kg] garlic [150 gr] chick peas [100 gr] sunflower seeds [90 gr]

## CRISPY HUMMUS

#### RECIPE

Hummus is the Arabic word for chick pea. At Sempre we like to use more nuts than usual to add extra body, flavor and intensity to the dip. This isn't just ordinary hummus! Boil the canned chick peas for half an hour or longer. Don't throw out the cooking water though: we will use it later to give our hummus the right smoothness. Use a selection of peeled nuts and seeds and roast them in a frying pan or oven. The sunflower seeds and pistachios will provide extra flavor and crunch. Use a mortar rather than a blender and make sure to keep the nuts chunky so that the hummus retains plenty of crunch.

If desired, add a drizzle of sesame oil or any nut oil of your choosing to enhance the umami in the dish. Be careful not to overdo it though, as this would make the dish too greasy.

#### SEMPRE'S TIP

Pairs perfectly with chicken or garlicy seafood and makes a great alternative for carbs.



A long time ago, when the Ottoman Empire was still in full trading swing, India enjoyed the simple pleasures of raita sauce, a seasoned yogurt-based dip. During this time, the Indian people were ruled by an elite Persian class that enjoyed the North Indian rice dish known as biryani. However, the Indians would make the rice dish too spicy for the palette of the Persian elite. To balance out the spices' fire, the Persians began to enjoy the soothing taste of the raita sauce. Cool as a cucumber and soothing as yogurt, this classic Indian sauce was the perfect solution to spicy rice. More than any other nation in the Ottoman Empire, the Greeks enjoyed this dish immensely. However, they also experimented with this classic cucumber and yogurt dip until its Indian roots were almost invisible. Tzatziki (derived from the Turkish word cacık) was born.

#### **INGREDIENTS**

chives olive oil sea salt fresh mint ricotta [1/3] garlic [1 clove] mascarpone [1/3] Greek yoghurt [1/3] freshly ground cardamom vinegar: white wine or rice lemon

## 8 Pure Flavors | Food

## MEZZIKI 📢

#### RECIPE

This refreshing tzatziki-inspired dip has Middle Eastern and Indian touches and makes a great side for spicy dishes. Grind fresh cardamom, mint and garlic using mortar and pestle. Go easy on the garlic though: it's the support and not the quarterback in this dip. Mix the cheese, add in the herbs, spices and salt, and add the juice and zest of a lemon. Top off with soft high-quality olive oil. Add salt if and as needed. Leave in a fridge for a minimum of 30 min. to give the cardamom the time to work its magic. Add more cardamom if needed. Spring onion for crunch, chives for color and if desired a drizzle of sushi vinegar.

Use only top ingredients such as fresh cheese, coarse sea salt and fresh mint. Use a traditional mortar and pestle.

#### **SEMPRE'S TIP**

Challenge your taste buds with something hot and fiery and use our refreshing Mezziki to counteract the spiciness! Also makes a great spread for chicken vegetable sandwiches.

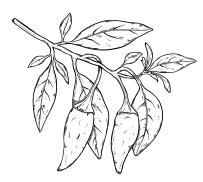




Salsa is traced back to the times of the Aztecs, Incas, and Mayans. The native people created their own versions of salsa using tomatoes, chilies, and squash seeds, however "official discovery" to the rest of the world did not occur until after the Spaniards conquered Mexico in the 1500s. This mix of ingredients became popular throughout Spanish civilization, and in 1571, Alonso de Molina named the dish 'salsa.' A favorite appetizer and snack around the world today, salsa is used at tailgates, in restaurants, and even at parties. Besides the fact that it is so tasty, salsa also has numerous health benefits, a large popularity, and is easy to make.

#### **INGREDIENTS**

chilis garlic red onion parsley [1/4] tarragon [1/4] lime or lemon bell pepper mix olive oil or truffle oil cilantro tomatoes (peel & squeeze) [2/4]



## SEMPRE SALSA 📢

#### RECIPE

Peel some sweet ripe tomatoes and squeeze out the juice. Put them in a colander and drizzle with salt to draw out the moisture. This way, our salsa will stay nice and thick! Cut the onion and let it rest in lukewarm water while chopping up the rest of the ingredients. Feel free to remove the skin of the peppers if you have a sensitive stomach. Roast the skin over an open flame, put the peppers in a sealed bag or pot and let them sit for 30 minutes before rubbing off the skin. Doing so will add a wonderfully smokey flavor to the salsa! Don't skimp on the herbs! The stems of the parsley and tarragon are best removed, whereas the cilantro should be used whole. Try to use more herbs than you normally would! The Sempre Salsa should look a bit like tabbouleh without bulgur: lots and lots of herbs! Chop up the peppers, tomatoes, garlic, onion, and chilis. Squeeze in some lemon or lime juice and add a bit of zest if desired. Top off with high-quality olive or corn oil.

Some cool tips to mix things up are Truffle oil or rice vinegar for an unexpected flavor boost. And of course adding tarragon and using Madame Jeanette/Scotch Bonnet chilis.

#### **SEMPRE'S TIP**

Serve on a chopping board for people to eat off & generously add lime juice, sprinkle with a pinch sugar and spread over raw salmon or cod. Let sit for 15 minutes et voilà, a shortcut ceviche!



# **Pure Flavors**

The greatest adventures happen after cocktails. So let's get started! These recipes were created by Rolando Lavin, inventor of the unique rolling bar concept. Lavin's rolling bar is a full-service professional cocktail bar on wheels, suitable for every occasion. Mango cocktails are a common drink on the beaches of southern Thailand, and this recipe lets you enjoy them in your own backyard paradise. This drink is so delicious, it won't be hard to imagine you're near the sunshine and surf of a tropical beach.

#### INGREDIENTS

Havana Club rum [5 cl] Falernum syrup [2cl] lime juice [2 cl] mango [4cl]

Lavin's Rolling Bar

+32 491 73 19 28 lavinblancor@gmail.com www.lavins.be

## MANGO BORRACHO

#### RECIPE

Peel the mango and cut it into small pieces. Trim away the remaining flesh from the stone and drop all the flesh into a blender.

Use a measuring cup to precisely measure the Havana Club rum, lime juice, Falernum syrup and mango puree. Pour all these ingredients into a cocktail shaker and fill the shaker with ice. Shake very hard for about 10 seconds. Open the shaker and use a strainer to keep the ice in the shaker. Pour everything into an ice-cold Sempre glass filled with crushed ice.

Use a mint sprig to garnish the drink. Finish with a fancy straw and you're ready to enjoy your delicious Mango Borracho cocktail.

#### **ROLANDO'S TIP**

Rather than peeling the mango and then slicing, there is an easy trick for cutting the flesh without peeling. First, cut through the mango slightly off-center to avoid the pit. Scoop out the flesh with a spoon or score the cut piece lengthwise and crosswise into cubes and scoop them away from the peel. Do the same on the other side of the mango.



The greatest adventures happen after cocktails. So let's get started! These recipes were created by Rolando Lavin, inventor of the unique rolling bar concept. Lavin's rolling bar is a full-service professional cocktail bar on wheels, suitable for every occasion. The Merry Raspberry tweaks a classic with —you guessed it— raspberries. The vitamin-packed fruit infuses the cocktail with a rich blend of sweetness and tartness.

## INGREDIENTS

Bombay Saphire Dry Gin [5 cl] Falernum syrup [2cl] lime juice [2 cl] raspberries [4cl]

Lavin's Rolling Bar

+32 491 73 19 28 lavinblancor@gmail.com www.lavins.be

## MERRY RASPBERRY

#### RECIPE

Muddle the raspberries. Use a measuring cup to precisely measure the Bombay Saphire Dry Gin, lime juice, Falernum syrup and raspberry puree. Pour all these ingredients into a cocktail shaker and fill the shaker with ice. Shake very hard for about 10 seconds. Open the shaker and use a strainer to keep the ice in the shaker. Pour everything into an ice-cold Sempre glass filled with crushed ice.

Use a mint sprig and two fresh raspberries to garnish the drink. Finish with a fancy straw and you're ready to enjoy your delicious Merry Raspberry cocktail.

#### **ROLANDO'S TIP**

If you don't like the raspberry seeds in this cocktail, you can strain the berries. It's more work, but you won't be picking the seeds out of your teeth for days!





The greatest adventures happen after cocktails. So let's get started! These recipes were created by Rolando Lavin, inventor of the unique rolling bar concept. Lavin's rolling bar is a full-service professional cocktail bar on wheels, suitable for every occasion. One of our favorite cocktails is the Pear Fusion, cause when life gives you pears, make cocktails!

## INGREDIENTS

Grey Goose vodka [5 cl] cinnamon syrup [2 cl] lime juice [2 cl] pear juice [10 cl] a dash of salt

Lavin's Rolling Bar

+32 491 73 19 28 lavinblancor@gmail.com www.lavins.be

## **PEAR FUSION**

#### RECIPE

Use a measuring cup to precisely measure the Grey Goose vodka, cinnamon syrup, lime juice and pear juice. Pour all these ingredients into a cocktail shaker and fill the shaker with ice. Shake very hard for about 10 seconds. Open the shaker and use a strainer to keep the ice in the shaker. Pour everything into an ice-cold Sempre glass filled with ice cubes.

Use a mint sprig and a cinnamon stick to garnish the drink. Finish with a fancy straw and you're ready to enjoy your delicious Pear Fusion cocktail.

#### **ROLANDO'S TIP**

Create an extra taste explosion by briefly burning the cinnamon stick of the garnish. The burnt cinnamon scent that is released provides a unique flavor experience in combination with the fresh cocktail.



The greatest adventures happen after cocktails. So let's get started! These recipes were created by Rolando Lavin, inventor of the unique rolling bar concept. Lavin's rolling bar is a full-service professional cocktail bar on wheels, suitable for every occasion. The Old Fashioned goes island-hopping through the Caribbean with this cocktail recipe. Traditionally, an Old Fashioned cocktail is made with 2 ounces of bourbon, sugar, and bitters. This recipe takes this same recipe format and uses rum instead—effectively making it a Rum Old Fashioned. It's an excellent drink to help you day-dream of your ideal tropical paradise.

#### INGREDIENTS

pineapple [2] Bacardi rum [5 cl] caster sugar [200 gr] lime zest and juice [2] cocoa bitters [2 dashes]

Lavin's Rolling Bar

+32 491 73 19 28 lavinblancor@gmail.com www.lavins.be

## **PINEAPLLE FUNK**

#### RECIPE

Peel the pineapple and roughchop its flesh, including the core. Put it in a pan with 150ml water and add the lime juice and lime zest. Boil the mixture, then reduce the heat to low and allow the mixture to stew for about 10 minutes. Remove from the heat and strain the mixture through a jelly bag or muslin-lined sieve until it stops dripping.

Measure the strained juice and use 30 g of sugar for every 100 ml of juice. Add the sugar to the juice and cook over low heat until the sugar dissolves. Then turn up the heat and bring the mixture to a boil. Let it boil gently for 2 to 3 minutes. After cooling, pour the mixture into a bottle and store in the refrigerator for a week.

Use a measuring cup to pour the Bacardi rum into a mixing glass. Add 3 cl of the homemade pineapple cordial and top with 2 dashes of cocoa bitters. Mix everything with a bar spoon for 60 seconds. Pour the ice-cold cocktail into a pre-chilled Sempre glass with a large clear ice cube. Finish the cocktail with a halfdried pineapple.

## **ROLANDO'S TIP**

The homemade pineapple cordial can also be used in many other cocktail recipes. Do you prefer a non-alcoholic drink? Then dilute the flavor with sparkling water or, for a sweeter drink, lemonade. For the non-alcoholic drinks, use the ratio one part syrup to 4 parts water or soda water.



According to Greek mythology, Alpheus is the god of the Peloponnesian river of the same name. On the banks of this river the Olympic games were organized. So it didn't take long to find a suitable name for this restaurant in the immediate surroundings of the Berchem Stadium. Alpheus is a high level restaurant with unique delicious dishes and drinks that make your mouth water. One of these drinks is the Strawberry -Elderflower Daiguiri. The Strawberry Daiguiri is the most popular variation on the Classic Rum Daiguiri and an excellent cocktail for hot summer days. The addition of elderflower syrup creates a sweet, refreshing and irresistible cocktail.

#### INGREDIENTS

Bacardi white rum [5 cl] elderflower syrup [2cl] lime juice [3 cl] straberries [6]

#### Alpheus

+32 3 23 076 20 info@alpheusbistro.be www.alpheusbistro.be Jan Moorkensstraat 80, 2600 Berchem

## **ELDERFLOWER DAIQUIRI**

#### RECIPE

Muddle the sliced strawberries in a mixing glas or cocktail shaker until crushed and most of the juice has been released. Use a measuring cup to precisely measure the Bacardi white rum, elderflower syrup and lime juice. Pour all these ingredients into a cocktail shaker and fill the shaker with ice. Shake very hard for about 10 seconds. Strain into a chilled cocktail or margarita glass.

Garnish with a mint sprig, a fresh srawberry, lime zest and some fresh elderflowers. Now all you need is a beach and you' re ready to enjoy your homemade Strawberry-Elderflower Daiquiri.

#### **STIJN'S TIP**

There are many variations on the strawberry daiquiri, so your personal twist is always welcome. Mix it up by changing the style of the rum, adding more fruit or garnishing with fresh mint or another edible herb or flower.



According to Greek mythology, Alpheus is the god of the Peloponnesian river of the same name. On the banks of this river the Olympic games were organized. So it didn't take long to find a suitable name for this restaurant in the immediate surroundings of the Berchem Stadium. Alpheus is a high level restaurant with unique delicious dishes and drinks that make your mouth water. As smooth and inviting as black velvet, the Espresso Martini is coffee elegance personified. The strongly roasted and intense notes of espresso blend together with the flavours of vodka and coffee liquor to create a espresso twist on a cocktail favourite.

#### INGREDIENTS

Grey Goose vodka [3 cl] Kahlua or Amarula [2 cl] cold espresso [3 cl] sugar syrup [1 cl]

Alpheus

+32 3 23 076 20 info@alpheusbistro.be www.alpheusbistro.be Jan Moorkensstraat 80, 2600 Berchem

## **ESPRESSO MARTINI**

#### RECIPE

Start by making the sugar syrup. Put the caster sugar in a small pan or an electric water boiler and add water until the sugar is covered by 1 inch of water. Stir, and bring to the boil.

Turn off the heat and allow the mixture to cool. Once the sugar syrup is cold, use a measuring cup to precisely measure the Grey Goose vodka, the Kahlua or Amarula coffee liqueur; the sugar syrup and the espresso. Pour all these ingredients into a cocktail shaker and fill the shaker with ice. Shake until the outside of the cocktail shaker feels icy cold. Strain into an ice-cold Sempre glass.

#### STIJN'S TIP

The coffee gets cold by shaking the mixture with ice in the cocktail shaker. Want to make sure the coffee is sufficiently cooled? Then let the coffee get cold before adding it to the cocktail shaker.



# LET'S GET TOGETHER CALL, MAIL OR STOP BY ANYTIME! Looking to place an order, interested in discussing a new

Talk soon!

chat via our various sites! +32 14 28 36 36 hello@sempre.life www.sempre.life

project or just in the mood to talk design and lifestyle? Our doors are always open for you at our office, here in Belgium!

Our dedicated team will be happy to meet you for a casual chat over a drink and a bite to eat.

